# NOTICE OF ALDERMANIC MEETING OF THE CITY OF NEW HAVEN

GREETINGS


You are hereby required to meet in the Aldermanic Chambers of the City of New Haven on the date and time below.

MONDAY 15<sup>th</sup> DAY MARCH 2021

At 7:00 PM

Given under my hand this 12<sup>th</sup> Day of March 2021

(Hon Justin Elicker)



The Seal of The City of New Haven

#### BOARD OF ALDERS REGULAR MEETING March 15, 2021 AGENDA

Attendance Divine Guidance Approval of The Journal of the March 1, 2021 Board of Alders Meeting

#### **UNANIMOUS CONSENT**

- 1. From Tax Collector, order De Tax Refunds (March 15, 2021)
- 2. Order concerning real property taxes of Tara Bland on motor vehicle tax account numbers 873353 AND 889648.
- 3. Orders concerning real property taxes of Tracey R. Cox on motor vehicle tax account numbers 615470, 640686, and 657120.
- 4. Order concerning real property taxes of Wesley Eder on motor vehicle tax account number 858712.
- 5. Order concerning real property taxes of Brandin Hill on motor vehicle tax account numbers 73422, 736278 and 955757.
- 6. Order concerning real property taxes of Keysha Lowden on her motor vehicle tax account numbers 934238 and 80420.
- 7. Order concerning real property taxes of William Moore on motor vehicle tax accounts 959078 and 90229.
- **8.** Order concerning real property taxes of Jose Muniz on motor vehicle tax account numbers 683232, 683233, 683234, 683235 700780, 700781, 700782, AND 717628.
- 9. Order concerning real property taxes of Luis Rivera on motor vehicle tax account numbers 588022, 626216, 626217, 649462, 649463 AND 667455.
- **10.** Order concerning real property taxes of Kenneth Smith on motor vehicle tax account numbers 704873 AND 817929.
- 11. Order concerning real property taxes of Ricardo Turner, Jr. on motor vehicle tax account numbers 873353 and 889648.
- 12. Order concerning real property taxes of Nathaniel Worthy on motor vehicle tax account numbers 772073, 772074, 96257, 96908, and 108343.

#### **COMMUNICATIONS**

13. From the Mayor submitting the required Updated Budgetary and Financial Reports for the month of January 2021 in compliance with Article VIII Section 5 of the Charter monthly budgetary and finance report for the month ending January 31, 2021.

#### BOARD OF ALDERS REGULAR MEETING March 15, 2021 AGENDA

- **14.** From the Mayor submitting a request to approve the reappointment of Ernest Pagan to the City Plan Commission.
- 15. From the Chief of Police submitting a Resolution of the Board of Alders of the City of New Haven Authorizing The Department of Police Service to accept a donation of up to \$35,000.00 from Demand Zero to purchase resources for the investigative services unit, including buy/informant money, external hard drives for file storage, and evidence security bags; and to purchase food and veterinary services for patrol/narcotics K9s.
- 16. From the Director of Emergency Management submitting a Resolution of the Board of Alders of the City of New Haven authorizing the Mayor of the City of New Haven to submit an application to Federal Emergency Management Agency/Fire Prevention And Safety for \$95238.10 with a 10% match of \$4,761.90 to replace a 22-year-old fire education trailer with a new one; and to accept such funds if offered and to execute all documents and contracts as necessary.
- 17. From the New Haven Solid Waste and Recycling Authority submitting a request to approve the appointment of Victor Fasano to the Board of the New Haven Solid Waste and Recycling Authority.
- 18. From the New Haven Solid Waste and Recycling Authority submitting a request to approve the appointment of William Augustine the Board of the New Haven Solid Waste and Recycling Authority.
- 19. From the President of Local 884 submitting a request for the Public Safety Committee of the New Haven Board of Alders to hold a hearing on the working conditions of school security officers and the staff in the Public Safety Access Point (PSAP/911) department.
- **20.** From James Bhandary Alexander, submitting on behalf of the New Haven Medicare for All Coalition, a Resolution of the New Haven Board of Alders endorsing the Medicare for All Act of 2021.

#### FIRST READINGS

#### 21. Finance. Favorable.

From the Director of the Office of Building Inspection and Enforcement submitting an Ordinance Amendment to Appropriating Ordinance #1 authorizing budget transfer #721-21-1 transferring funds from the Office of Building, Inspection and Enforcement salary account in the amount of \$25,000 to the overtime account.

#### **SECOND READINGS**

22. Aldermanic Affairs. Favorable.

#### BOARD OF ALDERS REGULAR MEETING March 15, 2021 AGENDA

- **a.** Order of the New Haven Board of Alders approving the reappointment of Evelise Ribeiro to the Board of Police Commissioners.
- **b.** Order of the new Haven Board of Alders approving the appointment of David Ferretti to the Financial Review and Audit Commission.
- **c.** Order of the New Haven Board of Alders approving the appointment of Thomas Costa to the Cable Tv Advisory Council.
- **d.** Order of the New Haven Board of Alders approving the appointment of Joseph Wraithwall to the port authority board of commissioners.
- **e.** Order of the New Haven Board of Alders approving the appointment of Johanyx Rodriguez to the peace commission.
- **f.** Order of the New Haven Board of Alders approving the appointment of Sebastian Ward to the commission on Youth.

#### 23. Aldermanic Affairs. Leave to Withdraw.

- **a.** Order granting leave to withdraw to the communication to approve "the reappointment of Angelina Wilson to the Commission on Youth."
- **b.** Order granting leave to withdraw to the communication to approve "the reappointment of Robin Wilson to the Commission on Youth."

#### 24. Health and Human Services. Favorable.

- **a.** From Alder Sabin et. al. submitting a Resolution endorsing and supporting the federally proposed Equality Act (H.R. 5, 119th Congress).
- b. From the Health Director, a resolution authorizing the city to apply for and accept a subcontract grant award from Family Centered Services of Connecticut from July 1, 2021 to June 30, 2024 for \$355,016 annually to provide Parents As Teachers Home Visitation Services.

#### 25. Tax Abatement. Favorable.

- a. Order of the Board of Alders of the city of New Haven approving the execution of a tax abatement agreement between the City of New Haven and Antillean Estates LLC for property located at 206 Day Street to be used as affordable housing.
- **b.** Order of the New Haven Board of Alders approving the request for assistance from Mr. David and Ms. Sherry Bailey on tax account number 0017545.

#### FROM TAX COLLECTOR, ORDER DE TAX REFUNDS (MARCH 15,2021)

ORDERED by the New Haven Board of Aldermen that the tax refund applications specified hereinafter by taxpayer's name, account number, and refund amount be and hereby are approved pursuant to the Connecticut General Statutes and the certification of the Tax Collector. The Tax Collector shall draw orders upon the City Treasurer for each payee specified and, pursuant to Section 2-37 of the City Ordinances, the Controller or his designee shall surrender each payment to the payee named thereon after obtaining satisfaction of any and all debts owed to the City of New Haven by the Payee.

NAME	ACCOUNT	AMOUNT
ALPHA HOLDINGS LLC.	10513	\$3,104.70
COOK DARIN C.	60712	\$306.89
COOK DARIN C.	61095	\$185.03
COOK DARIN C.	61170	\$356.52
MARTIN SHAYLA	83116	\$344.99
NISSAN INFINITI LT	88728	\$616.65
NISSAN INFINITI LT	87586	\$1,160.04
STOVALL LATOYA	963615	\$57.21
TOYOTA LEASE TRUST	103845	\$442.23
WHITE ANTUAN & HERRING EVELYN	630259	\$374.22

TOTAL: \$6,948.48

ACCT# NAME	ADDRESS	ТАХ	APPROVED	REFUND AMOUNT
10513 ALPHA HOLDINGS LLC.	1700 DIXWELL AVE SUITE K HAMDEN, CT 06514	\$ 3,104.70		\$ 3,104.70
60712 COOK DARIN C.	151 WESTWOOD RD. NEW HAVEN, CT 06515	\$ 306.89		\$ 306.89
61095 COOK DARIN C.	151 WESTWOOD RD. NEW HAVEN, CT 06515	\$ 185.03		\$ 185.03
61170 COOK DARIN C.	151 WESTWOOD RD. NEW HAVEN, CT 06515	\$ 356.52		\$ 356.52
83116 MARTIN SHAYLA	55 BROWNELL ST. NEW HAVEN, CT 06511	\$ 344.99		\$ 344.99
88728 NISSAN INFINITI LT	P.O. BOX 650214 DALLAS, TX 75265	\$ 616.65		\$ 616.65
87586 NISSAN INFINITI LT	P.O. BOX 650214 DALLAS, TX 75265	\$ 1,160.04		\$ 1,160.04
963615 STOVALL LATOYA	300 BRITANNIA ST. APT# 28 MERIDEN, CT 06450	\$ 57.21		\$ 57.21
103845 TOYOTA LEASE TRUST	20 COMMERCE WAY SUITE#800 WOBURN, MA 01801	\$ 442.23		\$ 442.23
630259 WHITE ANTUAN & HERRING EVELYN	VELYN 19 HOLBROOK ST. ANSONIA, CT 06401	\$ 374.22		\$ 374.22
		\$ 6,948.48		\$ 6,948.48
	3/15/2021			
PENI	PENDING BOA			

To: Board of Alders

From: Nathaniel Worthy, Jr.

Nathaniel Worthy has submitted a petition to the Board of Alders for assistance concerning old motor vehicle tax account numbers 772073, 772074, 96257, 96908, and 108343.

#### ..title

ORDER CONCERNING REAL PROPERTY TAXES OF NATHANIEL WORTHY ON MOTOR VEHICLE TAX ACCOUNT NUMBERS 772073, 772074, 96257, 96908, AND 108343.

..body

WHEREAS: Mr. Worthy had several old motor vehicle tax accounts, and

WHEREAS: Mr. Worthy is asking for assistance with these tax accounts related to this cars.

NOW THEREFORE BE IT ORDERED by the New Haven Board of Alders that the interest for account numbers 772073, 772074, 96257, 96908, and 108343.be forgiven.

BE IT FURTHER OTHERED THAT Mr. Worthy will pay the taxes on these accounts minus this interest within ninety days or the interest shall be restored.

To: Board of Alders From: Ricardo Turner

Ricardo Turner has submitted a petition to the Board of Alders for assistance concerning old motor vehicle tax account numbers 670522.

..title

# ORDER CONCERNING REAL PROPERTY TAXES OF RICARDO TURNER ON MOTOR VEHICLE TAX ACCOUNT NUMBERS 873353 AND 889648.

..body

WHEREAS: Mr. Turner has an old motor vehicle tax account; and

WHEREAS: Mr. Turner is asking for assistance with this tax account;

NOW THEREFORE BE IT ORDERED by the New Haven Board of Alders that the interest for account number 670522 be forgiven.

BE IT FURTHER OTHERED THAT Mr. Turner will pay the taxes on this accounts minus the interest within ninety days or the interest shall be restored.

To: Board of Alders From: Tracey R. Cox

Tracey R. Cox has submitted a petition to the Board of Alders for assistance concerning old motor vehicle tax account numbers 615470, 640686, AND 657120.

..Title

ORDER CONCERNING REAL PROPERTY TAXES OF TRACEY R. COX ON MOTOR VEHICLE TAX ACCOUNTS 615470, 640686, AND 657120.

..Body

WHEREAS: Ms. Cox vehicle tax accounts; and

WHEREAS: Ms. Cox wants to pay these tax bills; and

WHEREAS: Ms. Cox is asking for assistance with these accounts.

NOW THEREFORE BE IT ORDERED by the New Haven Board of Alders that the interest for account numbers: 615470, 640686, and 657120 be forgiven.

BE IT FURTHER ORDERED that Ms. Tracey R. Cox will pay the outstanding taxes less the interest within ninety days of the passage of this Order or the interest shall be restored on motor vehicle tax accounts: 615470, 640686, and 657120.

To: Board of Alders From: Kenneth Smith

Kenneth Smith has submitted a petition to the Board of Alders for assistance concerning old motor vehicle tax account numbers 704783 and 817929.

..title

ORDER CONCERNING REAL PROPERTY TAXES OF KENNETH SMITH ON MOTOR VEHICLE TAX ACCOUNT NUMBERS 704873 AND 817929.

..body

WHEREAS: Mr. Smith has an old motor vehicle tax accounts; and

WHEREAS: Mr. Smith is asking for assistance with these tax accounts;

NOW THEREFORE BE IT ORDERED by the New Haven Board of Alders that the interest for account numbers 704783 and 817929 be forgiven.

BE IT FURTHER OTHERED THAT Mr. Smith will pay the taxes on this accounts minus the interest within ninety days or the interest shall be restored.

To: Board of Alders From: Loshonda Lockhart

Loshonda Lockhart has submitted a petition to the Board of Alders for assistance concerning old motor vehicle tax account numbers 80321 and 88801.

..title

# ORDER CONCERNING REAL PROPERTY TAXES OF LOSHONDA LOCKHART ON MOTOR VEHICLE TAX ACCOUNT NUMBERS 80321 AND 88801.

..body

WHEREAS: Loshonda Lockhart has old motor vehicle tax accounts; and

WHEREAS: Loshonda Lockhart is asking for assistance with these tax accounts;

NOW THEREFORE BE IT ORDERED by the New Haven Board of Alders that the interest for account numbers 80321 and 88801 be forgiven.

BE IT FURTHER OTHERED THAT Ms. Lockhart will pay the taxes on these accounts, minus the interest, within ninety days or the interest shall be restored.

To: Board of Alders From: Brandin Hill

Brandin Hill has submitted a petition to the Board of Alders for assistance concerning old motor vehicle tax account numbers 73422, 736278 and 955757.

..title

ORDER CONCERNING REAL PROPERTY TAXES OF BRANDIN HILL ON MOTOR VEHICLE TAX ACCOUNT NUMBERS 73422, 736278 AND 955757.

..body

WHEREAS: Branding Hill has old motor vehicle tax accounts; and

WHEREAS: Brandin Hill is asking for assistance with these tax accounts;

NOW THEREFORE BE IT ORDERED by the New Haven Board of Alders that the interest for account numbers 73422, 736278 and 955757 be forgiven.

BE IT FURTHER OTHERED THAT Mr. Hill will pay the taxes on these accounts, minus the interest, within ninety days or the interest shall be restored.

To: Board of Alders

From: Donald Hayden, Tax Abatement Committee Staff

Wesley Eder has submitted a petition to the Board of Alders for assistance concerning old motor vehicle tax account numbers 858712.

..title

ORDER CONCERNING REAL PROPERTY TAXES OF WESLEY EDER ON MOTOR VEHICLE TAX ACCOUNT NUMBER 858712.

..body

WHEREAS: Mr. Eder had a vehicle until 2013, and

WHEREAS: Mr. Eder states that this car was totaled in 2013, and

WHEREAS: Mr. Eder is asking for assistance with these tax account related to this car.

NOW THEREFORE BE IT ORDERED by the New Haven Board of Alders that the interest for account numbers 868712 be forgiven,

BE IT FURTHER OTHERED THAT Mr. Eder will pay the taxes on the car minus this interest within ninety days or the interest shall be restored.

To: Board of Alders From: Tara Bland

Tara Bland has submitted a petition to the Board of Alders for assistance concerning old motor vehicle tax account numbers 873353 and 889648.

..title

# ORDER CONCERNING REAL PROPERTY TAXES OF TARA BLAND ON MOTOR VEHICLE TAX ACCOUNT NUMBERS 873353 AND 889648.

..body

WHEREAS: Ms. Bland had several old motor vehicle tax accounts, and

WHEREAS: Ms. Bland is asking for assistance with these tax accounts related to this cars.

NOW THEREFORE BE IT ORDERED by the New Haven Board of Alders that the interest for account numbers 873353 and 889648 be forgiven.

BE IT FURTHER OTHERED THAT Ms. Bland will pay the taxes on these accounts minus this interest within ninety days or the interest shall be restored.

To: Board of Alders From: William Moore

William Moore has submitted a petition to the Board of Alders for assistance concerning old motor vehicle tax account numbers 959078 AND 90229.

..Title

ORDER CONCERNING REAL PROPERTY TAXES OF WILLIAM MOORE ON MOTOR VEHICLE TAX ACCOUNTS 959078 AND 90229.

..Body

WHEREAS: Mr. Moore has old motor vehicle tax accounts; and

WHEREAS: Mr. Moore wants to pay these tax bills; and

WHEREAS: Mr. Moore is asking for assistance with these accounts.

NOW THEREFORE BE IT ORDERED by the New Haven Board of Alders that the interest for account numbers 959078 and 90229 be forgiven.

BE IT FURTHER ORDERED that Mr. William Moore will pay the outstanding taxes less the interest within ninety days of the passage of this Order or the interest shall be restored on motor vehicle tax accounts 959078 and 90229.

To: Board of Alders From: Luis Rivera

Luis Rivera has submitted a petition to the Board of Alders for assistance concerning old motor vehicle tax account numbers 588022, 626216, 626217, 649462, 649463, and 667455.

..title

ORDER CONCERNING REAL PROPERTY TAXES OF LUIS RIVERA ON MOTOR VEHICLE TAX ACCOUNT NUMBERS 588022, 626216, 626217, 649462, 649463 AND 667455.

..body

WHEREAS: Luis Rivera has old motor vehicle tax accounts; and

WHEREAS: Luis Rivera is asking for assistance with these tax accounts;

NOW THEREFORE BE IT ORDERED by the New Haven Board of Alders that the interest for account numbers 588022, 626216, 626217, 649462, 649463, and 667455 be forgiven.

BE IT FURTHER OTHERED THAT Luis Rivera will pay the taxes on these accounts, minus the interest, within ninety days or the interest shall be restored.

To: Board of Alders From: Jose Muniz

Jose Muniz has submitted a petition to the Board of Alders for assistance concerning old motor vehicle tax account numbers 683232, 683233, 683234, 683235 700780, 700781, 700782, and 717628.

#### ..title

ORDER CONCERNING REAL PROPERTY TAXES OF JOSE MUNIZ ON MOTOR VEHICLE TAX ACCOUNT NUMBERS 683232, 683233, 683324, 683235 700780, 700781, 700782, AND 717628.

..body

WHEREAS: Jose Muniz has old motor vehicle tax accounts; and

WHEREAS: Jose Muniz is asking for assistance with these tax accounts;

NOW THEREFORE BE IT ORDERED by the New Haven Board of Alders that the interest for account numbers 683232, 683233, 683324, 683235 700780, 700781, 700782, and 717628 be forgiven.

BE IT FURTHER OTHERED THAT Jose Muniz will pay the taxes on these accounts, minus the interest, within ninety days or the interest shall be restored.

# CITY OF NEW HAVEN

# Monthly Financial Report Fiscal Year 2020-2021



FOR THE MONTH ENDING
JANUARY 31, 2020
SUBMITTED FEBRUARY 28, 2021

#### City of New Haven Justin M. Elicker, Mayor



#### February 28, 2021

The Honorable Board of Alders City of New Haven 165 Church Street New Haven, CT 06510

#### Dear Honorable Board:

In compliance with Article VIII, Section 5 of the Charter of the City of New Haven, please find attached the required budgetary and financial reports for the month of January 2021.

As required by City Charter, the report shall be filed in the Office of the City Clerk where it shall be available for public inspection. Copies will also be made available to members of the Financial Review and Audit Commission.

Thank you.

Very truly yours,

Justin M. Elicker, Mayor

#### City of New Haven, Monthly Financial Report Disclosure Note

The information set forth herein is for internal use purposes only and is not based on audited financial information. Such information provided herein is not guaranteed as to accuracy or completeness by the City and is not intended to be and is not to be construed as a representation by the City.

Statements in these monthly financial statements that are not historical facts are forward-looking statements based on current expectations of future events and are subject to risks and uncertainty. Actual results could differ materially from those expressed or implied by such statements. The City therefore cautions against placing reliance on the forward-looking statements included in these monthly financial statements. All forward-looking statements included in these monthly financial statements are made only as of the date hereof and the City does not assume any obligation to update any forward-looking statements made by the City as a result of new information, future events or other factors.

The information and expressions of opinion herein are subject to change without notice and neither the delivery of these monthly financial statements shall, under any circumstances, create any implication that there has been no change in the affairs of the City since the date of these monthly financial statements.

## CITY OF NEW HAVEN MONTHLY REPORT FISCAL YEAR 2020-2021

## MONTH ENDING; JANUARY 2021 TABLE OF CONTENTS

<u>SECTION</u>	PAGE NO.
General Fund	
Projected Summary of Revenues and Expenditures	1-3
Covid 19 Spending by Agency	4
General Fund Selected Revenue Summary	5
General Fund Revenue Report	6-10
Revenue Summary Analysis	11
Summary of Tax Collections	12
General Fund Selected Expenditure Projection	13-14
General Fund Expenditure Report	15-16
Education Budget Update	17-18
Police and Fire Summaries	19-30
Weekly Overtime Report by Department	31
Monthly Summary of Overtime by Department	32
City Investment Report	33
Summary of Outstanding Debt	34
Personnel	
Monthly Personnel Report	35
City Personnel Vacancy Report	36-39
City Travel Report	40
Special Funds	
Grants Accepted by City for Month	41
Expenditure and Revenue Explanation	42
Expenditure Projection Report	43-46
Revenue Projection Report	47-49
Capital Projects	
Open Capital Balance Report	50-54
Other Sections	
Summary of Transfer's for Month	55
Self Insurance Funds, Food Service, & OPEB	56-57
Workers Compensation Detail	58
Medical Benefits Detail and Large Claims	59-61

#### CITY OF NEW HAVEN MONTHLY FINANCIAL REPORT FISCAL YEAR 2020-2021 MONTH ENDING; JANUARY 2021

	BOA APPROVED	FORCASTED	+/-
EXPENDITURES	\$567,990,073	\$572,803,711	(\$4,813,638)
REVENUE	\$567,990,073	\$557,937,846	(\$10,052,227)
BALANCE SUF	RPLUS / (DEFICIT	Γ)	(\$14,865,865)

#### CITY FUND BALANCE (UNAUDITED) AS OF MONTH ENDING; JANUARY 2021

Major Fund	FY 2021 Starting Fund Balance	FY 2019-20 Unaudited Operating Results	FY 2020-21 Un- Audited Year End Fund Balance
General Fund	\$18,157,009	(\$14,865,865)	\$3,291,144
Litigation Fund	\$225,179	\$0	\$225,179
Medical Self Insurance Fund	(\$793,189)	\$1,940,797	\$1,147,608
Workers Compensation Fund	\$212,703	\$0	\$212,703
Grand Total	\$17,801,703	(\$12,925,068)	\$4,876,634

#### CITY OF NEW HAVEN MONTHLY FINANCIAL REPORT FISCAL YEAR 2020-2021 MONTH ENDING; JANUARY 2021

#### **SUMMARY- CHANGES FROM PRIOR REPORT**

**Expenditures Changes** 

Expenditures Changes	December-20	January-21	+/-	Comments on
	Doddingor 20	Surplus /	Savings (Decrease) /	Expenditure/Revenue
	Surplus / (Deficit)	(Deficit)	Increase	Changes
Legislative Services	\$50,000	\$50,000	\$0	- Change
Mayor's Office	\$75,000	\$75,000	\$0	
Chief Administrators Office	\$30,000	\$30,000	\$0	
Corporation Counsel	\$30,000	\$30,000	\$0	
Finance Department	\$0	\$0	\$0	
Information and Technology	\$0	\$0	\$0	
Office of Assessment	\$50,000	\$50,000	\$0	
Library	\$0	\$0	\$0	
Park's and Recreation	\$0	\$0	\$0	
City Clerk's Office	\$15,000	\$15,000	\$0	
Registrar of Voters	\$0	\$0	\$0	
Public Safety/911	\$143,892	\$223,892	\$80,000	
Police Department	(\$1,911,469)	(\$2,311,519)	(\$400,050)	
Fire Department	(\$1,999,337)	(\$2,199,337)	(\$200,000)	
Health Department	(\$10,000)	\$250,000	\$260,000	
Fair Rent	\$0	\$0	\$0	
Elderly Services	\$20,000	\$50,000	\$30,000	
Youth Services	\$0	\$0	\$0	
Services with Disabilities	\$0	\$0	\$0	
Community Services	\$30,000	\$50,000	\$20,000	
Vacancy Savings	(\$3,146,196)	(\$3,146,196)	\$0	
Various Organizations	\$0	\$0	\$0	
Non-Public Transportation	\$0	\$0	\$0	
FEMA Match	\$0	\$0	\$0	
Contract Reserve	\$700,000	\$700,000	\$0	
Public Works	\$0	\$0	\$0	
Engineering	\$45,000	\$45,000	\$0	
Debt Service	\$0	\$0	\$0	
Master Lease	\$0	\$0	\$0	
Rainy Day Replenishment	\$0	\$0	\$0	
Development Operating Subsidies	\$0	\$0	\$0	
City Plan	\$0	\$0	\$0	
Transportation Traffic and Parking	\$100,272	\$100,272	\$0	
Commission on Equal Opportunity	\$3,000	\$3,000	\$0	
Office of Bld, Inspect& Enforc	\$0	\$50,000	\$50,000	
Economic Development	\$10,915	\$10,915	\$0	
Livable Cities Initiatives	\$15,000	\$15,000	\$0	
Pension(s)	\$100,000	\$100,000	\$0	
Self-Insurance	(\$500,000)	\$0	\$500,000	
Employee Benefits	\$1,990,000	\$2,006,642	\$16,642	Adjustment in medical contribution
Education	\$744,662	\$744,662	\$0	
REVENUE TOTAL	(\$3,414,261)	(\$3,057,669)	\$356,592	

#### CITY OF NEW HAVEN MONTHLY FINANCIAL REPORT FISCAL YEAR 2020-2021 MONTH ENDING; JANUARY 2021

	December-20	January-21	+/-	Comments on
	Surplus / (Deficit)	Surplus / (Deficit)	Savings (Decrease) / Increase	Expenditure/Revenue Changes
City Sources				
PROPERTY TAXES	\$72,388	\$142,361	\$69,973	
BUILDING PERMITS	\$0	\$0	\$0	
PARKING METERS	(\$3,650,000)	(\$3,650,000)	\$0	Revenue adjustment per projection
PARKING TAGS	(\$2,500,000)	(\$2,500,000)	\$0	Revenue adjustment per projection
OTHER LIC., PERMITS & FEES	(\$1,050,500)	(\$1,100,500)	(\$50,000)	Revenue adjustment per projection
INVESTMENT INCOME	\$0	(\$200,000)	(\$200,000)	
RENTS & FINES	(\$3,300,000)	(\$3,300,000)	\$0	Revenue adjustment per projection
PAYMENTS IN LIEU OF TAXES	(\$1,000,000)	(\$1,000,000)	\$0	Revenue adjustment per projection
OTHER TAXES AND ASSESSMENTS	\$376,912	\$476,912	\$100,000	
MISCELLANEOUS & OTHER REVENUE	(\$500,000)	(\$500,000)	\$0	
CITY SOURCES SUB-TOTAL	(\$11,551,200)	(\$11,631,227)	(\$80,027)	
State Sources				
STATE GRANTS FOR EDUCATION	\$0	\$0	\$0	
STATE GRANTS & PILOTS	(\$650,000)	(\$921,000)	(\$271,000)	
STATE SOURCES SUB - TOTAL	(\$650,000)	(\$921,000)	(\$271,000)	
REVENUE TOTAL	(\$12,201,200)	(\$12,552,227)	(\$351,027)	

#### COVID 19 - City Spending By Agency Year to Date as of 01/28/21

Covid 19 - City Spending is accounted for as a special revenue fund. The below expenditures are not accounted for in the general fund. FEMA is expected to reimburse the City 75% of eligible cost, with the City matching 25%. In FY 2019-20, The City moved \$1.2M as the local match for FEMA related matters. The City will determine if any additional funds needed for FY 2020-21. Those funds will come from the City general fund (expenditure reserve or storm) account.

City Agency	March to June Overtime	July to Current Overtime	Total	Account Notes
137 - Finance	\$644	\$0	\$644	
160 - Parks, Recreation & Trees	\$13,560	\$0	\$13,560	
200 - Public Safety Comm.	\$6,475	\$0	\$6,475	
200 - 1 ublic safety comm. 201 - Police Department	\$455,584	\$396,456	\$852,040	
•				
202 - Fire Department	\$189,799	\$42,487	\$232,286	
301 - Health Department	\$22,437	\$12,438	\$34,875	
308 - CSA	\$0	\$0	\$0	
501 - Public Works	\$17,866	\$0	\$17,866	
502 - Engineering	\$0	\$0	\$0	
504 - Parks and Public Works	\$0	\$44,670	\$44,670	
900 - Education	\$14,139	\$28,166	\$42,305	
903 - Food Services (BOE)	\$8,596	\$13,334	\$21,930	
Total	\$729,099	\$537,551	\$1,266,651	
	March to June	July to Current		
City Agency	Non-Personnel	Non-Personnel	Total	Account Notes
111 - Legislative Services	\$1,633	\$719	\$2,353	
131 - Mayor's Office	\$0	\$10,600	\$10,600	
132 - CAO	\$55,003	\$6,053	\$61,056	
133 - Corporation Counsel	\$113	\$0	\$113	
137 - Finance	\$385,651	\$32,918	\$418,570	
139 - Asessors Office	\$0	\$0	\$0	
152 - Library	\$5,739	\$7,500	\$13,239	
160 - Parks, Recreation & Trees	\$86,051	\$0 *0	\$86,051	
161 - City/Town Clerk	\$0	\$0	\$0 \$17,000	
162 - Registrars of Voters	\$17,206	\$0	\$17,206	
200 - Public Safety Comm.	\$993	\$0	\$993	
201 - Police Department	\$31,411	\$30,837	\$62,248	
202 - Fire Department	\$177,896	\$26,013	\$203,909	
301 - Health Department	\$148,052	\$24,961	\$173,013	
302 - Fair Rent Commisssion	\$0	\$0	\$0	
303 - Elderly Services	\$1,075	\$59	\$1,133	
304 - Youth Services	\$4,474	\$0	\$4,474	
305 - Disability Services	\$3,400	\$1,650	\$5,050	
308 - CSA	\$524,239	\$374,645	\$898,884	
501 - Public Works	\$9,420	\$0 \$0	\$9,420	
504 Parks and Public Works	\$64,103	\$76,203 \$107,063	\$140,305	
504 - Parks and Public Works	\$0 \$0	\$107,962	¢Ω	
702 - City Plan	\$0 \$0.700	\$0 \$0	\$0 \$0.700	
704 - Transportation, Traffic & Parking	\$2,792	<b>\$</b> 0	\$2,792	
705 - Commission on Equal Opportunities	\$0	\$0	\$0	
721 - Building Inspection & Enforcement	\$429	\$0	\$429	
724 - Economic Development	\$0	\$0	\$0	
747 - LCI	\$1,203	\$3,242	\$4,446	
900 - Education	\$774,526	\$417,069	\$1,191,595	
903 - Food Services (BOE)	\$121,803	\$74,185	\$195,988	
Total	\$2,417,212	\$1,194,617	\$3,503,867	
City	Grand	FEMA	Local (City)	
Category	Total	Share (75%)	Share (25%)	
Labor	\$1,266,651	\$949,988.00	\$316,662.67	
	\$3,503,867	\$2,627,900.34	\$875,966.78	
Materials, Supplies, and Contracts	φο,σσσ,σστ	Ψ2,027,000.01	************	

<sup>\*</sup>Actual expenditures figures are subject to change based on FEMA eligibility/guidelines or other City changes
\*\*FEMA and City Cost share may change based on FEMA eligibility/guidelines or other City changes

#### **GENERAL FUND SELECTED REVENUE SUMMARY**

#### FISCAL YEAR 2020-2021 MONTH ENDING; JANUARY 2021

A comparison of selected revenue sources, compared to the same period in the prior fiscal year are cited below.

#### Intergovernmental (State) Revenue Sources (Selected) as of January

	FY 15-16	FY 16-17	FY 17-18	FY 18-19	FY 19-20	FY 20-21	+/-	%
Education Cost Sharing	\$71,254,762	\$71,254,762	\$71,192,262	\$71,390,924	\$71,254,762	\$71,254,762	\$0	0%
PILOT-College & Hospital	\$41,698,019	\$40,483,204	\$36,335,839	\$36,375,142	\$36,356,794	\$36,356,794	\$0	0%
PILOT-State Property	\$6,993,359	\$6,013,572	\$5,146,251	\$5,146,251	\$5,146,251	\$5,146,251	\$0	0%
PILOT-Rev Sharing IEU	\$0	\$14,584,940	\$14,584,940	\$15,246,372	\$15,246,372	\$15,246,372	\$0	0%
Pequot Funds	\$2,074,772	\$1,931,474	\$1,917,784	\$1,834,451	\$1,834,451	\$1,834,451	\$0	0%

	FY 15-16	FY 16-17	FY 17-18	FY 18-19	FY 19-20	FY 20-21	+/-	%
Real Estate Con. Tax	\$1,073,553	\$1,202,767	\$1,738,547	\$960,178	\$1,533,491	\$1,639,531	\$106,040	7%
City Clerk Fee's	\$195,602	\$228,788	\$221,617	\$203,160	\$233,707	\$183,979	(\$49,728)	-21%
<b>Building Permits</b>	\$5,948,714	\$3,776,208	\$4,993,044	\$3,293,758	\$8,971,189	\$13,013,394	\$4,042,205	45%
Parking Tags	\$2,929,236	\$2,637,942	\$2,770,773	\$2,547,371	\$2,613,967	\$613,763	(\$2,000,205)	-77%
Parking Meters*	\$3,522,352	\$3,659,356	\$3,583,108	\$3,246,013	\$3,929,404	\$1,806,650	(\$2,122,753)	-54%

#### \* PARKING METER DETAIL

	FY 15-16	FY 16-17	FY 17-18	FY 18-19	FY 19-20	FY 20-21	+/-	%
	<b>#4.050</b>	40.000	<b>#</b> 0.000	<b>#0.047</b>	<b>004 550</b>	(0.1.1.0.1.0.)	(0.40,007)	4.400/
Other	\$1,250	\$6,000	\$6,000	\$3,317	\$34,550	(\$14,816)	(\$49,367)	-143%
Meter Bags	\$409,797	\$532,019	\$400,661	\$357,684	\$323,539	\$286,426	(\$37,113)	-11%
Meter Coin Revenue	\$1,334,424	\$1,207,792	\$1,086,970	\$960,032	\$865,490	\$329,849	(\$535,641)	-62%
Meter Credit Card Revenue	\$1,160,608	\$1,322,299	\$1,316,590	\$1,222,510	\$1,094,694	\$507,641	(\$587,054)	-54%
Pay by Cell	\$563,426	\$550,357	\$737,989	\$672,475	\$1,596,650	\$679,860	(\$916,790)	-57%
Voucher Revenue _	\$52,847	\$40,890	\$34,899	\$29,996	\$14,480	\$17,691	\$3,212	100%
	\$3,522,352	\$3,659,356	\$3,583,108	\$3,246,013	\$3,929,404	\$1,806,650	(\$2,122,753)	-54%

В С

D C - A

Account Description	FY 2020-21 Approved Budget	FY 2020-21 Recognized as 9/31/2020	FY 2020-21 Forecasted Thru 6/30/2021	+/- Variance Positive (Negative)	Comments
ection I. General Property	<u>Taxes</u>				
Current Taxes					
Real Estate	\$235,512,431	\$203,990,281	\$236,012,431	\$500,000	
Personal Property	\$27,880,227	\$18,348,779	\$27,880,227	\$0	
Motor Vehicle	\$16,194,422	\$12,872,129	\$16,194,422	\$0	
Supplemental Motor Vehicle	\$2,030,027	\$1,389,282	\$2,300,000	\$269,973	
Current Interest	\$1,000,000	\$317,164	\$1,000,000	\$0	
Tax Collection Initiatives:	\$1,177,612	\$0	\$0	(\$1,177,612)	
Sub-Total	\$283,794,719	\$236,917,635	\$283,387,080	(\$407,639)	
Delinquent City Taxes					
Real Estate & Personal Property	\$1,650,000	\$1,707,158	\$2,200,000	\$550,000	
Interest & Penalties	\$700,000	\$404,865	\$700,000	\$0	
Sub-Total	\$2,350,000	\$2,112,023	\$2,900,000	\$550,000	
Sec I. Property Taxes Total	\$286,144,719	\$239,029,658	\$286,287,080	\$142,361	

В С

D C - A

	FY 2020-21 Approved	FY 2020-21 Recognized as	FY 2020-21 Forecasted Thru	+/- Variance Positive	
Account Description	Budget	9/31/2020	6/30/2021	(Negative)	Comments
Saction II State Crants					
Section II. State Grants					
State Grants for Education	<b>*</b> 4 4 0 5 0 0 5 0 5	474 054 700	<b>*</b> 4 4 0 5 0 0 5 0 5	••	
Education Cost Sharing	\$142,509,525	\$71,254,762	\$142,509,525	\$0	
Special Education Reimbursement	\$0	\$0	\$0	\$0	
State Aid for Constr. & Reconst	\$3,732,020	\$3,732,020	\$3,732,020	\$0	
Health Svc-Non-Public Schools	\$35,000	\$49,036	\$35,000	\$0	
School Transportation	\$0	\$0	\$0	\$0	
Education, Legally Blind	\$0	\$0	\$0	\$0	
Sub-Total	\$146,276,545	\$75,035,818	\$146,276,545	\$0	
City PILOT and State Grants					
PILOT: State Property	\$5,146,251	\$5,146,251	\$5,146,251	\$0	
PILOT: Colleges & Hospitals	\$37,045,385	\$36,356,794	\$36,395,385	(\$650,000)	
Distressed Cities Exemption	\$0	\$0	\$0	\$0	
Tax Relief for the Elderly-Freeze	\$0	\$0	\$0	\$0	
Homeowners Tax Relief-Elderly Cir	\$0	\$0	\$0	\$0	
Tax Abatement	\$0	\$0	\$0	\$0	
ReimbLow Income Veterans	\$50,000	\$38,646	\$50,000	\$0	
Reimb Disabled	\$10,000	\$9,295	\$10,000	\$0	
Pequot Funds	\$5,503,352	\$1,834,451	\$5,503,352	\$0	
Telecommunications Property Tax	\$625,000	\$0	\$504,000	(\$121,000)	
Town Aid: Roads	\$1,245,504	\$1,254,027	\$1,245,504	\$0	
Agriculture Rents and Taxes	\$0	\$0	\$0	\$0	
Municipal Revenue Sharing/PILOT	\$15,246,372	\$15,246,372	\$15,246,372	\$0	
Motor Vehicle Tax Reduction PILO	\$0	\$0	\$0	\$0	
Grants for Municipal Projects	\$0	\$0	\$0	\$0	
Municipal stabilization grant	\$1,675,450	\$1,675,450	\$1,675,450	\$0	
Grants for Municipal Projects	\$1,805,520	\$0	\$1,805,520	\$0	
Municipal Gaming Revenue	\$0	\$0	\$0	\$0	
Off Track Betting	\$450,000	\$155,887	\$300,000	(\$150,000)	
Sub-Total	\$68,802,834	\$61,717,173	\$67,881,834	(\$921,000)	
Section II State Grants Total	\$215,079,379	\$136,752,991	\$214,158,379	(\$921,000)	

Δ R C

	υ	
C		Δ

Account Description	FY 2020-21 Approved Budget	FY 2020-21 Recognized as 9/31/2020	FY 2020-21 Forecasted Thru 6/30/2021	+/- Variance Positive (Negative)	Comments
				( 2022 2)	
ction III. License, Permits,	& Fees				
Other Agencies	\$35,000	\$16,660	\$35,000	\$0	
Maps/Bid Documents	\$2,000	\$166	\$2,000	\$0	
Office of Technology	\$2,000	\$250	\$2,000	\$0	
Parks Lighthouse (Admission & Co	\$70,000	\$43,304	\$70,000	\$0	
Park DeptCarousel & Bldng	\$1,000	\$0	\$1,000	\$0	
Park DeptOther Fees	\$70,000	\$20,906	\$70,000	\$0	
Town Clerk/City Clerk	\$350,000	\$183,979	\$350,000	\$0	
Police Service	\$100,000	\$68,556	\$100,000	\$0	
Police - Animal Shelter	\$5,000	\$2,595	\$5,000	\$0	
Police-General Fingerprinting	\$50,000	\$0	\$50,000	\$0	
Police - Towing	\$0	\$0	\$0	\$0	
Fire Service	\$80,000	\$15,045	\$80,000	\$0	
Fire Service Emergency Response	\$100,000	\$92,171	\$125,000	\$25,000	
Fire Services-Vacant Building	\$200,000	\$0	\$0	(\$200,000)	
Fire Prevention Services	\$125,000	\$0	\$0	(\$125,000)	
Non Life Fire Hazard Reg. Fees	\$125,000	\$0	\$0	(\$125,000)	
Health Services	\$345,500	\$68,621	\$150,000	(\$195,500)	
School Based Health Clinic Permit	\$0	\$0	\$0	\$0	
Registrar of Vital Stats.	\$630,000	\$228,443	\$500,000	(\$130,000)	
P.WPublic Space Lic./Permits	\$145,000	\$86,581	\$145,000	\$0	
Public Works Evictions	\$3,500	\$0	\$3,500	\$0	
Public Works Bulk Trash	\$11,000	\$5,583	\$11,000	\$0	
Residential Parking	\$100,000	\$0	\$50,000	(\$50,000)	
Traffic & Parking/Meter Receipts	\$7,150,000	\$1,806,650	\$3,500,000	(\$3,650,000)	
TT&P Permits	\$300,000	\$0	\$0	(\$300,000)	
Building Inspections	\$19,450,000	\$13,013,394	\$19,450,000	\$0	
Permit and License Center OBIE	\$65,000	\$27,485	\$65,000	\$0	
High School Athletics	\$35,000	\$0	\$35,000	\$0 \$0	
LCI Ticket Collections	\$50,000	\$28,278	\$50,000	\$0	
Engineer's Cost Recovery	\$7,500	\$1,655	\$7,500	\$0	
Sec. III Lic., Permits, Fees Total	\$29,607,500	\$15,710,322	\$24,857,000	(\$4,750,500)	

### Section IV. Interest Income

Section IV. Interest Income Total	\$700,000	\$73,209	\$500,000	(\$200,000)
ection V. Rents and Fines				
Received from Rents				
Parks Employee Rents	\$10,800	\$5,863	\$10,800	\$0
Misc. Comm Dev Rent	\$15,000	\$7,530	\$15,000	\$0
Coliseum Lots	\$240,000	\$120,000	\$240,000	\$0
Parking Space Rental	\$3,000	\$1,375	\$3,000	\$0
Sub-Total	\$268,800	\$134,768	\$268,800	\$0
Received from Fines				
Superior Court	\$50,000	\$15,971	\$50,000	\$0
Parking Tags	\$5,000,000	\$613,763	\$2,500,000	(\$2,500,000)
Parking Tags-Street Sweeping	\$300,000	\$0	\$0	(\$300,000)
Delinquent Tag Collections	\$500,000	\$0	\$0	(\$500,000)
Police False Alarm	\$100,000	\$31,084	\$100,000	\$0
P.W. Public Space Violations	\$8,000	\$200	\$8,000	\$0
Sub-Total	\$5,958,000	\$661,017	\$2,658,000	(\$3,300,000)
Out of M. Burton of Fire Total	<b>***</b>	A705 704	40.000.000	(\$0.000.000)
Section V. Rents and Fine Total	\$6,226,800	\$795,784	\$2,926,800	(\$3,300,00

A B C

D C-A

Account Description	FY 2020-21 Approved Budget	FY 2020-21 Recognized as 9/31/2020	FY 2020-21 Forecasted Thru 6/30/2021	+/- Variance Positive (Negative)	Comments
		0.02020	0.00.202.	(itoguaro)	
ection VI. Other Revenues					
Payment in Lieu of Taxes (PILOT)					
So Central Regional Water Auth.	\$1,091,275	\$0	\$1,091,275	\$0	
Parking Authority PILOTS	\$45,000	\$0 \$0	\$45,000	\$0 \$0	
Eastview PILOT	. ,	\$0 \$0		\$0 \$0	
	\$29,000	7.7	\$29,000	7.7	
Trinity Housing	\$75,000	\$24,646	\$75,000	\$0	
NHPA: PILOT	\$4,000,000	\$0	\$3,000,000	(\$1,000,000)	
GNHWPCA:PILOT	\$608,400	\$304,200	\$608,400	\$0	
52 Howe Street	\$65,000	\$41,876	\$65,000	\$0	
Ninth Square	\$600,000	\$278,852	\$600,000	\$0	
Farnham Court PILOT	\$30,000	\$32,892	\$30,000	\$0	
Temple Street Arcade	\$0	\$0	\$0	\$0	
Sub-Total	\$6,543,675	\$682,466	\$5,543,675	(\$1,000,000)	
Other Taxes and Assessments					
Other Taxes and Assessments Real Estate Conveyance Tax	\$1,900,000	\$1,639,531	\$2,200,000	\$300,000	
Yale Fire Services	\$3,300,000	\$3,476,912	\$3,476,912	\$176,912	
Air Rights Garage	\$175,000	\$24,000	\$175,000	\$0 \$476.042	
Sub-Total	\$5,375,000	\$5,140,443	\$5,851,912	\$476,912	
Miscellaneous					
Controllers Miscellaneous Revenue	\$750,000	\$608,795	\$750,000	\$0	
Vehicle Registration	\$100,000	\$0	\$0	(\$100,000)	
Personal Property Audit	\$400,000	\$0	\$0	(\$400,000)	
BABS Revenue	\$350,000	\$155,887	\$350,000	\$0	
Personal Motor Vehicle Reimburse	\$13,000	\$3,472	\$13,000	\$0	
Neighborhood Preservation Loan	\$0	\$822	\$0	\$0	
Sub-Total	\$1,613,000	\$768,975	\$1,113,000	(\$500,000)	
				,	
Other Revenues Liquidation of Grove Street Trust	\$0	\$0	\$0	\$0	
•	\$0 \$0		\$0 \$0	\$0 \$0	
Voluntary Payments	* -	\$1,800 \$350,344	* -	* -	
Yale University Voluntary Payment	\$9,700,000	\$759,744	\$9,700,000	\$0 *0	
Yale New Haven Hospital Voluntar	\$2,800,000	\$0 <b>*</b> 0	\$2,800,000	\$0	
Revenue Initiative	\$2,500,000	\$0 \$0	\$2,500,000	<b>\$</b> 0	
Bond Premium	\$0	\$0	\$0	\$0	
Sale of Fixed Assets	\$1,300,000	\$0	\$1,300,000	\$0	
Police Vehicle Extra Duty	\$400,000	\$76,910	\$400,000	\$0	
Sub-Total	\$16,700,000	\$838,454	\$16,700,000	\$0	
Section VI. Other Revenue Total	\$30,231,675	\$7,430,338	\$29,208,587	(\$1,023,088)	
General Fund Revenue Total	\$567,990,073	\$399,792,301	\$557,937,846	(\$10,052,227)	
Transfers From Other Sources	\$0	\$0	\$0	\$0	
Grand Total of FY 2020-21 GF					
Revenue	\$567,990,073	\$399,792,301	\$557,937,846	(\$10,052,227)	

B C

D C - A

	FY 2020-21	FY 2020-21	FY 2020-21	+/- Variance	
	Approved	Recognized as	Forecasted Thru	Positive	
Account Description	Budget	9/31/2020	6/30/2021	(Negative)	Comments

City Clerk Document Preservation 1000-20706 - July 2020 to June 2021

Start of Year	Year to Date	Year to Date	Current
Balance	Revenue	Expenditures	Balance
91,083	11,914	0	102,997

Expenditure Sur	nmary	Revenue S	Summary
Vendor	Amount Paid	Start of Year	91,083
		Deposits;	
		July	1,219
		August	2,049
		September	2,309
		October	1,274
		November	1,613
		December	2,125
		January	1,325
		February	0
		March	0
		April	0
		May	0
		June	0

#### **REVENUE SUMMARY ANALYSIS**

#### FISCAL YEAR 2020-2021 MONTH ENDING; JANUARY 2021

	{A}	{B}	{C}	{D}	{E}	{F}	{G}	{H}
							{F-E}	
	FY 15-16	FY 16-17	FY 17-18	FY 18-19	FY 19-20	FY 20-21	Fy 21 Vs 20	FY 20-21
	Thru 1/31/16	Thru 1/31/17	Thru 1/31/18	Thru 1/31/19	Thru 1/31/20	Thru 1/31/21	YTD +/-	Budget
CITY SOURCES			I.				I.	
PROPERTY TAXES	\$241,452,931	\$233,451,588	\$239,100,753	\$264,709,367	\$248,276,758	\$239,029,658	(\$9,247,100)	\$286,144,719
LICENSES, PERMITS & FEES	\$10,804,493	\$8,581,425	\$9,345,693	\$7,246,400	\$12,976,726	\$15,710,322	\$2,733,596	\$29,607,500
INVESTMENT INCOME	\$47,937	\$132,576	\$271,118	\$1,197,227	\$880,530	\$73,209	(\$807,321)	\$700,000
RENTS & FINES	\$3,125,368	\$2,670,466	\$3,089,232	\$2,776,371	\$2,868,734	\$795,784	(\$2,072,950)	\$6,226,800
PAYMENTS IN LIEU OF TAXES	\$1,232,025	\$773,133	\$1,452,861	\$493,438	\$680,576	\$682,466	\$1,890	\$6,543,675
OTHER TAXES AND ASSESSMENTS	\$3,893,076	\$3,986,002	\$4,570,607	\$3,784,178	\$4,806,191	\$5,140,443	\$334,252	\$5,375,000
MISCELLANEOUS & OTHER REVENUE	\$2,358,372	\$2,489,717	\$1,390,398	\$3,121,205	\$1,840,014	\$1,607,429	(\$232,585)	\$18,313,000
CITY SOURCES SUB-TOTAL	\$262,914,202	\$252,084,907	\$259,220,662	\$283,328,186	\$272,329,529	\$263,039,311	(\$9,290,218)	\$352,910,694
STATE SOURCES								
STATE GRANTS FOR EDUCATION	\$75,845,410	\$40,998,940	\$76,573,541	\$40,573,033	\$71,254,762	\$75,035,818	\$3,781,056	\$146,276,545
STATE GRANTS & PILOTS	\$52,275,434	\$66,607,686	\$59,806,901	\$59,174,601	\$60,526,476	\$61,717,173	\$1,190,697	\$68,802,834
STATE SOURCES SUB-TOTAL	\$128,120,844	\$107,606,626	\$136,380,442	\$99,747,634	\$131,781,238	\$136,752,991	\$4,971,753	\$215,079,379
GRAND TOTAL	\$391,035,046	\$359,691,533	\$395,601,104	\$383,075,820	\$404,110,767	\$399,792,301	(\$4,318,466)	\$567,990,073

#### SUMMARY OF TAX COLLECTIONS FISCAL YEAR 2020-2021

#### MONTH ENDING; JANUARY 2021

SUMMARY OF TAX COLLECTIONS									
	Fiscal Year	FY							
	2015-16	2016-17	2017-18	2018-19	2019-20	2020-21	2020-21	2020-21	
	Collections	Collections	Collections	Collections	Collections	Collections	Budget	%	
Collection Date	1/29/2016	1/27/2017	2/2/2018	2/1/2019	1/31/2020	1/29/2021		Collected	
I. Current Taxes									
Real Estate	\$182,315,779	\$166,438,431	\$200,071,410	\$220,519,686	\$210,600,526	\$203,990,281	\$235,512,431	87%	
Personal Property	\$18,201,399	\$17,485,385	\$24,285,513	\$27,145,676	\$20,230,510	\$18,348,779	\$27,880,227	66%	
Motor Vehicle	\$11,737,279	\$10,349,599	\$10,581,662	\$12,680,589	\$12,757,855	\$12,872,129	\$16,194,422	79%	
Supplemental MV	\$1,411,139	\$1,358,904	\$1,645,645	\$1,978,545	\$1,778,240	\$1,389,282	\$2,030,027	68%	
Current Interest	\$366,000	\$339,801	\$332,305	\$371,079	\$380,141	\$317,164	\$1,000,000	32%	
Tax Initiative	\$0	\$0	\$0	\$0	\$0	\$0	\$1,177,612	0%	
Sub-Total	\$214,031,596	\$195,972,120	\$236,916,535	\$262,695,575	\$245,747,272	\$236,917,635	\$283,794,719	83%	
II. Delinquent Collections									
Delinquent Taxes	\$106,493	\$1,584,635	\$1,761,952	\$1,592,737	\$2,005,172	\$1,707,158	\$1,650,000	103%	
Delinquent Interest	\$397,250	\$404,733	\$543,408	\$421,055	\$524,314	\$404,865	\$700,000	58%	
Sub-Total	\$503,743	\$1,989,368	\$2,305,360	\$2,013,792	\$2,529,486	\$2,112,023	\$2,350,000	90%	
Grand Total Collections	\$214,535,339	\$197,961,488	\$239,221,895	\$264,709,367	\$248,276,758	\$239,029,658	\$286,144,719	84%	

#### GENERAL FUND SELECTED EXPENDITURE PROJECTION

FISCAL YEAR 2020-2021

**MONTH ENDING; JANUARY 2021** 

A comparison of selected department's gross overtime and expenditures compared to the same period in the prior year are cited below.

**Selected Department(s) Gross Overtime** 

	FY 17-18	FY 18-19	FY 19-20	FY 20-21	+/-	%
Fire gross OT	\$2,324,327	\$1,947,168	\$2,958,347	\$3,174,183	\$215,836	7%
Police gross OT	\$4,717,274	\$5,109,609	\$5,376,443	\$5,655,674	\$279,231	5%
Parks gross OT	\$256,887	\$203,543	\$271,990	\$0	(\$271,990)	-100%
PW gross OT	\$588,054	\$468,286	\$546,222	\$0	(\$546,222)	-100%
Parks/Public Works	\$0	\$0	\$0	\$814,260	\$814,260	100%
PS Comm OT	\$552,536	\$468,552	\$551,681	\$138,034	(\$413,647)	-75%
	\$8,439,078	\$8,197,158	\$9,704,683	\$9,782,151	\$1,507,525	18%

#### Selected Department(s) Expense Roll-Up Summary

Finance		Budget	FY 21 Projected	+/-	Comment
	Salary	\$4,215,918	\$4,215,918	\$0	
	Overtime	\$1,500	\$1,500	\$0	
	Other Personnel Cost	\$650	\$650	\$0	
	Utility	\$0	\$0	\$0	
	Non-Personnel	\$7,360,277	\$7,360,277	\$0	
	Total	\$11,578,345	\$11,578,345	\$0	

PS Communicati	PS Communications		FY 21 Projected	+/-	Comment
	Salary	\$3,165,392	\$2,850,000	\$315,392	
	Overtime	\$250,000	\$350,000	(\$100,000)	
	Other Personnel Cost	\$48,500	\$40,000	\$8,500	
	Utility	\$0	\$0	\$0	
	Non-Personnel	\$3,000	\$3,000	\$0	
	Total	\$3,466,892	\$3,243,000	\$223,892	

Police		Budget	FY 21 Projected	+/-	Comment
	Salary	\$32,554,116	\$31,233,478	\$1,320,638	
	Overtime	\$7,054,888	\$10,687,045	(\$3,632,157)	
	Other Personnel Cost	\$350,050	\$350,050	\$0	
	Utility	\$0	\$0	\$0	
	Non-Personnel	\$3,166,860	\$3,166,860	\$0	
	Total	\$43,125,914	\$45,437,433	(\$2,311,519)	

#### GENERAL FUND SELECTED EXPENDITURE PROJECTION

FISCAL YEAR 2020-2021

**MONTH ENDING; JANUARY 2021** 

A comparison of selected department's gross overtime and expenditures compared to the same period in the prior year are cited below.

Selected Department(s) Expense Roll-Up Summary

Fire		Budget	FY 21 Projected	+/-	Comment
	Salary	\$27,631,663	\$26,300,000	\$1,331,663	
	Overtime	\$2,169,000	\$5,700,000	(\$3,531,000)	
	Other Personnel Cost	\$2,643,300	\$2,643,300	\$0	
	Utility	\$0	\$0	\$0	
	Non-Personnel	\$1,165,295	\$1,165,295	\$0	
	Total	\$33,609,258	\$35,808,595	(\$2,199,337)	

#### Health

h		Budget	FY 21 Projected	+/-	Comment
	Salary	\$3,879,755	\$3,529,755	\$350,000	
	Overtime	\$50,000	\$150,000	(\$100,000)	
	Other Personnel Cost	\$14,000	\$14,000	\$0	
	Utility	\$0	\$0	\$0	
	Non-Personnel	\$169,237	\$169,237	\$0	
	Total	\$4.112.992	\$3.862.992	\$250.000	

#### Youth & Recreation

ıt	on	Budget	FY 21 Projected	+/-	Comment
	Salary	\$1,057,689	\$1,037,689	\$20,000	
	Overtime	\$14,000	\$14,000	\$0	
	Other Personnel Cost	\$0	\$0	\$0	
	Utility	\$0	\$0	\$0	
	Non-Personnel	\$1,220,000	\$1,220,000	\$0	
	Total	\$2,291,689	\$2,271,689	\$20,000	

#### Parks & Public Works

W	orks	Budget FY 21 Projected		+/-	Comment	
	Salary	\$9,663,230	\$9,213,230	\$450,000		
	Overtime	\$948,000	\$1,200,000	(\$252,000)		
Ī	Other Personnel Cost	\$84,400	\$84,400	\$0		
	Utility	\$0	\$0	\$0		
	Non-Personnel	\$5,236,100	\$5,136,100	\$100,000		
Ī	Total	\$15,931,730	\$15,633,730	\$298,000		

	Α	В	С	D	E C + D	F E/B	G	Н В - G
	FY 2020-21	FY 2020-21	FY 2020-21	FY 2020-21	FY 2020-21	FY 2020-21	FY 2020-21	+/- Variance
	Approved	Revised	YTD	Committed	Total YTD	% Budget	Forecasted Thru	Positive
City Agency	Budget	Budget	Expenditures	Encumbered	Expenditures	Expended	6/30/2021	(Negative)
Legislative Services	\$989,413	\$989,413	\$409,152	\$15,000	\$424,152	43%	\$939,413	\$50,000
Mayor's Office	\$954,196	\$954,196	\$449,366	\$86,665	\$536,032	56%	\$879,196	\$75,000
Chief Administrators Office	\$1,824,306	\$1,824,306	\$625,020	\$543,398	\$1,168,418	64%	\$1,794,306	\$30,000
Corporation Counsel	\$2,667,409	\$2,667,409	\$1,162,470	\$731,251	\$1,893,721	71%	\$2,637,409	\$30,000
Finance Department	\$11,578,345	\$11,578,345	\$6,407,290	\$2,506,087	\$8,913,378	77%	\$11,578,345	\$0
Information and Technology	\$0	\$0	\$0	\$0	\$0	0%	\$0	\$0
Office of Assessment	\$773,453	\$773,453	\$350,789	\$5,482	\$356,271	46%	\$723,453	\$50,000
Central Utilities	\$7,330,072	\$7,330,072	\$3,008,839	\$4,053,639	\$7,062,477	96%	\$7,330,072	\$0
Library	\$4,023,843	\$4,023,843	\$2,085,284	\$470,629	\$2,555,913	64%	\$4,023,843	\$0
Park's and Recreation	\$0	\$0	(\$1,530)	\$0	(\$1,530)	0%	\$0	\$0
City Clerk's Office	\$519,980	\$519,980	\$200,509	\$106,736	\$307,245	59%	\$504,980	\$15,000
Registrar of Voters	\$1,059,020	\$1,059,020	\$691,639	\$66,012	\$757,650	72%	\$1,059,020	\$0
Public Safety/911	\$3,466,892	\$3,466,892	\$1,602,761	\$90,878	\$1,693,639	49%	\$3,243,000	\$223,892
Police Department	\$43,125,914	\$43,125,914	\$23,732,627	\$1,763,039	\$25,495,666	59%	\$45,437,433	(\$2,311,519)
Fire Department	\$33,609,258	\$33,609,258	\$20,485,697	\$1,171,015	\$21,656,712	64%	\$35,808,595	(\$2,199,337)
Health Department	\$4,112,992	\$4,112,992	\$1,792,714	\$109,544	\$1,902,258	46%	\$3,862,992	\$250,000
Fair Rent	\$127,034	\$127,034	\$73,735	\$750	\$74,485	59%	\$127,034	\$0
Elderly Services	\$771,606	\$771,606	\$245,670	\$89,798	\$335,468	43%	\$721,606	\$50,000
Youth Services	\$0	\$0	\$0	\$0	\$0	0%	\$0	\$0
Services with Disabilities	\$96,804	\$96,804	\$55,332	\$3,769	\$59,101	61%	\$96,804	\$0
Community Services	\$2,583,589	\$2,583,589	\$846,617	\$1,077,439	\$1,924,057	74%	\$2,533,589	\$50,000
Recreation and Youth	\$2,291,689	\$2,291,689	\$1,593,562	\$27,000	\$1,620,562	71%	\$2,271,689	\$20,000
Vacancy Savings	(\$3,146,196)	(\$3,146,196)	\$0	\$0	\$0	0%	\$0	(\$3,146,196)
Various Organizations	\$1,105,295	\$1,105,295	\$449,540	\$365,000	\$814,540	74%	\$1,105,295	\$0
Non-Public Transportation	\$815,000	\$815,000	\$0	\$0	\$0	0%	\$815,000	\$0
FEMA Clean Up	\$0	\$0	\$0	\$0	\$0	0%	\$0	\$0
Contract Reserve	\$3,200,000	\$3,200,000	\$1,696,390	\$0	\$1,696,390	53%	\$2,500,000	\$700,000
Expenditure Reserve	\$4,000,000	\$4,000,000	\$0	<b>\$</b> 0	\$0	0%	\$3,500,000	\$500,000
Public Works	\$0	\$0	(\$336)	\$0	(\$336)	0%	\$0	\$0
Engineering	\$3,014,683	\$3,014,683	\$1,186,676	\$1,400,356	\$2,587,032	86%	\$2,969,683	\$45,000
Parks and Public Works	\$15,931,730	\$15,931,730	\$8,124,898	\$2,383,814	\$10,508,712	66%	\$15,633,730	\$298,000
Debt Service	\$56,955,151	\$56,955,151	\$41,103,449	\$0	\$41,103,449	72%	\$59,529,120	(\$2,573,969)
Master Lease	\$128,000	\$128,000	\$128,000	\$0	\$128,000	100%	\$128,000	\$0
Fund Bal. Replenishment	\$0	\$0	\$0	\$0	\$0	0%	\$0	\$0
Development Operating Sub.	\$350,000	\$350,000	\$883	\$306,015	\$306,898	88%	\$350,000	\$0
City Plan	\$716,127	\$716,127	\$363,964	\$27,736	\$391,700	55%	\$716,127	\$0 \$0
Transportation Traffic/Parking	\$3,290,155	\$3,290,155	\$1,309,841	\$418,304	\$1,728,145	53%	\$3,189,883	\$100,272
Commission on Equal Op.	\$217,659	\$217,659	\$118,799	\$3,000	\$121,799	56%	\$214,659	\$3,000
Office of Bld, Inspect& Enforc	\$1,133,959	\$1,133,959	\$566,293	\$14,826	\$581,118	51%	\$1,083,959	\$50,000
Economic Development	\$1,862,444	\$1,862,444	\$1,138,628	\$157,291	\$1,295,919	70%	\$1,851,529	\$10,915
Livable Cities Initiatives	\$839,564	\$839,564	\$472,717	\$28,725	\$501,442	60%	\$824,564	\$15,000
Pension(s)	\$67,260,780	\$67,260,780	\$64,601,659	\$20,725 \$0	\$64,601,659	96%	\$67,160,780	\$100,000
		\$5,600,000		\$0 \$0		69%		
Self-Insurance	\$5,600,000 \$93,591,210		\$3,847,005 \$48,578,642		\$3,847,005 \$49,130,487		\$5,600,000 \$01,584,568	\$0 \$2,006,642
Employee Benefits Board of Education	\$93,591,210 \$180,218,607	\$93,591,210	\$48,578,642 \$83,467,830	\$551,845 \$51,118,040		52% 71%	\$91,584,568 \$188,474,035	\$2,006,642 \$744,662
	\$189,218,697 \$567,000,073	\$189,218,697 \$567,000,073	\$83,467,839	\$51,118,949	\$134,586,787 \$303,666,430			\$744,662
Total Expenditures	\$567,990,073	\$567,990,073	\$322,972,430	\$69,693,990	\$392,666,420	69.13%	\$572,803,711	(\$4,813,638)

#### GENERAL FUND EXPENDITURE REPORT FISCAL YEAR 2020-2021 MONTH ENDING; JANUARY 2021

VARIOUS DEI ARTIMERTAE E						% of		
Agency	Approved	Revised	Y-T-D	Y-T-D	Y-T-D Total	Budget	Total Projected	+/-
Name	Budget	Budget	Expenditures	Encumbered	Expenditure	Expended	Expenditures	<b>Bud VS Tota</b>
Debt Service								
Principal	28,322,660	28,322,660	24,758,122	0	24,758,122	87%	28,322,660	0
Interest	31,484,460	31,484,460	16,293,327	0	16,293,327	52%	31,484,460	0
Tans Interest	0	0	0	0	0	100%	270,000	(270,000)
Contractual Services	0	0	52,000	0	52,000	100%	52,000	(52,000)
Tans Premium	0	0	0	0	0	100%	0	0
FCAF (School Const. Inte	0	0	0	0	0	100%	0	0
Premium & Refunding	(2,851,969)	(2,851,969)	0	0	0	0%	(600,000)	(2,251,969)
Sub-Total	56,955,151	56,955,151	41,103,449	0	41,103,449	72%	59,529,120	(2,573,969)
Operating Subsidies								
Tweed NH Airport	300,000	300,000	0	300,000	300,000	100%	300,000	0
CT Open	0	0	0	0	0	0%	0	0
Regional Comm (AMR)	0	0	0	0	0	0%	0	0
New Haven Works	0	0	0	0	0	0%	0	0
US Census	0	0	0	0	0	0%	0	0
Canal Boathouse	50,000	50,000	883	6,015	6,898	100%	50,000	0
Market New Haven	0	0	0	0	0	0%	0	0
Sub-Total	350,000	350,000	883	306,015	306,898	88%	350,000	0
<u>Pension</u>								
Fica and Medicare	4,700,000	4,700,000	2,174,481	0	2,174,481	46%	4,600,000	100,000
City & BOE Pensions	22,665,766	22,665,766	22,665,766	0	22,665,766	100%	22,665,766	0
Police and Fire Pension	39,595,014	39,595,014	39,595,014	0	39,595,014	100%	39,595,014	0
State Teachers Subsidy	0	0	0	0	0	0%	0	0
Executive Mgmt. Pension	300,000	300,000	166,399	0	166,399	0%	300,000	0
Sub-Total	67,260,780	67,260,780	64,601,659	0	64,601,659	96%	67,160,780	100,000
Self Insurance								
General Insurance Policie	3,100,000	3,100,000	3,447,005	0	3,447,005	111%	3,600,000	(500,000)
General Litigation Fund	2,500,000	2,500,000	400,000	0	400,000	16%	2,000,000	500,000
Sub-Total	5,600,000	5,600,000	3,847,005	0	3,847,005	69%	5,600,000	0
Employee Benefits								
Life Insurance	730,000	730,000	0	0	0	0%	730,000	0
Health Insurance	83,668,210	83,668,210	44,838,821	0	44,838,821	54%	81,668,210	2,000,000
Workers Comp Contract	1,000,000	1,000,000	231,289	551,845	783,134	78%	900,000	100,000
Workers Comp Pay.	6,500,000	6,500,000	4,100,207	0	4,100,207	63%	6,700,000	(200,000)
Perfect Attendance	18,000	18,000	20,425	0	20,425	113%	18,000	O ,
Longevity	690,000	690,000	583,358	0	583,358	85%	583,358	106,642
Unemployment	355,000	355,000	220,549	0	220,549	62%	355,000	0
Reserve Lump Sum	225,000	225,000	(1,416,007)	0	(1,416,007)	-629%	225,000	0
GASB (Opeb)	405,000	405,000	0	0	0	0%	405,000	0
Sub-Total	93,591,210	93,591,210	48,578,642	551,845	49,130,487	52%	91,584,568	2,006,642



## Fiscal Year 2020-21 Education Operating Fund Forecast (General Fund)

#### Monthly Financial Report (Unaudited) as of January 31, 2021

						As of 8/3	31/20	As of 11	1/12/20	Current Projec	tion-01/08/21
	2020/21					Full-Year		Full-Year		Full-Year	
		VTD Actuals	YTD %	Encumbrances	Available	Expenditure	Full Year	Expenditure	Full Year	Expenditure	Full Year
	Adopted	YTD Actuals	Expended	Encumbrances	Available	Forecast as	Variance	Forecast as	Variance	Forecast as of	Variance
Account Descriptions	Budget		_			of 8/31/2020		of 1/8/21		4/9/20	
	(A)	(B)		(C)	(A-B-C)	(D)	(A-D)	(E)	(A-E)	(F)	(A-F)
Salary and Wages											
Teacher Full-Time	\$74,343,383	\$38,250,846	51.45%	\$0	\$36,092,537	74,343,383	\$0	\$73,358,401	\$984,982	\$79,528,688	(\$5,185,305)
Admin & Management Full-Time	\$15,735,850	\$9,940,871	63.17%	\$0	\$5,794,979	15,735,850	\$0	\$19,105,256	(\$3,369,406)	\$18,272,260	(\$2,536,410)
Paraprofessionals	\$3,444,881	\$2,134,431	61.96%	\$0	\$1,310,450	3,444,881	\$0	\$4,034,496	(\$589,615)	\$4,286,384	(\$841,503)
Support Staff Full-Time	\$12,744,318	\$6,113,081	47.97%	\$0	\$6,631,237	12,744,318	\$0	\$10,773,020	\$1,971,298	\$10,820,663	\$1,923,655
Part Time & Seasonal	\$3,572,683	\$572,654	16.03%	\$126,002	\$2,874,027	3,572,683	\$0	\$1,381,499	\$2,191,184	\$1,368,148	\$2,204,535
Substitutes	\$1,550,000	\$320,986	20.71%	\$0	\$1,229,014	1,550,000	\$0	\$1,355,505	\$194,495	\$1,051,133	\$498,867
Overtime, Benefits, Other	\$3,733,500	\$1,804,946	48.34%	\$23,212	\$1,905,342	3,700,500	\$33,000	\$3,733,563	(\$63)	\$3,682,589	\$50,911
Total Salaries and Benefits	\$115,124,615	\$59,137,815	51.37%	\$149,214	\$55,837,586	115,091,615	\$33,000	#######################################	\$1,382,875	\$119,009,865	(\$3,885,250)
Supplies and Services											
Instructional Supplies	\$3,361,774	\$1,376,512	40.95%	\$1,048,625	\$936,637	3,322,702	\$39,072	\$3,838,298	(\$476,524)	\$2,758,061	\$603,713
Tuition	\$20,302,634	\$5,319,178	26.20%	\$18,283,163	(\$3,299,707)	20,302,634	\$0	\$19,064,113	\$1,238,521	\$20,086,158	\$216,476
Utilities	\$10,567,200	\$3,028,108	28.66%	\$7,206,621	\$332,471	10,532,200	\$35,000	\$10,210,847	\$356,353	\$8,638,847	\$1,928,353
Transportation	\$22,792,625	\$4,268,625	18.73%	\$19,546,374	(\$1,022,374)	22,788,125	\$4,500	\$23,680,568	(\$887,943)	\$21,994,849	\$797,776
Maintenance, Property, Custodial	\$2,337,093	\$521,571	22.32%	\$1,349,132	\$466,390	2,349,390	(\$12,297)	\$1,683,946	\$653,147	\$2,085,100	\$251,993
Other Contractual Services	\$14,732,756	\$4,871,136	33.06%	\$8,453,282	\$1,408,338	14,831,971	(\$99,215)	\$14,289,701	\$443,055	\$13,901,155	\$831,601
						3,700,500					
Total Supplies and Services	\$74,094,082	\$19,385,130	26.16%	\$55,887,197	(\$1,178,245)	74,127,022	(\$32,940)	\$72,767,473	\$1,326,609	\$69,464,170	\$4,629,912
		·		·			·		·		
General Fund Totals	\$189,218,697	\$78,522,945	41.50%	\$56,036,411	\$54,659,341	189,218,637	\$60	#######################################	\$2,709,484	\$188,474,035	\$744,662



## Fiscal Year 2020-21 Education Operating Fund Forecast (General Fund)

#### Monthly Financial Report (Unaudited) as of January 31, 2021

#### Key assumptions to the January forecast:

- •In-person instruction resumes January 19.
- •We only receive half of the Magnet School Transportation Grant.
- •We annualized the January 8 payroll for the full year.
- •Revenue estimates so far are conservative and not fully projected or allocated.

#### What's driving the current surplus projection:

- •We needed to correct an error in the payroll calculation; note the difference between the November and January forecasts in the salary lines.
- •Vacancies still impacting salary expenses for non-instructional full-time positions.
- •Substitutes so far look favorable, even with ADA accommodations for certified staff and slight increase in daily rate because of change in minimum wage.
- •In general, lower spending with buildings not in use through mid-January
- •The projection is likely still conservative.

#### Vacancies Count through January 31, 2021

#### Sworn Position Count through January 31, 2021

Title	FY 2018-19	FY 2019-20	FY 2020-21	Total Positions	Filled	Vacant
Police Chief	0	0	0	1	1	0
Assistant Chiefs	0	1	0	3	3	0
Assistant Chiefs (\$1.00)	0	0	1	1	0	1
Police Captain	2	3	2	3	1	2
Police Captain (\$1.00)	2	1	0	0	0	0
Police Lieutenant	0	6	5	17	12	5
Police Sergeant	9	16	9	45	36	9
Police Detective	11	9	5	54	49	5
Police Officer	52	53	37	266	229	37
Police Officer (\$1.00)	27	3	16	16	0	16
Total	103	92	75	406	331	75

<sup>\*\*\$1.00=</sup> position in the approved budget as \$1.00 place holders

#### **OVERALL DEPARTMENT DEMOGRAPHICS**

ETHNICITY FEMALE	ASIAN 1	BLACK 28	HISPANIC 17	INDIAN 0	WHITE 41	OTHER 0	TOTAL 87
MALE	4	56	53	0	184	0	297
TOTAL	5	84	70	0	225	0	384
PERCENTAGE	1%	22%	18%	0%	59%	0%	100%
AGE RANGES							
	FEMALE	MALE	TOTAL	PCT			
18-29	14	42	56	15%			
30-40	37	141	178	46%			
41-50	19	81	100	26%			
>50	17	33	50	13%			
TOTAL	87	297	384	100%	<del>_</del>		
RESIDENCY COUNT	NEW HAVEN	HAMDEN	EAST HAVEN	WEST HAVEN	BRANFORD	OTHER CITIES/TOWNS	
OVERALL DEPT	74	42	20	20	14	214	
	19%	11%	5%	5%	4%	56%	

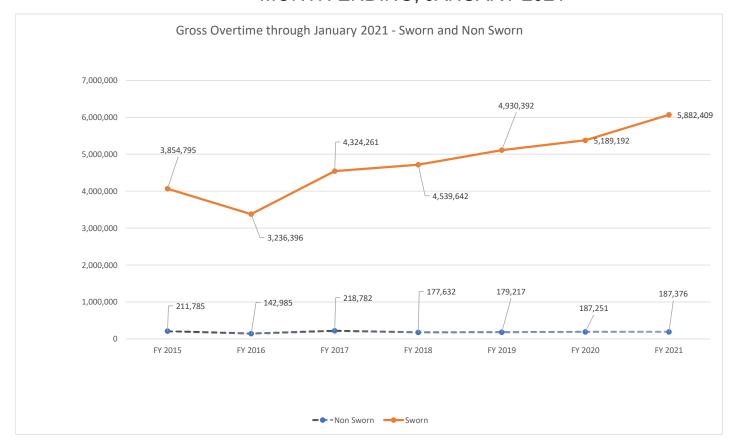
<sup>\*\*\$1.00=</sup> position in the approved budget as \$1.00 place holders

#### **ACTIVE SWORN PERSONNEL DEMOGRAPHICS**

EMPLOYEE COUNT  Police Chief Assistant Chiefs Police Captain Police Lieutenant Police Sergeant Police Detective Police Officer  TOTAL TOTAL PERCENTAGE	FEMALE 0 1 0 2 4 10 35	MALE 1 2 1 10 32 39 196	-	
AGE RANGES TITLE POLICE CHIEF	18-29 0	30-40 0	41-50 1	>50 0
ASSISTANT POLICE CHIEFS POLICE CAPTAIN POLICE LIEUTENANT POLICE SERGEANT POLICE DETECTIVE POLICE OFFICER	0	0	2	1
	0	0	0	1
	0	5	6	1
	0	15	19	2
	0	33	12	4
	52	114	48	17
TOTAL	52	167	88	26
PERCENTAGE	16%	50%	26%	8%

#### THREE YEAR BUDGET HISTORY

FY 2018	Category	Original Budget	Transfers	Revised Budget	Actuals	Available	PCT Budget
	Salaries	\$33.161.697	\$0	\$33.161.697	\$30,385,564	\$2,776,133	92%
	Overtime	\$4.142.684	\$0	\$4.142.684	\$7,054,489	(\$2,911,805)	170%
	Other Personnel	\$474,150	\$0	\$474,150	\$529,500	(\$55,350)	112%
	Utilities	\$590,981	\$0	\$590,981	\$568,897	\$22,084	96%
	Non-Personnel	\$2,644,489	\$0	\$2,644,489	\$2,343,319	\$301,170	89%
		ψ <u>=</u> ,σ, .σσ	40	Ψ=,σ:.,.σσ	Ψ2,0.0,0.0	ψου ., σ	3373
FY 2018 Operating Result Sur	plus/(Deficit)	\$41,014,001	\$0	\$41,014,001	\$40,892,295	\$121,706	100%
EV 2010	<u> </u>	0:: 15 1 1	<b>-</b> .				
FY 2019	Category	Original Budget	Transfers	Revised Budget	Actuals	Available	PCT Budget
	Salaries	\$33,878,686	<b>\$</b> 0	\$33,878,686	\$30,320,113	\$3,558,573	89%
	Overtime	\$4,412,684	\$0	\$4,412,684	\$7,857,091	(\$3,444,407)	178%
	Other Personnel	\$474,150	\$0	\$474,150	\$447,713	\$26,437	94%
	Utilities	\$570,981	\$0	\$570,981	\$569,931	\$1,050	100%
	Non-Personnel	\$2,561,416	\$0	\$2,561,416	\$2,370,663	\$190,753	93%
FY 2019 Operating Result Sur	plus/(Deficit)	\$41,897,917	\$0	\$41,897,917	\$41,565,511	\$332,407	99%
FY 2020 [unaudited]	Category	Original Budget	Transfers	Revised Budget	Actuals	Available	PCT Budget
-	Salaries	\$32,927,607	\$0	\$32,927,607	\$28,939,939	\$3,987,668	88%
	Overtime	\$5,550,000	\$0	\$5,550,000	\$7,818,771	(\$2,268,771)	141%
	Other Personnel	\$474,150	\$0	\$474,150	\$322,408	\$151,742	68%
	Utilities	\$0	\$0	\$0	\$0	\$0	0%
	Non-Personnel	\$2,580,782	\$0	\$2,580,782	\$1,790,525	\$790,257	69%
FY 2019 Operating Result Sur	plus/(Deficit)	\$41,532,539	\$0	\$41,532,539	\$38,871,643	\$2,660,896	94%
·							
FY 2021 [Budget]	Category	Original Budget	Transfers	Revised Budget	Actuals	Available	PCT Budget
	Salaries	\$32,554,116	\$0	\$32,554,116	\$31,233,478	\$1,320,638	96%
	Overtime	\$7,054,888	\$0	\$7,054,888	\$10,687,045	(\$3,632,157)	151%
	Other Personnel	\$350,050	\$0	\$350,050	\$350,050	\$0	100%
	Utilities	\$0	\$0	\$0	\$0	\$0	0%
	Non-Personnel	\$3,166,860	\$0	\$3,166,860	\$3,166,860	\$0	100%
FY 2019 Operating Result Sur	plus/(Deficit)	\$43,125,914	\$0	\$43,125,914	\$45,437,433	(\$2,311,519)	105%



				110, 0/ 1110	_	
CRIME COMPARISON REPORT						
This report covers periods:		1/1/2021	40	1/31/2021		
Year to Date (YTD):		1/1/2021	to	1/31/2021		<del> </del>
VIOLENT CRIME:	2021	2020	2019	2018	Change 2018 - 2021	Change 2020 - 20
Murder Victims	5	0	1	3		
Felony Sex. Assault	3	3	2	0	#DIV/0!	0.0%
Robbery	14	33	25	28	-50.0%	-57.6%
Assault with Firearm Victims	12	3	5	4	200.0%	300.0%
Agg. Assault (NIBRS)	30	44	40	38	-21.1%	-31.8%
Total:	64	83	73	73	-12.3%	-22.9%
	2021	2020	2019	2018	Change 2018 - 2021	Change 2020 - 202
PROPERTY CRIME:					, and the second	_
Burglary MV Theft	40	49 74	86 61	58 55	-31.0% 16.4%	-18.4%
Larceny from Vehicle	64 51	74 99	83	55 59	-13.6%	-13.5% -48.5%
Other Larceny	186	223	204	199	-6.5%	-46.5% -16.6%
Total:	341			371		-23.4%
i Otai.	341	445	434	3/1	-8.1%	-23.4%
OTHER CRIME:	2021	2020	2019	2018	Change 2018 - 2021	Change 2020 - 202
Simple Assault	49	144	152	160	-69.4%	-66.0%
Prostitution	32	130	99	117	-72.6%	-75.4%
Drugs & Narcotics	114	222	196	169	-32.5%	-48.6%
Vandalism	141	105	92	94	50.0%	34.3%
Intimidation/Threatening-no force	26	30	39	32	-18.8%	-13.3%
Weapons Violation	529	474	367	377	40.3%	11.6%
Total:	891	1,105	945	949	-6.1%	-19.4%
FIREARM DISCHARGE:	2021	2020	2019	2018	Change 2018 - 2021	Change 2020 - 20
Firearm Discharge	31	12	16	8	287.5%	158.3%

	,	<b>Vacancies</b>	Count tl	nrough January 31, 2	2021				
	Suppression			Non-Suppression					
Title	FY 2018-19	FY 2019-20	FY 2020-21	Title	FY 2018-19	FY 2019-20	FY 2020-21		
Fire Chief	0	0	0	Director of Training	0	0	0		
Asst Chief Administration	0	0	0	Drillmaster	0	0	1		
Asst Chief Operations	0	0	0	Assistant Drillmaster	3	3	3		
Deputy Chief	0	0	0	Assistant Drillmaster (\$1.00)	2	2	2		
Battalion Chief	0	0	0	Fire Marshal	0	1	1		
Captain	0	0	0	Deputy Fire Marshal	0	1	0		
Lieutenant	0	1	6	Executive Administrative Assist	0	0	0		
Firefighter/EMT	36	16	16	Admin Asst I	0	0	0		
Firefighter/EMT (\$1.00)	3	0	0	Admin Asst II	0	0	0		
				Fire Inspector/Investigator	1	0	0		
				Fire Investigator Supv	0	0	0		
				Fire Prop & Equip Tech	0	0	0		
				Life Safety Comp Ofcr	0	0	0		
				Public Assembly Inspector	0	0	0		
				Security Analyst	1	1	1		
				Special Mechanic	0	0	0		
				Special Mechanic Fire	0	1	1		
				Supv Building Facilities	0	0	0		
				Supv EMS	0	0	1		
Total	39	17	22	Total	7	9	10		

<sup>\*\*\$1.00=</sup> position in the approved budget as \$1.00 place holders

		Position	Count th	rough January 31, 20	)21				
	Suppression				Non-Suppression				
Title	Total Filled '		Vacant	Title	Total	Filled	Vacant		
Fire Chief	1	1	0	Director of Training	1	1	0		
Asst Chief Administration	1	0	1	Drillmaster	1	0	1		
Asst Chief Operations	1	1	0	Assistant Drillmaster	3	0	3		
Deputy Chief	4	4	0	Assistant Drillmaster (\$1.00)	2	0	2		
Battalion Chief	8	8	0	Fire Marshal	1	0	1		
Captain	25	25	0	Deputy Fire Marshal	1	1	0		
ieutenant	40	40	0	Executive Administrative Assist	1	1	0		
Firefighter/EMT	236	229	7	Admin Asst I	1	1	0		
_				Admin Asst II	1	1	0		
				Fire Inspector/Investigator	6	6	0		
				Fire Investigator Supv	1	1	0		
				Fire Prop & Equip Tech	2	2	0		
				Life Safety Comp Ofcr	1	1	0		
				Public Assembly Inspector	1	1	0		
				Security Analyst	1	0	1		
				Special Mechanic	2	2	0		
				Special Mechanic Fire	1	0	1		
				Supv Building Facilities	1	1	0		
				Supv EMS	1	0	1		
Total	316	308	8	Total	29	19	10		

#### **OVERALL DEPARTMENT DEMOGRAPHICS**

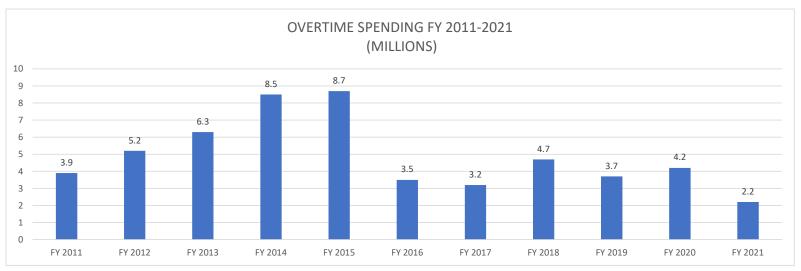
ETHNICITY	ASIAN	BLACK	HISPANIC	INDIAN	WHITE	OTHER	TOTAL
FEMALE	0	9	3	0	6	0	18
MALE	2	70	43	0	179	1	295
TOTAL	2	79	46	0	185	1	313
PERCENTAGE	1%	25%	15%	0%	59%	0%	100%
AGE RANGES							
	FEMALE	MALE	TOTAL	PCT			
18-29	3	65	68	22%			
30-40	3	115	118	38%			
41-50	7	70	77	25%			
>50	5	45	50	16%			
TOTAL	18	295	313	100%			
RESIDENCY COUNT	BRANFORD	EAST	HAMDEN	NEW	WEST	OTHER	
		HAVEN		HAVEN	HAVEN	CITIES/TOWNS	
OVERALL DEPT	9	16	29	89	12	158	
	3%	5%	9%	28%	4%	50%	

#### **ACTIVE SUPRESSION PERSONNEL DEMOGRAPHICS**

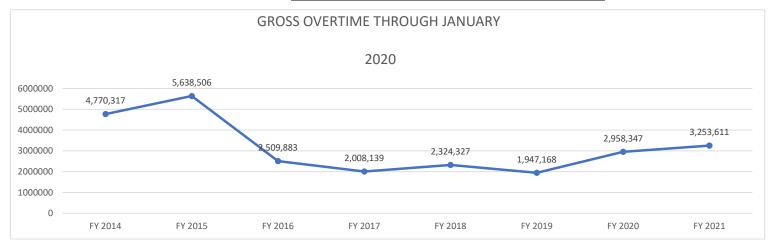
<b>EMPLOYEE COUNT</b>					
	FEMALE	MALE			
Fire Chief	0	1			
Asst Chief Administration	0	0			
Asst Chief Operations	0	1			
Deputy Chief	0	4			
Battalion Chief	0	8			
Captain	0	25			
Lieutenant	0	35			
Firefighter	10	211			
TOTAL	10	285	_		
TOTAL PERCENTAGE	3%	97%			
AGE RANGES TITLE	18-29	30-40	41-50	>50	
Fire Chief	0	0	0	-30 1	
Asst Chief Administration	0	0	0	0	
Asst Chief Operations	0	0	0	1	
Deputy Chief	0	0	3	1	
Battalion Chief	0	1	5	2	
Captain	1	8	10	6	
Lieutenant	6	17	10	2	
Firefighter	60	90	41	30	
TOTAL	67	116	69	43	
PERCENTAGE	23%	39%	23%	15%	

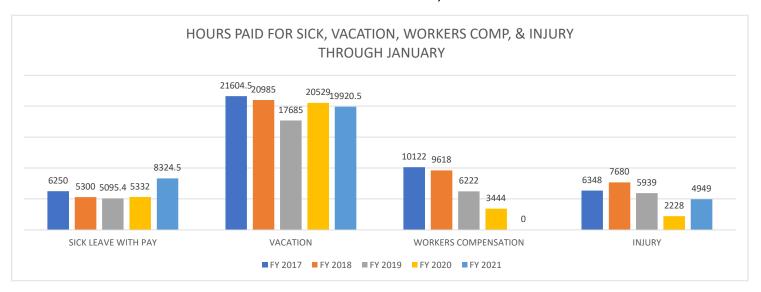
#### THREE YEAR BUDGET HISTORY

FY 2018	Category	Original Budget	Transfers	Revised Budget	Actuals	Available	PCT Budget
	Salaries	\$24,037,403	\$1,100,000	\$25,137,403	\$25,408,117	(\$270,714)	101%
	Overtime	\$1,869,000	\$2,800,000	\$4,669,000	\$4,673,368	(\$4,368)	100%
	Other Personnel	\$2,655,300	\$0	\$2,655,300	\$2,503,245	\$152,055	94%
	Utilities	\$1,393,400	\$0	\$1,393,400	\$1,603,181	(\$209,781)	115%
	Non-Personnel	\$1,515,695	\$0	\$1,515,695	\$1,120,292	\$395,403	74%
2,018 Total		\$31,470,798	\$3,900,000	\$35,370,798	\$35,308,203	\$62,595	100%
FY 2019	Category	Original Budget	Transfers	Revised Budget	Actuals	Available	PCT Budget
	Salaries	\$25,398,178	\$0	\$25,398,178	\$25,615,519	(\$217,341)	101%
	Overtime	\$2,169,000	\$1,100,000	\$3,269,000	\$3,796,434	(\$527,434)	116%
	Other Personnel	\$2,655,300	\$0	\$2,655,300	\$2,414,498	\$240,802	91%
	Utilities	\$1,503,000	\$0	\$1,503,000	\$1,634,623	(\$131,623)	109%
	Non-Personnel	\$1,505,295	\$0	\$1,505,295	\$1,417,649	\$87,646	94%
2,019 Total		\$33,230,773	\$1,100,000	\$34,330,773	\$34,878,723	(\$547,950)	102%
FY 2020 [unaudited]	Category	Original Budget	Transfers	Revised Budget	Actuals	Available	PCT Budget
	Salaries	\$27,546,852	\$0	\$27,546,852	\$26,801,295	\$745,557	97%
	Overtime	\$2,169,000	\$0	\$2,169,000	\$4,241,162	(\$2,072,162)	196%
	Other Personnel	\$2,643,300	\$0	\$2,643,300	\$2,566,753	\$76,547	97%
	Utilities	\$0	\$0	\$0	\$0	\$0	0%
	Non-Personnel	\$1,338,295	\$0	\$1,338,295	\$1,362,938	(\$24,643)	102%
2,020 Total		\$33,697,447	\$0	\$33,697,447	\$34,972,148	(\$1,274,701)	104%
FY 2021 [budget]	Category	Original Budget	Transfers	Revised Budget	Actuals	Available	PCT Budget
	Salaries	\$27,631,663	\$0	\$27,631,663	\$26,300,000	\$1,331,663	95%
	Overtime	\$2,169,000	\$0	\$2,169,000	\$5,700,000	(\$3,531,000)	263%
	Other Personnel	\$2,643,300	\$0	\$2,643,300	\$2,643,300	\$0	100%
	Utilities	\$0	\$0	\$0	\$0	\$0	0%
	Non-Personnel	\$1,165,295	\$0	\$1,165,295	\$1,165,295	\$0	100%
2,021 Total	•	\$33,609,258	\$0	\$33,609,258	\$35,808,595	(\$2,199,337)	107%



FY 2014-2019 (Actual), FY 2020 Actual - Unaudited, FY 2021 Budget





## SUMMARY OF GROSS OVERTIME BY DEPARTMENT, BY WEEK FISCAL YEAR 2020-2021 MONTH ENDING; JANUARY 2021

AGENCY	w/e 1/8/2021	w/e 1/15/2021	w/e 1/22/2021	w/e 1/29/2021	Gross Overtime
111 - Legislative Services	\$220	\$0	\$0	\$356	\$576
131 - Mayor's Office	\$0	\$0	\$0	\$0	\$0
132 - Chief Administrative Office	\$126	\$117	\$162	\$108	\$513
133 - Corporation Counsel	\$0	\$0	\$0	\$0	\$0
137 - Finance	\$0	\$0	\$0	\$0	\$0
138 - Information and Technology	\$0	\$0	\$0	\$0	\$0
139 - Office of Assessment	\$0	\$0	\$0	\$0	\$0
152 - Library	\$0	\$0	\$0	\$0	\$0
160 - Park's and Recreation	\$0	\$0	\$0	\$0	\$0
161 - City Town Clerk	\$0	\$0	\$0	\$0	\$0
162 - Registrar of Voters	\$0	\$0	\$0	\$0	\$0
200 - Public Safety Communication	\$20,019	\$14,489	\$12,011	\$19,121	\$65,641
201 - Police Services	\$266,507	\$168,418	\$179,284	\$193,900	\$808,110
202 - Fire Services	\$110,651	\$129,012	\$89,239	\$96,261	\$425,162
301 - Health Department	\$2,774	\$2,935	\$2,275	\$12,512	\$20,496
309 - Youth and Recreation	\$0	\$0	\$0	\$0	\$0
504 - Parks and Public Works	\$25,049	\$14,349	\$8,136	\$21,534	\$69,068
702 - City Plan	\$0	\$0	\$0	\$0	\$0
704 - Transportation, Traffic and Parkir	\$1,405	\$1,502	\$1,683	\$1,425	\$6,015
721 - Office of Bldg., Inspection & Enfo		\$492	\$2,589	\$0	\$3,082
747 - Livable Cities Initiative	\$188	\$150	\$0	\$150	\$488
900 - Board of Education	\$28,707	\$42,359	\$48,556	\$41,770	\$161,392
Grand Total	\$455,646	\$373,824	\$343,936	\$387,137	\$1,560,542

#### SUMMARY OF OVERTIME BY DEPARTMENT, BY MONTH FISCAL YEAR 2020-2021 MONTH ENDING; JANUARY 2021

AGENCY	JULY	AUG.	SEPT	ост	NOV	DEC	JAN	GROSS EXPEND.	Reimbursements Year to Date	Net Total	ORIGINAL BUDGET	REVISED BUDGET	BALANCE	PCT Expended
111 - Legislative Services	\$300	\$0	\$482	\$672	\$634	\$278	\$576	\$2,941	\$0	\$2,941	\$10,000	\$10,000	\$7,059	29%
131 - Mayor's Office	\$0	\$0	\$0	\$0	\$0	\$0	\$0	\$0	\$0	\$0	\$0	\$0	\$0	0%
132 - Chief Administrative Office	\$1,414	\$829	\$1,297	\$2,801	\$8,388	\$2,860	\$513	\$18,103	\$0	\$18,103	\$30,000	\$30,000	\$11,897	60%
133 - Corporation Counsel	\$0	\$0	\$0	\$0	\$0	\$0	\$0	\$0	\$0	\$0	\$0	\$0	\$0	0%
137 - Finance	\$0	\$0	\$0	\$0	\$210	\$0	\$0	\$210	\$0	\$210	\$1,500	\$1,500	\$1,290	14%
138 - Information and Technolog	\$0	\$0	\$0	\$0	\$0	\$0	\$0	\$0	\$0	\$0	\$0	\$0	\$0	0%
139 - Office of Assessment	\$0	\$0	\$0	\$0	\$0	\$0	\$0	\$0	\$0	\$0	\$100	\$100	\$100	0%
152 - Library	\$0	\$0	\$0	\$0	\$0	\$0	\$0	\$0	\$0	\$0	\$0	\$0	\$0	0%
160 - Park's and Recreation	\$0	\$0	\$0	\$0	\$0	\$0	\$0	\$0	\$0	\$0	\$0	\$0	\$0	#DIV/0!
161 - City Town Clerk	\$617	\$1,958	\$93	\$2,182	\$849	\$0	\$0	\$5,700	\$0	\$5,700	\$9,000	\$9,000	\$3,300	63%
162 - Registrar of Voters	\$0	\$9,155	\$1,333	\$9,911	\$9,643	\$0	\$0	\$30,041	\$0	\$30,041	\$30,000	\$30,000	(\$41)	100%
200 - Public Safety Communicat	\$35,238	\$38,130	\$41,107	\$50,549	\$36,587	\$63,899	\$65,641	\$331,150	(\$193,116)	\$138,034	\$250,000	\$250,000	\$111,966	55%
201 - Police Services	\$698,107	\$807,848	\$791,481	\$1,032,345	\$695,544	\$1,000,806	\$808,110	\$5,834,240	(\$178,567)	\$5,655,674	\$7,054,888	\$7,054,888	\$1,399,214	80%
202 - Fire Services	\$384,664	\$484,219	\$409,968	\$516,197	\$402,186	\$551,787	\$425,162	\$3,174,183	\$0	\$3,174,183	\$2,169,000	\$2,169,000	(\$1,005,183)	146%
301 - Health Department	\$1,721	\$0	\$1,201	\$678	\$8,232	\$3,962	\$20,496	\$36,290	\$0	\$36,290	\$50,000	\$50,000	\$13,710	73%
309 - Youth and Recreation	\$527	\$2,149	\$1,256	\$261	\$0	\$0	\$0	\$4,192	\$0	\$4,192	\$14,000	\$14,000	\$9,808	30%
504 - Parks and Public Works	\$76,369	\$204,319	\$116,523	\$94,272	\$81,069	\$172,640	\$69,068	\$814,260	\$0	\$814,260	\$948,000	\$948,000	\$133,740	86%
702 - City Plan	\$336	\$227	\$0	\$363	\$200	\$282	\$0	\$1,408	\$0	\$1,408	\$5,500	\$5,500	\$4,092	26%
704 - Transportation, Traffic and	\$6,315	\$9,265	\$7,466	\$10,358	\$6,552	\$9,296	\$6,015	\$55,266	\$0	\$55,266	\$130,750	\$130,750	\$75,484	42%
721 - Office of Bldg., Inspection	\$657	\$6,091	\$1,520	\$4,519	\$2,863	\$4,738	\$3,082	\$23,470	\$0	\$23,470	\$15,000	\$15,000	(\$8,470)	156%
747 - Livable Cities Initiative	\$0	\$301	\$150	\$329	\$0	\$391	\$488	\$1,659	\$0	\$1,659	\$13,000	\$13,000	\$11,341	13%
900 - Board of Education	\$65,593	\$139,464	\$176,531	\$223,334	\$205,501	\$233,756	\$161,392	\$1,205,572	\$0	\$1,205,572	\$1,230,500	\$1,230,500	\$24,928	98%
TOTAL	\$1,271,858	\$1,703,954	\$1,550,406	\$1,948,772	\$1,458,458	\$2,044,694	\$1,560,542	\$11,538,684	(\$371,682)	\$11,167,002	\$11,961,238	\$11,961,238	\$794,236	93%

## SUMMARY OF INVESTMENTS FISCAL YEAR 2020-2021 MONTH ENDING; JANUARY 2021

GENERAL FUND IN	/ESTMENT	S					
Fund Type	Date	Term/ Days	Bank	Rate	Туре	Principal Amount	Interest Amount
GENERAL GENERAL CAPITAL GENERAL CWF GENERAL-TR GENERAL-Cirma GENERAL-INV GENERAL	Jan	Daily	CITIZENS WEBSTER DREYFUS TD BANK TD BANK TD BANK TD BANK TD BANK MEW HAVEN BA SANTANDER PEOPLES BANK STIF	0.15% 0.10% 0.03% 0.25% 0.25% 0.25% 0.00% 0.25% 0.40% 0.10% 0.10%	MMA MMA MMA MMA MMA MMA MMA MMA MMA	27,063,314.50 5,439,045.82 68,259,470.08 5,978,898.46 431,709.35 1,286,069.80 218,251.26 26,324,426.01 257,020.23 598,250.34 3,035,866.98 3,260,896.77	2,209.69 461.91 1,759.41 1,155.78 52.93 120.34 0.00 1,729.31 257,101.91 50.81 482.38 416.66
GENERAL	Jan .	Daily  Total Gener	al Fund Interest E	0.15% Earned	MMA	40,811,735.23	1,116.78 <b>266,657.91</b>

SPECIAL FUND INV	ESTMENTS						
Fund Type	Date	Term/ Days	Bank	Rate	Туре	Principal Amount	Interest Amount
SPECIAL FUNDS	Jan	Daily	TD BANK	0.25%	MMA	3,351,437.25	588.60
	•	Total Specia	al Fund Interest E	arned			588.60

#### **SUMMARY OF OUTSTANDING DEBT FISCAL YEAR 2020-2021 MONTH ENDING; JANUARY 2021**

	Bonds Outstanding	Principal Retired	Principal Retired in	FY2021 G.O. Bonds	Principal Defeased	Outstanding Balance
	as of 6/30/20	7/20-12/20	January 2021	and QZAB Bonds		January 31, 2021
General Obligation						
City	441,814,724.74	12,836,744.60	-			428,977,980.14
Education	210,703,040.85	11,221,935.40	119,085.59			199,362,019.86
Outstanding Balance	January 31, 2021					628,340,000.00

Includes: General Obligation and Qualified Zone Academy Bond:

CWF bonds are no longer is City's name.
As of 7/1/07, CWF debt became a cost sharing agreement.

### SUMMARY OF PERSONNEL FISCAL YEAR 2020-2021 MONTH ENDING; JANUARY 2021 FULL TIME PERSONNEL

EFF DATE	FUND	AGENCY	JOB TITLE	LAST NAME	FIRST NAME	SALARY	COMMENTS	RESIDENCY
1/4/2021	GF	Community Services Administration	Community Liaison Trainer	Allen-Frasier	Latrice	\$47,957.00	Moves from Community Liaison Trainer SF	New Haven
1/4/2021	GF	Office Of the Corporation Cousel	Deputy Corporation Counsel	Duprey	Michelle		Moves from Director of Persons with Disabilities	
12/23/2020	GF	Fire Dept	Deputy Fire Chief	Rountree	Terrence	\$114,304.00	Moves from Battalion Chief #660	
12/23/2020	GF	Fire Dept	Battalion Chief	Rosado	Miguel	\$106,763.00	Moves from Fire Cap #790	
12/23/2020	GF	Fire Dept	Fire Captain	Caruso	Vincent	\$100,008.00	Moves from Fire Lieuten #1220	
1/4/2021	GF	Parks & Public Works	Refuse Laborer	Fleurizard	Michael	\$26.90		New Haven
12/31/2020	GF	Police Dept	Police Officer	Lambe	Patricia	\$75,961.00	Contractual Upgrade from Police Officer 2nd year	
1/11/2021	GF	PUBLIC SAFETY COMMUNICATIO NS	Communications Supervisor	DeJesus	Bianca	\$70,995.00	Moves from 911 Operator / Dispatcher #510	
1/11/2021	SF	HEALTH DEPARTMENT	Public Health Nurse Coordinator	Bruni	Caitlin	\$76,355.00	Moves from Public Health Nurse #17005	Bethany
1/11/2021	SF	HEALTH DEPARTMENT	Epidemiologist	Torigian	Nicole	\$69,028.00		New Haven
TBD	GF	City Town Clerk	Administrative Customer Service Coordinator	Lawson	Lashay	\$45,113.00	Moves from 911 Operator/Dispatcher II #880	New Haven
1/19/2021	GF	Police Dept	Police Records Clerk	Brockenberry	Christopher	\$40,343.00		
1/19/2021	GF	Police Dept	Police Records Clerk	Savage	Paige	\$40,343.00		
10/19/2020	SF	City Town Clerk	Seasonal Election Worker	Otero	Justin	\$15.00	Not to exceed 120 days	New Haven
1/25/2021	SF	HEALTH DEPARTMENT	Community Health Worker	Batista	Nicole	\$54,158.00		Newington
1/25/2021	SF	HEALTH DEPARTMENT	Lead Inspector	Telford	Corrilisha	\$53,169.00		Hamden
1/13/2021	GF	Fire Dept	Fire Captain	Frost	Troy	\$100,008.00	Moves from Fire Lieutenant #1420	
1/27/2021	GF	Fire Dept	Assistant Fire Chief, Administration	McCarthy	Justin	\$125,426.00	Moves from Fire Lieutenant #1590 Moves from Fire	
1/13/2021	GF	Fire Dept	Fire Investigative Supervisor	Wardlaw	Douglas	\$97,289.00	Inspector/Investigator #260	
			PART-	TIME PE	RSONNE	L		
EFF DATE	FUND	AGENCY	JOB TITLE	LAST NAME	FIRST NAME	SALARY/HR RATE	COMMENTS	RESIDENCY

## NON-SWORN FULL TIME VACANCIES AS OF 1-31-21

FTE	Department	Pos. No	Position Title	Budget Salary	Date Vacated	Comment
FT	LEGISLATIVE SERVICES	120	SENIOR LEGISLATIVE ASSISTANT	86,922	3/14/2020	
FT	LEGISLATIVE SERVICES	170	ADMINISTRATIVE RECORDS COORDINATOR	44,819	1/17/2020	
FT	CAO	100	CHIEF ADMINISTRATIVE OFFICE	125,000	1/8/2021	
FT	FINANCE	100	CITY CONTROLLER	129,000	2/28/2020	
PT	FINANCE	PT 14010	PT DATA CONTROL CLERK	17,000	7/17/2017	
FT	FINANCE	160	MANAGEMENT ANALYST II	63,213	9/17/2020	
FT	FINANCE	2170	COLLECTIONS SVC REPRESENTATIVE	49,449	11/16/2020	
FT	FINANCE	20210	PROJECT LEADER	59,408	10/6/2020	
FT	FINANCE	20211	PC SUPPORT TECH	54,908	10/6/2020	
FT	OFFICE OF ASSESSMENT	1002	OFFICE MANAGER	1	5/20/2019	
FT	OFFICE OF ASSESSMENT	1003	TITLE MAINTENANCE CLERK	50,856	1/6/2020	
FT	OFFICE OF ASSESSMENT	1003	ASSESSMENT CONTROL CLERK II	49,695	11/23/2020	
FT	LIBRARY	20002	LIBRARY TECHNICAL ASSISTANT	48,354	7/1/2019	
FT	LIBRARY	2010	SUPERVISING LIBRARIAN	62,424	10/26/2020	
FT	LIBRARY	180	LIBRARIAN II	69,819	10/31/2020	
FT	LIBRARY	420	LIBRARIAN III	59,912	10/31/2020	
FT	CITY CLERK	110	DEPUTY CITY CLERK	65,580	7/1/2020	
FT	PUBLIC SAFETY COMMUNICATIONS	820	911 OPERATOR DISPATCHER II	53,168	9/14/2020	
FT	PUBLIC SAFETY COMMUNICATIONS	910	911 OPERATOR DISPATCHER II	53,168	9/21/2020	
FT	PUBLIC SAFETY COMMUNICATIONS	990	911 OPERATOR DISPATCHER II	53,168	9/21/2020	
FT	PUBLIC SAFETY COMMUNICATIONS	220	COMMUNICATIONS SUPERVISOR	70,996	10/3/2020	
FT	PUBLIC SAFETY COMMUNICATIONS	340	911 OPERATOR DISPATCHER II	53,168	11/16/2020	
FT	PUBLIC SAFETY COMMUNICATIONS	170	911 OPERATOR DISPATCHER II	53,168		
FT	POLICE DEPARTMENT	5630	ACCOUNT CLERK IV	57,551	10/30/2020	
FT	POLICE DEPARTMENT	1010	POLICE RECORDS CLERK	40,343	11/30/2019	
FT	POLICE DEPARTMENT	1270	POLICE RECORDS CLERK	42,173	2/1/2020	
FT	POLICE DEPARTMENT	20003	POLICE MECHANIC	1	7/1/2019	
FT	POLICE DEPARTMENT	20004	BODY WORN CAMERA TECH ASSISTANT	47,957	7/1/2019	
FT	POLICE DEPARTMENT	9810	POLICE RECORDS CLERK	40,343	8/31/2020	
FT	POLICE DEPARTMENT	5400	POLICE RECORDS CLERK	45,375	9/19/2020	
FT	POLICE DEPARTMENT	6350	OFF SET PRINTER	54,908	11/29/2020	
FT	FIRE SERVICES	21001	MANAGEMENT AND POLICY ANALYST	66,227	7/1/2020	
FT	HEALTH DEPARTMENT	110	DEPUTY DIRECTOR PUBLIC HEALTH	90,000	0701/20	
FT	HEALTH DEPARTMENT	320	PUBLIC HEALTH NURSE	57,129	8/22/2020	
FT	HEALTH DEPARTMENT	430	CLINIC CHARGE NURSE	75,304	10/14/2020	
FT	HEALTH DEPARTMENT	440	PUBLIC HEALTH NURSE	1	11/15/2019	

FTE	Department	Pos. No	Position Title	Budget Salary	Date Vacated	Comment
FT	HEALTH DEPARTMENT	570	PROGRAM DIRECTOR ENVIORMENTAL HEALTH	106,747	7/12/2019	
FT	HEALTH DEPARTMENT	590	SENIR SANITARIAN	61,006	12/17/2020	
FT	HEALTH DEPARTMENT	650	LEAD POISON INSPECTOR	55,488	10/19/2020	
FT	HEALTH DEPARTMENT	740	REGISTRAR OF VITAL STATISTICS	72,118	8/21/2020	
FT	HEALTH DEPARTMENT	1130	PUBLIC HEALTH NURSE	55,465	5/1/2020	
FT	HEALTH DEPARTMENT	2010	PUBLIC HEALTH EMERGENCY RESPONSE	62,424	11/19/2020	
FT	HEALTH DEPARTMENT	17002	PUBLIC HEALTH NURSE	52,780	11/6/2020	
FT	HEALTH DEPARTMENT	20013	LEAD POISON INSPECTOR	1	9/16/2019	
FT	HEALTH DEPARTMENT	20014	LEAD POISON INSPECTOR	1	9/16/2019	
FT	HEALTH DEPARTMENT	17007	PUBLIC HEALTH NURSE	52,780	9/20/2020	
FT	HEALTH DEPARTMENT	2000	FISCAL ADMIN ASSISTANT	55,022	1/9/2020	
FT	HEALTH DEPARTMENT	17005	PUBLIC HEALTH NURSE	52,780	1/11/2021	
FT	HEALTH DEPARTMENT	380	PUBLIC HEALTH NURSE	47,804	1/8/2021	
FT	HEALTH DEPARTMENT	220	PUBLIC HEALTH NURSE	47,804	1/5/2021	
FT	HEALTH DEPARTMENT	420	PUBLIC HEALTH NURSE	53,884	1/1/2021	
FT	DISABILITY SERVICES	100	DIRECTOR OF DISABILITY SERVICES	91,804	1/4/2021	
FT	COMMUNITY SERVICES	18001	COMMUNITY LIASON FINACIAL EMPLOWERMENT	47,957	11/27/2020	
FT	COMMUNITY SERVICES	20212	SPECIAL PROJECTS DIRECTOR	81,647	10/6/2020	
PT	COMMUNITY SERVICES	PT 260	PT DATA CONTROL CLERK	20,400	12/9/2020	
FT	ENGINEERING	120	CHIEF CIVIL ENGINEER	1	7/1/2020	
FT	ENGINEERING	300	FACILITY ASSET MANAGER	97,476	11/1/2020	
FT	PARKS AND PUBLIC WORKS	100	DIRECTOR OF PARKS AND RECREATION	1	1/30/2020	
FT	PARKS AND PUBLIC WORKS	251	CODE ENFORCEMENT OFFICER	65,580	12/16/2019	
FT	PARKS AND PUBLIC WORKS	350	CARETAKER	45,678	5/2/2020	
FT	PARKS AND PUBLIC WORKS	510	EQUIPMENT OPERATOR I-III	60,785	10/19/2020	
FT	PARKS AND PUBLIC WORKS	600	EQUIPMENT OPERATOR I-III	60,785	6/18/2020	
FT	PARKS AND PUBLIC WORKS	620	EQUIPMENT OPERATOR I-III	60,785	5/24/2019	
FT	PARKS AND PUBLIC WORKS	690	EQUIPMENT OPERATOR I-III	60,785	9/19/2019	
FT	PARKS AND PUBLIC WORKS	1000	MAINT WKR SPARE BRIDGE 10	48,683	1/3/2020	
FT	PARKS AND PUBLIC WORKS	1272	PUBLIC SPACE CODE ENFORCEMENT OFFICER	49,449	7/1/2020	
FT	PARKS AND PUBLIC WORKS	1120	MECHANIC A	66,445	8/3/2020	
FT	PARKS AND PUBLIC WORKS	3160	REFUSE LABORER	55,961	12/31/2020	
FT	PARKS AND PUBLIC WORKS	3000	CHIEF OF OPERATIONS	1		
FT	PARKS AND PUBLIC WORKS	4001	ADMINISTRATIVE ASSISTANT	43,085	9/26/2019	
FT	PARKS AND PUBLIC WORKS	20001	TREE TRIMMER II	1	7/1/2019	
FT	PARKS AND PUBLIC WORKS	20215	MANAGEMENT ANALYST IV	54,158	10/6/2020	
FT	PARKS AND PUBLIC WORKS	2150	CARETAKER	48,912	12/31/2020	
FT	CITY PLAN	1020	DEPUTY DIRECTOR ZONING	92,521	10/30/2020	
FT	TRANSPORTATION, TRAFFIC & PARKING	180	PARKING METER SUPERVISOR	73,276	4/4/2020	
FT	TRANSPORTATION, TRAFFIC & PARKING	1130	PARKING ENFORCEMENT OFFICER	43,544	4/17/2020	
FT	TRANSPORTATION, TRAFFIC & PARKING	2020	PARKING ENFORCEMENT OFFICER	1	9/4/2016	
FT	TRANSPORTATION, TRAFFIC & PARKING	2040	PARKING ENFORCEMENT OFFICER	1	7/6/2018	
FT	TRANSPORTATION, TRAFFIC & PARKING	20000	TRAFFIC MAINTENANCE WORKER II	1	7/1/2019	
PT	TRANSPORTATION, TRAFFIC & PARKING	PT 13010	PT PARKING ENFORCEMENT OFFICER	18,869	12/14/2019	
PT	TRANSPORTATION, TRAFFIC & PARKING	PT 13011	PT PARKING ENFORCEMENT OFFICER	18,869	11/18/2019	
PT	TRANSPORTATION, TRAFFIC & PARKING	PT 16003	PT PARKING ENFORCEMENT OFFICER	18,869	11/18/2019	
FT	COMMISSION ON EQUAL OPPORTUNITY	20000	UTILIZATION MONITOR	1	7/1/2019	
	FICE OF BUILDING INSPECTION ENFORCEME		ASSISTANT BUILDING INSPECTOR	63,123	11/23/2020	
	FICE OF BUILDING INSPECTION ENFORCEME		ASSISTANT BUILDING PLUMBING INSPECTOR	63,213	7/17/2020	
	FICE OF BUILDING INSPECTION ENFORCEME		ASSISTANT BUILDING PLUMBING INSPECTOR	63,213	10/13/2020	
FT	ECONOMIC DEVELOPMENT	100	DEPUTY ECONOMIC DEV. ADMINISTRATOR	117,373	1/1/2020	
FT	LCI	100	EXECUTIVE DIRECTOR	125,426	10/9/2020	

Agency	BASE SALARY	FT Count	PT Count
LEGISLATĪVE ŠĒRVICES	131,741	2.00	0
MAYORS OFFICE	0	0.00	0
CHIEF ADMINISTRATIVE OFFICE	0	0.00	0
FINANCE	497,978	6.00	1
OFFICE OF ASSESSMENT	100,552	3.00	0
LIBRARY	240,509	4.00	0
PARKS AND RECREATION	0	0.00	0
CITY CLERK	65,580	1.00	0
PUBLIC SAFETY COMMUNICATIONS	336,836	6.00	0
POLICE DEPARTMENT	328,651	8.00	0
FIRE SERVICES	66,227	1.00	0
HEALTH DEPARTMENT	998,538	19.00	0
FAIR RENT	0	0.00	0
ELDERLY SERVICES	0	0.00	0
COMMUNITY SERVICE ADMINISTRATION	150,004	2.00	1
RECREATION AND YOUTH	0	0.00	0
PUBLIC WORKS	0	0.00	0
ENGINEERING	97,477	2.00	0
PARKS AND PUBLIC WORKS	721,094	16.00	0
TRANSPORTATION, TRAFFIC & PARKING	173,430	5.00	3
COMMISSION ON EQUAL OPPORTUNITY	1	1.00	0
OFFICE OF BUILDING INSPECTION ENFORCEMENT	189,549	3.00	0
ECONOMIC DEVELOPMENT	117,373	1.00	0
TOTAL	4,215,540	80	5

<sup>\*\*</sup>The grand total is not the estimated savings for the FY . Savings will vary based on the actual date the position was vacated

Police	Total	Title	Total Value	_
	Count			Commen
	37	Police Officer	\$2,810,631	
\$1.00 vacant positions	16	Police Officer	\$16	
·	5	Police Detective	\$421,100	
	2	Police Captain	\$209,142	
\$1.00 vacant positions	0	Police Captain	\$0	
	5	Police Lieutenant	\$476,280	
	9	Police Sergeant	\$769,185	
	0	Assistant Chief	\$0	
\$1.00 vacant positions	1	Assistant Chief	\$1	
	75	Total Value - Police	\$4,686,355	
	**58 Total budgete	ed vacancies for Police Department (75-17 \$1.00	positions)	
	**The grand total i	is not the estimated savings for the FY . Savings	will vary based on the	
	actual date the po	sition was vacated.		
Fire Dept.	Total	Title	Total Value	Commen
	Count			Commen
	16	Firefighter	\$1,286,144	
\$1.00 vacant positions	0	Firefighter	\$0	
	0	Deputy Chief	\$0	
	0	Asst. Chief Operations	\$0	
	0	Asst. Chief Administration	\$0	
	0	Fire Inspector	\$0	
	0	Fire Captain	\$0	
	1	Drillmaster	\$106,763	
	3	Asst. Drillmaster	\$291,867	
\$1.00 vacant positions	2	Asst. Drillmaster	\$2	
•	6	Fire Lieutenant	\$540,276	
	0	Battalion Chief	\$0	
	1	Fire Marshall	\$119,838	
	0	Deputy Fire Marshall	\$0	
	1	Lead Mechanic Fire	\$69,000	
	1	Management & Policy	\$66,227	
	1	Supervisor EMS	\$106,763	
	32	Total Value - Fire	\$2,586,880	
		ed vacancies for Fire Department (32-2 \$1.00 pos		
		is not the estimated savings for the FY . Savings		
		is not the estimated savings for the FT. Savings is ition was vacated.	vary bassa on the	

### SUMMARY OF TRAVEL FISCAL YEAR 2020-2021 MONTH ENDING; JANUARY 2021

Dept	Fund	Funding Source	Estimated Travel Cost	Employee(s) Traveling	Travel Date	Conference Title	Conference Location	Purpose / Description
201-Police	GF	12011010- 56677	350.00	Sgt. Ronald Ferrante	Jan 1-29, 2021	Basic Supervisory Liability	Online	The program focuses on multiple topics related to the legal standards applicable to supervisors. It is intended to provide new and experienced supervisors with tools to protect themselves and their department from liability.
201-Police	GF	12011010- 56677	390.00	LT Manmeet Colon	January 21- 22, 2021	Peer Support & Mentoring in Law Enforcement	Virtual	Understand the importance of peer support and mentoring before officers are in crisis. Utilize the Mentor-Mentee relationship during the recruiting and probationary process to assess and address long-term risk. Understand how promoting employee wellness and development reduces distress (both on and off-duty) which results in reduced liability for the organization.

## SUMMARY OF GRANTS ACCEPTED BY THE CITY FISCAL YEAR 2020-2021 MONTH ENDING; JANUARY 2021

Name of Grant/Source	Value	Recipient Department	Date Signed	Description of Grant
No Grants				

## Special Fund Expenditure and Revenue Projection Explanation

Please note that expenditure and revenue projections contained in this report are estimates based upon preliminary information received from City Departments and Granting Agencies. Budgets reported for Fiscal Year 2020-2021 may reflect anticipated new awards that have not yet been approved by the funding agency and estimated program income not yet recognized. Funding will become available only after grant agreements have been approved, executed and budget have been entered on the City's financial accounting system, MUNIS.

#### **Deficit Explanation**

The Agencies listed below have significant budget variances that we feel warrant an explanation.

No deficits are projected.

#### **Surplus Explanation**

If a large surplus exists in a special fund, it is usually the result of a multi-year award that is partially
complete. Multi year awards are based on the completion of a project or for the operation of a
particular program that extends beyond the City's fiscal year. Any remaining balances for multiyear awards will available in the following fiscal year or until the grant period has ended.

			{1}	{2}	{3}	{4}	{5}	{6}
			FY 2020-21		FY 2020-21	Expended	FY 2020-21	FY 2020-21
Agency	Fund		BOA	FY 2019-20	Adjusted	Encumbered	Projected	Surplus
Agency	. una		Approved	Carryover	Budget	Year to Date	Expenses	(Deficit)
			Approved		1/31/2021	1/31/2021	6/30/2021	(3) - (5)
131	MAYO	RS OFFICE						(*, (*,
	2034	CONTROLLER'S REVOLVING FUND	20,000	6,869	26,869	0	20,000	6,869
	2192	LEGISLATIVE/DEVELOPMENT&POLICY	177,236	0	177,236	39,750	177,236	0
	2311	OFFICE OF SUSTAINABILITY	111,425	0	111,425	0	92,854	18,571
	MAYO	R'S OFFICE TOTAL	308,661	6,869	315,530	39,750	290,090	25,440
132	CHIEF	ADMINISTRATOR'S OFFICE						
	2029	EMERGENCY MANAGEMENT	65,000	147,427	212,427	52,326	150,000	62,427
	2062	MISC PRIVATE GRANTS	0	6,786	6,786	0	6,786	0
	2063	MISC FEDERAL GRANTS	0	230	230	230	230	0
	2096	MISCELLANEOUS GRANTS	508,987	191,400	700,387	182,634	510,000	190,387
	2133	MISC STATE GRANTS	0	45,835	45,835	0	45,835	0
	2150	HOMELAND SECURITY GRANTS	197,000	387,555	584,555	98,806	584,555	0
		ENERGY EFFICIENCY BLOCK GRANT	0	2,532	2,532	0	2,532	0
		PSEG	500	106,819	107,319	0	107,319	0
		ADMINISTRATIVE OFFICE TOTAL	771,487	888,584	1,660,071	333,995	1,407,256	252,814
137		RTMENT OF FINANCE						
		CONTROLLERS SPECIAL FUND	276,338	0	276,338	272,810	276,338	0
		COMMUNITY DEVEL BLOCK GRANT	497,731	49,205	546,936	261,629	546,936	0
	2930	CARES ACT CDBG-CV	223,639	0	223,639	0	167,729	55,910
		RTMENT OF FINANCE TOTAL	997,708	49,205	1,046,913	534,439	991,003	55,910
152	LIBRA							
	2096	MISCELLANEOUS GRANTS	0	64,115	64,115	39,571	64,115	0
		MISC STATE GRANTS	0	190,035	190,035	0	190,035	0
		RY TOTAL	0	254,150	254,150	39,571	254,150	0
161		CLERK	_					_
	_	MISC STATE GRANTS	0	58,017	58,017	58,017	58,017	0
		CLERK TOTAL	0	58,017	58,017	58,017	58,017	0
162		STRAR OF VOTERS		40.500	40.500	40.500	40.500	
		MISC STATE GRANTS	0	49,500	49,500	49,500	49,500	0
		DEMOCRACY FUND	0	221,113	221,113	62,000	62,000	159,113
200		STRAR OF VOTERS TOTAL	0	270,613	270,613	111,500	111,500	159,113
200		IC SAFETY COMMUNICATIONS	723.541	50.005	775.000	054 445	775.000	
		REGIONAL COMMUNICATIONS IC SAFETY COMMUNICATIONS TOTAL	723,541	52,325	775,866	651,145	775,866	0
201		CE SERVICES	723,341	52,325	775,866	651,145	775,866	U
201		MISC PRIVATE GRANTS	0	12,908	12,908	6,500	12,908	0
		THE HUMANE COMMISSION		25,820	25,820	0,500	25,820	0
		MISCELLANEOUS GRANTS	25,000	25,620	25,820	0	25,820	0
		POLICE APPLICATION FEES	6,965	40,786	47,751	30,000	47,751	0
		HOMELAND SECURITY GRANTS	0,903	7,348	7,348	30,000	7,348	0
		ANIMAL SHELTER	1,241	7,346 77,838	79,079	22,980	25,000	54,079
		POLICE N.H. REGIONAL PROJECT	300,138	11,030	300,138	155,068	300,138	54,079
		POLICE YOUTH ACTIVITIES	300,138	5,881	5,881	155,000	5,881	0
		POLICE EQUIPMENT FUND		25,238	25,238	0	25,238	0
		POLICE EQUIPMENT FOND  POLICE FORFEITED PROP FUND	7,833	175,643	183,475	130,000	183,475	0
		MISC POLICE DEPT GRANTS	7,033	27,232	27,232	130,000	27,232	0
		MISC POLICE DEPT GRANTS MISC POLICE DEPT FEDERAL GRANT		601,242	601,242	207,448	601,242	0
		JUSTICE ASSISTANCE GRANT PROG		299,943	299,943	201,399	299,943	0
		STATE FORFEITURE FUND		3,807	3,807	201,399	3,807	0
		FIRING RANGE RENTAL FEES	10,000	3,000	13,000	0	13,000	0
		COMMUNITY DEVEL BLOCK GRANT	10,000	3,000	13,000	0	13,000	0
		CE SERVICES TOTAL		1,306,964	1,658,140	753,543	1,604,060	54,079
	PULIC	E SERVICES TOTAL	351,176	1,306,964	1,058,140	153,543	1,004,000	54,079

			{1}	{2}	{3}	{4}	{5}	{6}
			FY 2020-21		FY 2020-21	Expended	FY 2020-21	FY 2020-21
Agency	Fund		BOA	FY 2019-20	Adjusted	Encumbered	Projected	Surplus
gocy			Approved	Carryover	Budget	Year to Date	Expenses	(Deficit)
					1/31/2021	1/31/2021	6/30/2021	{3} - {5}
202	FIRE S	SERVICES						,,,,
	2063	MISC FEDERAL GRANTS	0	7,227	7,227	0	7,227	0
	2096	MISCELLANEOUS GRANTS	0	78,144	78,144	67,000	78,144	0
	2108	FIRE APPLICATION FEES	0	5,721	5,721	5,721	5,721	0
	FIRE S	SERVICES TOTAL	0	91,092	91,092	72,721	91,092	0
301	HEAL	TH DEPARTMENT						
	2017	COMMUNITY FOUNDATION	0	33,814	33,814	28,283	33,814	0
	2028	STD CONTROL	116,412	1,435	117,847	2,318	117,847	0
	2038	STATE HEALTH SUBSIDY	139,137	53,506	192,643	72,173	192,643	0
	2040	COMMUNICABLE DISEASE CONTROL	352,777	124,863	477,640	128,163	477,640	0
	2048	HEALTH DEPT GRANTS	45,636	45,939	91,575	20,764	91,575	0
	2062	MISC PRIVATE GRANTS	118,362	6,706	125,068	3,728	125,068	0
	2070	HUD LEAD BASED PAINT	0	5,600,000	5,600,000	73,433	2,500,000	3,100,000
	2084	RYAN WHITE - TITLE I	5,941,067	5,255,767	11,196,834	4,284,703	8,397,625	2,799,208
	2096	MISCELLANEOUS GRANTS	208,508	213,204	421,711	200,007	421,711	0
	2133	MISC STATE GRANTS	579,737	9,910	589,647	41,130	579,737	9,910
	2136	HUD LEAD PAINT REVOLVING FUND	0	248,319	248,319	115,933	125,000	123,319
	2138	BIO TERRORISM GRANTS	45,000	137,532	182,532	29,537	182,532	0
	2160	MUNICIPAL ID PRGORAM	0	4,522	4,522	0	4,522	0
	2193	HEALTH MEDICAL BILLING PROGRAM	284,797	0	284,797	70,905	284,797	0
		COMMUNITY DEVEL BLOCK GRANT	0	183,345	183,345	11,635	183,345	0
		C HEALTH TOTAL	7,831,432	11,918,861	19,750,294	5,082,712	13,717,857	6,032,437
303		RLY SERVICES						
		ORAL CANCER AWARENESS AND PREV	0	348	348	0	0	348
		COMMUNITY DEVEL BLOCK GRANT	47,000	9,840	56,840	24,500	47,000	9,840
		RLY SERVICES TOTAL	47,000	10,188	57,188	24,500	47,000	10,188
308	_	IUNITY SERVICES ADMINISTRATION						
		FOOD STAMP EMPLYMNT & TRAINING	0	46,173	46,173	61	46,173	0
		MISC PRIVATE GRANTS	100,000	80,812	180,812	2,891	180,812	0
		MISC FEDERAL GRANTS	0	61,699	61,699	34,821	61,699	0
		EMERGENCY SOLUTIONS GRANT HUD	329,995	58,718	388,713	316,675	388,713	0
		INNO. HOMELESS INITIATIVE	0	19,366	19,366	0	19,366	0
		HOUSING OPP FOR PERSONS WITH AIDS	1,105,207	99,262	1,204,469	1,204,469	1,204,469	0
		SAGA SUPPORT SERVICES FUND	0	176,388	176,388	5,830	50,000	126,388
		MISCELLANEOUS GRANTS	0	23,003	23,003	10,000	23,003	0
		MISC STATE GRANTS	0	63,005	63,005	5,526	63,005	0
		MUNICIPAL ID PRGORAM	0	82,733	82,733	0	25,000	57,733
	-	PRISON REENTRY PROGRAM	0	1,240	1,240	0	0	1,240
		DIXWELL COMMUNITY HOUSE	150,000	0	150,000	0	150,000	0
		COMMUNITY DEVEL BLOCK GRANT	427,818	10,213	438,031	327,103	427,818	10,213
		CARES ACT CDBG-CV	710,361	0	710,361	162,904	710,361	0
		CARES ACT ESG-CV	2,647,229	0	2,647,229	2,281,938	2,647,229	0
		CARES ACT HOPWA-CV	160,839	0	160,839	160,839	160,839	0
	COMM	IUNITY SERVICES ADMIN TOTAL	5,631,449	722,612	6,354,061	4,513,058	6,158,487	195,574

Agency	Fund	{1} FY 2020-21 BOA Approved	{2} FY 2019-20 Carryover	{3} FY 2020-21 Adjusted Budget 1/31/2021	{4} Expended Encumbered Year to Date 1/31/2021	{5} FY 2020-21 Projected Expenses 6/30/2021	{6} FY 2020-21 Surplus (Deficit) {3} - {5}
309	YOUTH & RECREATION						
	2035 YOUTH SERVICES BUREAU	226,441	3,223	229,664	200,359	229,664	0
	2050 ECONOMIC DEV. REVOLVING FUND	13,348	0	13,348	0	0	13,348
	2100 PARKS SPECIAL RECREATION ACCT	405,215	329,998	735,213	205,427	735,213	0
	2133 MISC STATE GRANTS	200,000	221,928	421,928	22,697	421,928	0
	2153 MAYORS YOUTH INITIATIVE	430,561	315,964	746,524	195,351	746,524	0
	2159 STREET OUTREACH WORKER PROGRAM	200,000	18,846	218,846	0	218,846	0
	2304 YOUTH AT WORK	542,410	0	542,410	394,277	542,410	0
	2925 COMMUNITY DEVEL BLOCK GRANT	252,244	2,559	254,803	252,244	254,803	0
	YOUTH & RECREATION	2,270,219	892,518	3,162,737	1,270,356	3,149,389	13,348
502	ENGINEERING						
	2133 MISC STATE GRANTS	0	698,043	698,043	134,525	698,043	0
	2191 UI STREET LIGHT INCENTIVE	0	129,603	129,603	0	129,603	0
	2925 COMMUNITY DEVEL BLOCK GRANT	50,000	41,424	91,424	91,424	91,424	0
	2927 CDBG-DISASTER RECOVERY	0	6,508	6,508	0	6,508	0
	ENGINEERING TOTAL	50,000	875,577	925,577	225,949	925,577	0
504	PARKS AND PUBLIC WORKS	40.0	0.00.00	<b>7</b>		<b>7.</b>	_
	2044 LIGHTHOUSE CAROUSEL EVENT FUND	124,212	616,165	740,377	43,690	740,377	0
	2100 PARKS SPECIAL RECREATION ACCT	121,358	0	121,358	70,792	121,358	0
	2133 MISC STATE GRANTS	67,411	0	67,411	7,697	67,411	0
700	YOUTH & RECREATION	312,981	616,165	929,146	122,180	929,146	0
702	CITY PLAN 2062 MISC PRIVATE GRANTS	0	34,138	24 120	0	24 120	
	2002 MISC PRIVATE GRANTS  2096 MISCELLANEOUS GRANTS	0	34,136	34,138 0	0	34,138 0	0
	2110 FARMINGTON CANAL LINE	0	6,919,250	6,919,250	1,021,467	3,500,000	3,419,250
	2133 MISC STATE GRANTS	0	1,255,123	1,255,123	880,335	1,255,123	3,419,230
	2140 LONG WHARF PARCELS G AND H	0	46,970	46,970	000,333	46,970	0
	2179 RT 34 RECONSTRUCTION	0	1,245,770	1,245,770	555,668	1,245,770	0
	2185 BOATHOUSE AT CANAL DOCK	0	673,904	673,904	138,550	673,904	
	2189 RT 34 DOWNTOWN CROSSING	0	17,158,735	17,158,735	15,051,558	15,051,558	2,107,177
	2925 COMMUNITY DEVEL BLOCK GRANT	105,777	13,292	119,069	26,035	105,777	13,292
	CITY PLAN TOTAL	105,777	27,347,181	27,452,958	17,673,612	21,913,239	5,539,719
	TRANSPORTATION\TRAFFIC AND PARKING	,	2.,0,.0.	21,102,000	,0.0,0.12	21,010,200	0,000,110
	2062 MISC PRIVATE GRANTS	0	15.000	15,000	15,000	15,000	0
	TRANSPORTATION\TRAFFIC AND PARKING	0	15,000	15,000	15,000	15,000	0
705	COMM. ON EQUAL OPPORTUNITIES	-	,,,,,,,,,,,,,,,,,,,,,,,,,,,,,,,,,,,,,,,	,,,,,,,,,,,,,,,,,,,,,,,,,,,,,,,,,,,,,,,	-,	-,	
	2042 CEO SCHOOL CONSTRUCTION PROG	10,000	12,289	22,289	831	10,000	12,289
	2178 CONSTRUCTION WORKFORCE INIT	0	34,635	34,635	0	0	34,635
	EQUAL OPPORTUNITIES TOTAL	10,000	46,924	56,924	831	10,000	46,924
721	BUILDING INSPECTION AND ENFORCEMENT						
	2303 SPECIAL VENDING DISTRICT FEES	210,531	37,930	248,461	78,221	248,461	0
	PERSONS WITH DISABILITIES TOTAL	210,531	37,930	248,461	78,221	248,461	0
724	ECONOMIC DEVELOPMENT						
	2050 ECONOMIC DEV. REVOLVING FUND	0	60,531	60,531	0	60,531	0
	2062 MISC PRIVATE GRANTS	0	60,130	60,130	0	60,130	0
	2064 RIVER STREET MUNICIPAL DEV PRJ	0	72,959	72,959	72,957	72,959	0
	2133 MISC STATE GRANTS	0	138,360	138,360	6,870	138,360	0
	2139 MID-BLOCK PARKING GARAGE	0	1,040,234	1,040,234	649,037	1,040,234	0
	2155 ECONOMIC DEVELOPMENT MISC REV	55,406	336,314	391,720	375,690	391,720	0
	2165 YNHH HOUSING & ECO DEVELOP	261,991	468,465	730,456	200,000	730,456	0
	2177 SMALL & MINORITY BUSINESS DEV	84,316	0	84,316	33,035	84,316	0
	2181 US EPA BROWNFIELDS CLEAN-UP	200,000	414,626	614,626	103,550	614,626	0
	2189 RT 34 DOWNTOWN CROSSING	0	17,434,917	17,434,917	10,029,287	10,029,287	7,405,630
	2194 SMALL BUSINESS INITIATIVE	201.760	39,654	39,654	3,370	39,654	0
	2925 COMMUNITY DEVEL BLOCK GRANT	381,760	158,119	539,879	167,327	539,879	0
	2927 CDBG-DISASTER RECOVERY	500,000	131,282	131,282	0	131,282	0
	2930 CARES ACT CDBG-CV	500,000	0	500,000	0	500,000	7 405 620
	ECONOMIC DEVELOPMENT TOTAL	1,483,473	20,355,589	21,839,062	11,641,123	14,433,432	7,405,630

			{1}	{2}	{3}	{4}	{5}	{6}
_			FY 2020-21	FY 2019-20	FY 2020-21	Expended	FY 2020-21	FY 2020-21
Agency	Fund		BOA	Carryover	Adjusted	Encumbered	Projected	Surplus
			Approved		Budget	Year to Date	Expenses	(Deficit)
7.47	LINARI E OLEVANII	TI A TIV / C			1/31/2021	1/31/2021	6/30/2021	{3} - {5}
747	LIVABLE CITY INI		440.070	00.070	440.040	000 004	440.040	
	2024 HOUSING A		412,379	29,870	442,249	200,984	442,249	0
		DEV. REVOLVING FUND	0	1,930,184	1,930,184	0	1,930,184	405.000
	2069 HOME - HU	G LOAN REPAYMENT	49,133	131,148	180,282 4,255,505	107	75,000	105,282
	2092 URBAN AC		1,552,940 0	2,702,565		1,582,562 0	2,500,000 5,502	1,755,505 0
	2094 PROPERTY		23,864	5,502 401,025	5,502 424,889	231,121	250,000	174,889
		AL RENTAL LICENSES	464,319	67,804	532,123	182,726	532,123	174,009
		DEVELOPMENT FUND	381,656	1,163,288	1,544,944	585,957	1,000,000	544,944
		SING & ECO DEVELOP	0 0	342,353	342,353	342,353	342,353	044,044
		DABLE HOUSING CONST	0	92,799	92,799	0	92,799	0
	2182 HUD CHALL		0	325	325	0	325	0
		HOUSE ST BOND FUNDS	0	125,000	125,000	0	125,000	0
		HOOD COMMUNITY DEVEL	0	2,647,209	2,647,209	1,091,261	2,647,209	0
		HOOD RENEWAL PROGRAM	0	2,420,000	2,420,000	1,962,000	2,420,000	0
		HOOD COMM IMPROV FUND	0	645,871	645,871	25,370	645,871	0
	2312 HOUSING II	NVESTMENT FUND	25,000	0	25,000	0	25,000	0
	2925 COMMUNIT	Y DEVEL BLOCK GRANT	3,431,661	2,657,390	6,089,051	117,178	6,089,051	0
	2927 CDBG-DISA	STER RECOVERY	0	1,854,878	1,854,878	1,693,085	1,854,878	0
	2930 CARES ACT	CDBG-CV	802,393	0	802,393	52,988	802,393	0
	LIVABLE CITY INIT	TATIVE TOTAL	7,143,346	17,217,213	24,360,558	8,067,694	21,779,938	2,580,620
	GRAND TO	TALS	28,248,781	83,033,574	111,282,355	51,309,914	88,910,560	22,371,795
900	EDUCATION							
		ELOPMENT PROGRAM BOE	1,245,653	0	1,245,653	1,043,630	1,245,653	0
		FORCEMENT RESIST TRAF	1,117,660	0	1,117,660	0	1,117,660	0
	2501 TITLE 1 FEI		55,779	0	55,779	0	55,779	0
	2502 FORD ED. (		90,000	0	90,000	15,096	90,000	0
	2503 ED ADULT I		2,936,457	0	2,936,457	1,728,885	2,936,457	0
	2504 PRESCHOO		7,213,711	0	7,213,711	3,982,161	7,213,711	0
	2505 VOC. ED. R 2508 MODEL LEA		452,369 210,654	0 0	452,369 210,654	290,263 128,244	452,369 210,654	0
		ED ARTS CURRICULUM	1,064,068	0	1,064,068	730,022	1,064,068	0
	2512 LEE H.S. PA		1,364,406	0	1,364,406	1,207,285	1,364,406	0
		CHOOLS ASSISTANCE	5,544,881	0	5,544,881	1,897,089	5,544,881	0
	2518 STATE BILII		489,755	0	489,755	315,456	489,755	0
	2519 CAREER EX		529,992	0	529,992	0	529,992	0
		N FOOD SERVICES	14,868,000	0	14,868,000	11,705,305	14,868,000	0
		DAY KINDERGARTEN	8,735,157	0	8,735,157	7,773,508	8,735,157	0
		OUNDATION GRTS	260,734	0	260,734		260,734	0
	2531 EDUCATION	N CHAPTER I	3,416,517	0	3,416,517	3,416,517	3,416,517	0
	2532 EDUCATION	N HEAD START	6,464,922	0	6,464,922	2,560,219	6,464,922	0
	2534 MEDICAID F	REIMBURSEMENT	202,599	0	202,599	65,750	202,599	0
	2538 MISC. EDUC	CATION GRANTS	16,009	0	16,009	0	16,009	0
	2546 SCHOOL IM	IPROVEMENTS	385,122	0	385,122	245,643	385,122	0
	2547 EDUCATION	N JOBS FUND	18,860,436	0	18,860,436	7,051,338	18,860,436	0
		HOOL EMERGENCY RELIEF	7,860,562	0	7,860,562	6,484,237	7,860,562	0
	2568 ED HEAD S	-	126,006	0	126,006	7,909	126,006	0
	2579 84-85 PRIO		5,892,037	0	5,892,037	3,085,839	5,892,037	0
	2580 JOBS FOR		6,385	0	6,385	0	6,385	0
		Y DEVEL BLOCK GRANT	0	8,500	8,500	0	8,500	0
	EDUCATION SUB-		89,409,870	8,500	89,418,370	53,832,046	89,418,370	0
	GRAND TO	TALS	117,658,651	83,042,074	200,700,725	105,141,961	178,328,930	22,371,795

	UNITORITI						
		{1}	{2}	{3}	{4}	{5} FY 2020-21	{6} Variance
١		FY 2020-21	FY 2019-20	FY 2020-21	EV 0000 04		
Fund	Fund Description	BOA	Carryover	Adjusted	FY 2020-21	Projected	Projected v.
		Approved	, ,	Budget	Reveune	Revenue	Budget
				1/31/2021	1/31/2021	6/30/2021	{3} - {5}
	COMMUNITY FOUNDATION	0	33,814	33,814	0	33,814	0
	FOOD STAMP EMPLYMNT & TRAINING	0	46,173	46,173	0	46,173	0
	HOUSING AUTHORITY	412,379	29,870	442,249	136,195	442,249	0
	STD CONTROL	116,412	1,435	117,847	0	117,847	0
2029	EMERGENCY MANAGEMENT	65,000	147,427	212,427	0	150,000	62,427
2034	CONTROLLER'S REVOLVING FUND	20,000	6,869	26,869	0	20,000	6,869
2035	YOUTH SERVICES BUREAU	226,441	3,223	229,664	29,100	229,664	0
2038	STATE HEALTH SUBSIDY	139,137	53,506	192,643	140,832	192,643	0
2040	COMMUNICABLE DISEASE CONTROL	352,777	124,863	477,640	11,364	477,640	0
2042	CEO SCHOOL CONSTRUCTION PROG	10,000	12,289	22,289	0	10,000	12,289
2044	LIGHTHOUSE CAROUSEL EVENT FUND	124,212	616,165	740,377	5,332	740,377	0
2048	HEALTH DEPT GRANTS	45,636	45,939	91,575	0	91,575	0
2050	ECONOMIC DEV. REVOLVING FUND	13,348	1,990,715	2,004,063	0	1,990,715	13,348
2060	INFILL UDAG LOAN REPAYMENT	49,133	131,148	180,282	26,074	75,000	105,282
2062	MISC PRIVATE GRANTS	218,362	216,480	434,842	0	434,842	0
2063	MISC FEDERAL GRANTS	0	69,155	69,155	0	69,155	0
	RIVER STREET MUNICIPAL DEV PRJ	0	72,959	72,959	0	72,959	0
	EMERGENCY SOLUTIONS GRANT HUD	329,995	58,718	388,713	0	388,713	0
	INNO. HOMELESS INITIATIVE	0	19,366	19,366	0	19,366	0
	HOME - HUD	1,552,940	2,702,565	4,255,505	677,441	2,500,000	1,755,505
	HUD LEAD BASED PAINT	0	5,600,000	5,600,000	0	2,500,000	3,100,000
	HOUSING OPP FOR PERSONS WITH AIDS	1,105,207	99,262	1,204,469	0	1,204,469	0,100,000
	RYAN WHITE - TITLE I	5,941,067	5,255,767	11,196,834	2,543,874	8,397,625	2,799,208
	THE HUMANE COMMISSION	0,011,007	25,820	25,820	2,010,071	25,820	2,700,200
	CHILD DEVELOPMENT PROGRAM BOE	1,245,653	0	1,245,653	419,824	1,245,653	ا م
	URBAN ACT	0	5,502	5,502	5	5,502	١
	PROPERTY MANAGEMENT	23,864	401,025	424,889	59,514	250,000	174,889
	SAGA SUPPORT SERVICES FUND	23,804	176,388	176,388	169	50,000	126,388
	MISCELLANEOUS GRANTS	742,495	570,145	1,312,639	93,984	1,122,252	190,387
	PARKS SPECIAL RECREATION ACCT	· ·	329,998		29,562	856,571	190,367
		526,573	· ·	856,571			0
	FIRE APPLICATION FEES	0	5,721	5,721	0	5,721	2 440 250
	FARMINGTON CANAL LINE	0	6,919,250	6,919,250	0	3,500,000	3,419,250
	MISC STATE GRANTS	847,148	2,729,754	3,576,903	824,989	3,566,992	9,910
	POLICE APPLICATION FEES	6,965	40,786	47,751	6,965	47,751	0
	HUD LEAD PAINT REVOLVING FUND	0	248,319	248,319	0	125,000	123,319
	BIO TERRORISM GRANTS	45,000	137,532	182,532	0	182,532	0
	MID-BLOCK PARKING GARAGE	0	1,040,234	1,040,234	0	1,040,234	0
	LONG WHARF PARCELS G AND H	0	46,970	46,970	0	46,970	0
	CONTROLLERS SPECIAL FUND	276,338	0	276,338	216,046	276,338	0
	RESIDENTIAL RENTAL LICENSES	464,319	67,804	532,123	107,770	532,123	0
	HOMELAND SECURITY GRANTS	197,000	394,903	591,903	0	591,903	0
	HOUSING DEVELOPMENT FUND	381,656	1,163,288	1,544,944	401,871	1,000,000	544,944
	DEMOCRACY FUND	0	221,113	221,113	0	62,000	159,113
	MAYORS YOUTH INITIATIVE	430,561	315,964	746,524	353,000	746,524	0
	ECONOMIC DEVELOPMENT MISC REV	55,406	336,314	391,720	127,614	391,720	0
	STREET OUTREACH WORKER PROGRAM	200,000	18,846	218,846	200,000	218,846	0
	MUNICIPAL ID PRGORAM	0	87,255	87,255	83	29,522	57,733
	CHILDREN'S TRUST FUND	0	0	0	0	0	0
	YNHH HOUSING & ECO DEVELOP	261,991	810,818	1,072,809	0	1,072,809	0
	LCI AFFORDABLE HOUSING CONST	0	92,799	92,799	100,000	92,799	0
	PRISON REENTRY PROGRAM	0	1,240	1,240	0	0	1,240
	ENERGY EFFICIENCY BLOCK GRANT	0	2,532	2,532	0	2,532	0
2177	SMALL & MINORITY BUSINESS DEV	84,316	0	84,316	0	84,316	0

	JANUARI								
		{1}	{2}	{3}	{4}	{5}	{6}		
		FY 2020-21	FY 2019-20	FY 2020-21		FY 2020-21	Variance		
Fund	Fund Description	BOA	Carryover	Adjusted	FY 2020-21	Projected	Projected v.		
		Approved	Carryover	Budget	Reveune	Revenue	Budget		
				1/31/2021	1/31/2021	6/30/2021	{3} - {5}		
	CONSTRUCTION WORKFORCE INIT	0	34,635	34,635	0	0	34,635		
	RT 34 RECONSTRUCTION	0	1,245,770	1,245,770	0	1,245,770	0		
2180	PSEG	500	106,819	107,319	103	107,319	0		
2181	US EPA BROWNFIELDS CLEAN-UP	200,000	414,626	614,626	0	614,626	0		
2182	HUD CHALLENGE GRANT	0	325	325	0	325	0		
2185	BOATHOUSE AT CANAL DOCK	0	673,904	673,904	0	673,904	0		
2189	RT 34 DOWNTOWN CROSSING	0	34,593,651	34,593,651	2,425,206	25,080,845	9,512,806		
2191	UI STREET LIGHT INCENTIVE	0	129,603	129,603	0	129,603	0		
2192	LEGISLATIVE/DEVELOPMENT&POLICY	177,236	0	177,236	0	177,236	0		
2193	HEALTH MEDICAL BILLING PROGRAM	284,797	0	284,797	4,408	284,797	0		
2194	SMALL BUSINESS INITIATIVE	0	39,654	39,654	0	39,654	0		
2195	DIXWELL Q HOUSE ST BOND FUNDS	0	125,000	125,000	0	125,000	0		
2197	NEIGHBORHOOD COMMUNITY DEVEL	0	2,647,209	2,647,209	200,000	2,647,209	0		
2198	BYRNE CRIMINAL JUSTICE INNOV	0	0	0	0	0	0		
2199	NEIGHBORHOOD RENEWAL PROGRAM	0	2,420,000	2,420,000	1,599,500	2,420,000	0		
2213	ANIMAL SHELTER	1,241	77,838	79,079	4,006	25,000	54,079		
2214	POLICE N.H. REGIONAL PROJECT	300,138	0	300,138	226,045	300,138	0		
2216	POLICE YOUTH ACTIVITIES	0	5,881	5,881	0	5,881	0		
2217	POLICE EQUIPMENT FUND	0	25,238	25,238	2,898	25,238	0		
	POLICE FORFEITED PROP FUND	7,833	175,643	183,475	9,085	183,475	0		
	REGIONAL COMMUNICATIONS	723,541	52,325	775,866	542,656	775,866	0		
	MISC POLICE DEPT GRANTS	0	27,232	27,232	27,232	27,232	0		
	MISC POLICE DEPT FEDERAL GRANT	0	601,242	601,242	0	601,242	0		
	JUSTICE ASSISTANCE GRANT PROG	0	299,943	299,943	13	299,943	0		
	STATE FORFEITURE FUND	0	3,807	3,807	0	3,807	0		
	ORAL CANCER AWARENESS AND PREV	0	348	348	0	0	348		
	SECOND CHANCE GRANT	0	0	0	422	0	0		
	SPECIAL VENDING DISTRICT FEES	210,531	37,930	248,461	94,420	248,461	0		
	YOUTH AT WORK	542,410	0.,555	542,410	542,410	542,410	0		
	NEIGHBORHOOD COMM IMPROV FUND	0	645,871	645,871	0	645,871	0		
	RESERVE FOR LITIGATION	0	0.0,07	0	0	0.10,07.1	0		
	FIRING RANGE RENTAL FEES	10,000	3,000	13,000	3,000	13,000	0		
	DIXWELL COMMUNITY HOUSE	150,000	0,000	150,000	150,000	150,000	0		
	OFFICE OF SUSTAINABILITY	111,425	0	111,425	0	92,854	18,571		
	HOUSING INVESTMENT FUND	25,000	0	25,000	0	25,000	0		
	ED LAW ENFORCEMENT RESIST TRAF	1,117,660	0	1,117,660	0	1,117,660	0		
	TITLE 1 FEDERAL	55,779	0	55,779	14,760	55,779	0		
	FORD ED. GRANT	90,000	0	90,000	45,000	90,000	0		
	ED ADULT BASIC CASH	2,936,457	0	2,936,457	1,879,041	2,936,457	0		
	PRESCHOOL HANDICAPPED	7,213,711	0	7,213,711	58,848	7,213,711	0		
	VOC. ED. REVOLVING FUND	452,369	0	452,369	0	452,369	0		
	MODEL LEARN. DISABILITES	210,654	0	210,654	340,181	210,654	0		
	INTEGRATED ARTS CURRICULUM	1,064,068	0	1,064,068	251,670	1,064,068	0		
	LEE H.S. PARENTING			1,364,406	336,149	1,364,406	0		
		1,364,406	0				0		
	MAGNET SCHOOLS ASSISTANCE	5,544,881	0	5,544,881	1,141,026 0	5,544,881	0		
	STATE BILINGUAL ED	489,755	_	489,755	~	489,755	-		
	CAREER EXPLORATION	529,992	0	529,992	132,498	529,992	0		
	EDUCATION FOOD SERVICES	14,868,000	0	14,868,000	3,047,616	14,868,000	0		
	EXTENDED DAY KINDERGARTEN	8,735,157	0	8,735,157	4,752,707	8,735,157	0		
	PRIVATE FOUNDATION GRTS	260,734	0	260,734	28,057	260,734	0		
	EDUCATION CHAPTER I	3,416,517	0	3,416,517	2,439,099	3,416,517	0		
	EDUCATION HEAD START	6,464,922	0	6,464,922	2,291,257	6,464,922	0		
2534	MEDICAID REIMBURSEMENT	202,599	0 0 of 61	202,599	4,899	202,599	0		

Fund	Fund Description	{1} FY 2020-21 BOA Approved	{2} FY 2019-20 Carryover	{3} FY 2020-21 Adjusted Budget 1/31/2021	{4} FY 2020-21 Reveune 1/31/2021	{5} FY 2020-21 Projected Revenue 6/30/2021	{6} Variance Projected v. Budget {3} - {5}
2538	MISC. EDUCATION GRANTS	16,009	0	16,009	0	16,009	0
2546	SCHOOL IMPROVEMENTS	385,122	0	385,122	0	385,122	0
2547	EDUCATION JOBS FUND	18,860,436	0	18,860,436	4,679,487	18,860,436	0
2550	CARES SCHOOL EMERGENCY RELIEF	7,860,562	0	7,860,562	1,353,290	7,860,562	0
2568	ED HEAD START - USDA	126,006	0	126,006	60,998	126,006	0
2579	84-85 PRIORITY SCHOOLS	5,892,037	0	5,892,037	1,608,320	5,892,037	0
2580	JOBS FOR CT YOUTH	6,385	0	6,385	0	6,385	0
2925	COMMUNITY DEVEL BLOCK GRANT	5,193,991	3,133,886	8,327,877	539,656	8,294,532	33,345
2927	CDBG-DISASTER RECOVERY	0	1,992,668	1,992,668	283,036	1,992,668	0
2930	CARES ACT CDBG-CV	2,236,393	0	2,236,393	35,575	2,180,483	55,910
2931	CARES ACT ESG-CV	2,647,229	0	2,647,229	0	2,647,229	0
2932	CARES ACT HOPWA-CV	160,839	0	160,839	0	160,839	0
	TOTAL	117,658,651	83,042,074	200,700,725	37,666,181	178,328,930	22,371,795

## FY 2020-2021 CAPITAL PROJECT REPORT MONTH ENDING; JANUARY 2021

The City of New Haven, BOA approved budget for FY 2019-20 includes a Two-Year capital bonding plan. The overall amount approved is \$70,700,000. Revised Budget is due to re-designations of previous capital funds added to fiscal year 2020 as approved by the Board of Alders.

AGENCY	PROJECT DESCRIPTION	ORIGINAL BUDGET	REVISED BUDGET	YTD EXPENSES + OPEN PO'S	PROJECTED EXPENDITURES AS OF JUNE 30, 2021	
CAO / M&B	ROLLING STOCK	\$6,400,000	\$6,224,062	\$3,132,262	\$6,224,062	
OFFICE OF TECHNOLOGY	INFO. TECHNOLOGY SOFTWARE	\$200,000	\$200,000	\$185,153	\$200,000	
OFFICE OF TECHNOLOGY	INFORMATION TECHNOLOGY NETWORK	\$200,000	\$200,000	\$52,893	\$200,000	
OFFICE OF TECHNOLOGY	INFO. TECHNOLOGY INITIATIVES	\$2,800,000	\$2,500,000	\$1,634,922	\$2,500,000	
OFFICE OF TECHNOLOGY	POLICE TECHNOLOGY	\$200,000	\$200,000	\$147,283	\$200,000	
OFFICE OF TECHNOLOGY	FIRE TECHNOLOGY	\$200,000	\$200,000	\$179,757	\$200,000	
OFFICE OF TECHNOLOGY	IT FACILITY RENOVATION	\$300,000	\$300,000	\$3,000	\$300,000	
OFFICE OF TECHNOLOGY	CITY-WIDE DIGITIZATION	\$200,000	\$224,785	\$90,858	\$224,785	
OFFICE OF TECHNOLOGY	LIBRARY TECHNOLOGY & COMMUNICA	\$400,000	\$400,000	\$225,439	\$400,000	
OFFICE OF TECHNOLOGY	TT&P COMMUNICATIONS &IT EQUIPM	\$400,000	\$400,000	\$4,000	\$400,000	
PUBLIC LIBRARY	LIBRARY IMPROVEMENTS	\$1,200,000	\$1,200,000	\$988,028	\$1,200,000	
PARKS DEPARTMENT	INFRASTRUCTURE IMPROVEMENTS	\$1,400,000	\$1,400,000	\$635,922	\$1,400,000	
PARKS DEPARTMENT	GENERAL PARK IMPROVEMENTS	\$950,000	\$950,000	\$279,635	\$950,000	
PARKS DEPARTMENT	LIGHTHOUSE PARK MASTER IMPROVE	\$1,700,000	\$1,700,000	\$40,000	\$1,700,000	
PARKS DEPARTMENT	TREES	\$1,500,000	\$1,500,000	\$1,426,030	\$1,500,000	
PARKS DEPARTMENT	CITY PARK LIGHTING	\$100,000	\$100,000	\$1,000	\$100,000	
POLICE SERVICE	POLICE RADIOS	\$1,800,000	\$1,800,000	\$1,273,530	\$1,800,000	
POLICE SERVICE	POLICE EQUIPMENT	\$750,000	\$1,102,294	\$646,822	\$1,102,294	
POLICE SERVICE	POLICE BODY CAMERAS	\$50,000	\$50,000	\$500	\$50,000	
POLICE SERVICE	ANIMAL SHELTER, GARAGE&SUBSTAT	\$150,000	\$150,000	\$6,102	\$150,000	
POLICE SERVICE	POLICE GARAGE REPAIR	\$0	\$205,978	\$0	\$205,978	

## FY 2020-2021 CAPITAL PROJECT REPORT MONTH ENDING; JANUARY 2021

The City of New Haven, BOA approved budget for FY 2019-20 includes a Two-Year capital bonding plan. The overall amount approved is \$70,700,000. Revised Budget is due to re-designations of previous capital funds added to fiscal year 2020 as approved by the Board of Alders.

AGENCY	PROJECT DESCRIPTION	ORIGINAL BUDGET	REVISED BUDGET	YTD EXPENSES + OPEN PO'S	PROJECTED EXPENDITURES AS OF JUNE 30, 2021	
FIRE SERVICE	FIRE FIGHTER PROTECTIVE EQUIPM	\$450,000	\$450,000	\$450,000	\$450,000	
FIRE SERVICE	RESCUE & SAFETY EQUIPMENT	\$275,000	\$275,000	\$152,665	\$275,000	
FIRE SERVICE	EMERGENCY MEDICAL EQUIPMENT	\$200,000	\$200,000	\$9,383	\$200,000	
FIRE SERVICE	FIRE EQUIPMENT LIFT	\$200,000	\$200,000	\$74,854	\$200,000	
PUBLIC WORKS	BRIDGES UPGRADES & REHABILITAT	\$450,000	\$450,000	\$311,397	\$450,000	
PUBLIC WORKS	FACILITY REPAIR	\$1,000,000	\$1,000,000	\$59,387	\$1,000,000	
PUBLIC WORKS	SIDEWALK CONSTRUCTION & REHABI	\$500,000	\$500,000	\$226,345	\$500,000	
PUBLIC WORKS	PAVEMENT MANAGEMENT & INSTRUCT	\$4,000,000	\$4,000,000	\$799,403	\$4,000,000	
PUBLIC WORKS	REFUSE & RECYCLING	\$400,000	\$400,000	\$5,500	\$400,000	
PUBLIC WORKS	ENVIRONMENT MITIGATION	\$150,000	\$150,000	\$74,625	\$150,000	
ENGINEERING	STREET RECONSTRUCTION	\$1,600,000	\$1,600,000	\$572,727	\$1,600,000	
ENGINEERING	SIDEWALK RECONSTRUCTION	\$6,450,000	\$6,450,000	\$3,829,458	\$6,450,000	
ENGINEERING	BRIDGES	\$1,700,000	\$1,700,000	\$210,654	\$1,700,000	
ENGINEERING	STREET LIGHTS	\$125,000	\$125,000	\$61,950	\$125,000	
ENGINEERING	FACILITY REHABILITATION/REPA IR	\$1,600,000	\$1,510,861	\$746,558	\$1,510,861	
ENGINEERING	GOVERNMENT CENTER	\$500,000	\$500,000	\$177,972	\$500,000	
ENGINEERING	GENERAL STORM	\$700,000	\$700,000	\$207,227	\$700,000	
ENGINEERING	FLOOD AND EROSION	\$900,000	\$900,000	\$151,450	\$900,000	
ENGINEERING	GOFFE STREET ARMORY	\$200,000	\$200,000	\$112,192	\$200,000	
CITY PLAN	COASTAL AREA IMPROVEMENTS	\$900,000	\$900,000	\$166,906	\$900,000	
CITY PLAN	ON-CALL PLANNING	\$275,000	\$275,000	\$115,471	\$275,000	

# FY 2020-2021 CAPITAL PROJECT REPORT MONTH ENDING; JANUARY 2021

The City of New Haven, BOA approved budget for FY 2019-20 includes a Two-Year capital bonding plan. The overall amount approved is \$70,700,000. Revised Budget is due to re-designations of previous capital funds added to fiscal year 2020 as approved by the Board of Alders.

AGENCY	PROJECT DESCRIPTION	ORIGINAL BUDGET	REVISED BUDGET	YTD EXPENSES + OPEN PO'S	PROJECTED EXPENDITURES AS OF JUNE 30, 2021	
CITY PLAN	ROUTE 34 EAST	\$125,000	\$125,000	\$1,250	\$125,000	
CITY PLAN	WAY FINDING SIGN SYSTEM	\$50,000	\$50,000	\$500	\$50,000	
CITY PLAN	FARMINGTON CANAL GREEWAY	\$150,000	\$150,000	\$1,500	\$150,000	
TWEED/N H AIRPORT	TWEED NEW HAVEN AIRPORT	\$1,700,000	\$1,700,000	\$862,958	\$1,700,000	
TRAFFIC & PARKING	TRAFFIC SIGNAL MAINTENANCE	\$550,000	\$550,000	\$157,648	\$550,000	
TRAFFIC & PARKING	PARKING METER MAINTENANCE	\$200,000	\$200,000	\$193,453	\$200,000	
TRAFFIC & PARKING	TRAFFIC SIGNAL & PAVEMENT MARK	\$150,000	\$150,000	\$1,500	\$150,000	
TRAFFIC & PARKING	TRANSPORTATION ENHANCEMENTS	\$400,000	\$400,000	\$319,730	\$400,000	
TRAFFIC & PARKING	PLANNING AND ENGINEERING SERVI	\$300,000	\$300,000	\$75,523	\$300,000	
TRAFFIC & PARKING	STREET LIGHT MAINTENANCE	\$250,000	\$250,000	\$44,138	\$250,000	
TRAFFIC & PARKING	VISION ZERO PROJECTS	\$100,000	\$100,000	\$16,000	\$100,000	
TRAFFIC & PARKING	LOCAL TRANSIT INFRASTRUCTURE I	\$100,000	\$100,000	\$1,000	\$100,000	
TRAFFIC & PARKING	SAFE ROUTES TO SCHOOL	\$100,000	\$100,000	\$1,000	\$100,000	
BLDG INSPEC & ENFORC	DEMOLITION	\$700,000	\$700,000	\$526,962	\$700,000	
ECONOMIC DEVELOPMENT	LAND AND BUILDING BANK	\$700,000	\$700,000	\$258,582	\$700,000	
ECONOMIC DEVELOPMENT	COMMERCIAL INDUSTRIAL SITE DEV	\$850,000	\$850,000	\$511,663	\$850,000	
ECONOMIC DEVELOPMENT	FACADES	\$600,000	\$600,000	\$6,000	\$600,000	
ECONOMIC DEVELOPMENT	PRE CAPITAL FEASIBILTY	\$150,000	\$150,000	\$29,741	\$150,000	
ECONOMIC DEVELOPMENT	SMALL BUSINESS PUBLIC MARKET	\$200,000	\$200,000	\$2,000	\$200,000	
ECONOMIC DEVELOPMENT	COMMUNITY FOOD SYSTEMS HUB	\$200,000	\$200,000	\$98,617	\$200,000	
LIVABLE CTY INITAT	NEIGHBRHD COMMERCIAL PUB.IMPRO	\$675,000	\$675,000	\$560,339	\$675,000	

# FY 2020-2021 CAPITAL PROJECT REPORT MONTH ENDING; JANUARY 2021

The City of New Haven, BOA approved budget for FY 2019-20 includes a Two-Year capital bonding plan. The overall amount approved is \$70,700,000. Revised Budget is due to re-designations of previous capital funds added to fiscal year 2020 as approved by the Board of Alders.

AGENCY	PROJECT DESCRIPTION	ORIGINAL BUDGET	REVISED BUDGET	YTD EXPENSES + OPEN PO'S	PROJECTED EXPENDITURES AS OF JUNE 30, 2021	
LIVABLE CTY INITAT	NEIGHBORHOOD HOUSING ASSISTANC	\$1,200,000	\$1,200,000	\$1,051,914	\$1,200,000	
LIVABLE CTY INITAT	PROPERTY MANAGEMENT	\$100,000	\$100,000	\$1,000	\$100,000	
LIVABLE CTY INITAT	RESIDENTIAL REHABILITATION	\$650,000	\$650,000	\$96,500	\$650,000	
LIVABLE CTY INITAT	HOUSING DEVELOPEMENT	\$2,000,000	\$2,100,000	\$1,096,800	\$2,100,000	
LIVABLE CTY INITAT	PUBLIC IMPROVEMENT	\$200,000	\$200,000	\$2,000	\$200,000	
LIVABLE CTY INITAT	ACQUISITION	\$950,000	\$950,000	\$343,379	\$950,000	
LIVABLE CTY INITAT	DOWN PAYMENT AND CLOSING COST	\$100,000	\$100,000	\$100,000	\$100,000	
LIVABLE CTY INITAT	EERAP	\$175,000	\$175,000	\$111,003	\$175,000	
EDUCATION	GENERAL IMPROVEMENTS	\$3,000,000	\$3,140,806	\$2,899,729	\$3,140,806	
EDUCATION	LIFE SAFETY	\$600,000	\$600,000	\$485,000	\$600,000	
EDUCATION	HVAC REPAIRS & REPLACEMENTS	\$1,300,000	\$1,300,000	\$1,202,617	\$1,300,000	
EDUCATION	ENERGY PERFORMANCE ENHANCEMENT	\$2,400,000	\$2,400,000	\$289,495	\$2,400,000	
EDUCATION	INFORMATION, TECHN OLOGY & COMPU	\$2,900,000	\$2,900,000	\$2,110,535	\$2,900,000	
EDUCATION	CUSTODIAL EQUIPMENT	\$300,000	\$300,000	\$291,489	\$300,000	
EDUCATION	INTERIOR AND EXTERIOR PAINTING	\$350,000	\$350,000	\$127,820	\$350,000	
EDUCATION	ASBESTOS ENVIRONMENTAL	\$200,000	\$200,000	\$35,474	\$200,000	
EDUCATION	SCHOOL ACCREDITATION	\$100,000	\$100,000	\$1,000	\$100,000	
EDUCATION	FLOOR TILE	\$150,000	\$150,000	\$121,691	\$150,000	
EDUCATION	CAFETERIA PROGRAM & EQUIPMENT	\$200,000	\$200,000	\$11,353	\$200,000	
EDUCATION	PROFESSIONAL SERVICES	\$100,000	\$100,000	\$39,200	\$100,000	
EDUCATION	PAVING FENCING & SITE IMPROVEM	\$200,000	\$200,000	\$154,250	\$200,000	

# FY 2020-2021 CAPITAL PROJECT REPORT MONTH ENDING; JANUARY 2021

The City of New Haven, BOA approved budget for FY 2019-20 includes a Two-Year capital bonding plan. The overall amount approved is \$70,700,000. Revised Budget is due to re-designations of previous capital funds added to fiscal year 2020 as approved by the Board of Alders.

AGENCY	PROJECT DESCRIPTION	ORIGINAL BUDGET	REVISED BUDGET	YTD EXPENSES + OPEN PO'S	PROJECTED EXPENDITURES AS OF JUNE 30, 2021
EDUCATION	LT MAINTENANCE STEWARDSHIP	\$1,800,000	\$1,800,000	\$245,193	\$1,800,000
ASSESSORS OFFICE	REVALUATION	\$0	\$0	\$0	\$0
ENGINEERING	CLIMATE CHANGE/SUSTAINABILI TY	\$0	\$0	\$0	\$0
GRAN	D TOTAL	\$70,700,000	\$70,958,786	\$33,956,807	\$70,958,786

## SUMMARY OF BUDGET TRANSFERS FISCAL YEAR 2020-2021 MONTH ENDING; JANUARY 2021

Department	Transfer No.	Amount	Line: From	Line -Desc	Line: To	Line Desc	Reason	COMMENT
No transfers								

# SELF INSURANCE FUND & FOOD SERVICE & OPEB PROJECTION FISCAL YEAR 2020-2021

**MONTH ENDING; JANUARY 2021** 

### **SELF INFURANCE FUND**

	(1)	(2)	(3)	(4)	(5)	(6)	(7)	(8)
	Actual	Actual	Actual	Actual	Actual	Actual	Un-Audited	YTD
	FY 13-14	FY 14-15	FY 15-16	FY 16-17	FY 17-18	FY 18-19	FY 19-20	FY 20-21
<u>EXPENDITURES</u>								
FISCAL YEAR EXPENDITUES	\$3,050,081	\$1,192,561	\$1,733,945	\$2,316,245	\$2,608,586	\$4,054,192	\$3,085,364	\$784,230
RICCI CASE	\$0	\$0	\$0	\$0	\$0	\$0	\$0	\$0
LEWIS SETTLMENT	\$0	\$0	\$0	\$0	\$9,500,000	\$0	\$0	\$0
AUDITOR ADJUSTMENT (CASE RESERVE)	(\$710,000)	(\$567,833)	\$10,000	\$1,041,500	\$0	\$0	\$0	\$0
EXPENDITURE TOTALS	\$2,340,081	\$624,728	\$1,743,945	\$3,357,745	\$12,108,586	\$4,054,192	\$3,085,364	\$784,230
REVENUE								
GENERAL FUND 49109	\$2,400,000	\$2,400,000	\$1,750,763	\$2,326,245	\$2,612,000	\$4,291,100	\$3,085,458	\$784,230
BOND PROCEEDS RICCI	\$0	\$6,207,335	\$0	\$0	\$0	\$0	\$0	\$0
BOND PROCEEDS LEWIS 49119	\$0	\$0	\$0	\$0	\$9,500,000	\$0	\$0	\$0
OTHER REVENUE	\$0	\$0	\$0	\$0	\$0	\$0	\$0	\$0
MISC - 49119	\$0	\$0	\$0	\$0	\$0	\$0	\$250	\$0
TOTAL REVENUE	\$2,400,000	\$8,607,335	\$1,750,763	\$2,326,245	\$12,112,000	\$4,291,100	\$3,085,708	\$784,230
EXPENDITURES VS REVENUES OPERATING RESULT SURPLUS /( DEFICIT)	\$59,919	\$7,982,607	\$6,817	(\$1,031,500)	\$3,414	\$236,908	\$344	\$0
TRANSFERS IN/ OUT	\$0	\$0	\$0	\$0	\$0	\$0	\$0	\$0
AUDITOR ADJUSTMENT	\$0	\$0	\$0	\$0	\$0	\$0	\$0	\$0
T RESULTS [OPERATING RESULTS + TRANSFERS IN/OU	\$59,919	\$7,982,607	\$6,817	(\$1,031,500)	\$3,414	\$236,908	\$344	\$0

	Fund Balance	\$1,816,214	\$1,844,669	\$1,822,280	\$1,826,249	\$1,960,583	\$1,984,896	\$1,695,729	\$1,984,896
T RESULTS [OPERATING RESU	LTS + TRANSFERS IN/OU	\$3,096	\$28,455	(\$22,389)	\$3,970	\$134,334	\$24,313	(\$289,166)	\$0
	TRANSFERS IN/ OUT AUDITOR ADJUSTMENT	\$0 \$0	\$0 \$0						
EXPENDITURES VS REVENU	ES OPERATING RESULT SURPLUS /( DEFICIT)	\$3,096	\$28,455	(\$22,389)	\$3,970	\$134,334	\$24,313	(\$289,166)	\$0
<u> </u>	EXPENDITURES REVENUES	\$11,761,659 \$11,764,755	\$13,943,504 \$13,971,959	\$15,021,987 \$14,999,598	\$14,721,178 \$14,725,148	\$14,477,468 \$14,611,801	\$15,109,462 \$15,133,775	\$12,876,182 \$12,587,016	\$14,868,000 \$14,868,000
EXPENDITURES		(1) <b>Actual</b> FY 13-14	(2) <b>Actual</b> FY 14-15	(3) <b>Actual</b> FY 15-16	(4) <b>Actual</b> FY 16-17	(5) <b>Actual</b> FY 17-18	(6) <b>Actual</b> FY 18-19	(7) <b>Un-Audited</b> FY 19-20	(8) <b>Projected</b> FY 20-21

## **OPEB CONTRIBUTION BY UNION**

	(1)	(2)	(3)	(4)	(5)	(6)	(7)	(8)
	Actual	Actual	Actual	Actual	Actual	Actual	<b>Un-Audited</b>	YTD
BARGAINING UNIT	Prior to FY 15	FY 14-15	FY 15-16	FY 16-17	FY 17-18	FY 18-19	FY 19-20	FY 20-21
CITY OF NEW HAVEN	\$490,000	\$15,000	\$15,000	\$405,000	\$405,000	\$405,000	\$405,000	\$405,000
POLICE OPEB	\$0	\$207,904	\$261,890	\$342,034	\$348,354	\$326,273	\$323,050	\$202,106
LOCAL 1303-NURSES	\$0	\$0	\$0	\$0	\$4,783	\$15,720	\$27,321	\$11,817
LOCAL 424	\$0	\$0	\$0	\$0	\$6,277	\$19,718	\$31,746	\$17,957
LOCAL 71	\$0	\$0	\$0	\$0	\$4,871	\$16,970	\$28,523	\$15,310
LOCAL 884 CLERICAL	\$0	\$0	\$0	\$0	\$33,672	\$115,266	\$202,221	\$108,447
LOCAL 3144-SUPERVISORY/PROFESSIONAL	\$0	\$0	\$0	\$0	\$796	\$159,780	\$249,315	\$142,000
EXECUTIVE MANAGEMENT	\$0	\$0	\$0	\$0	\$0	\$25,058	\$49,251	\$31,797
LOCAL 1303-CORP COUNSEL	\$0	\$0	\$0	\$0	\$0	\$5,462	\$13,495	\$8,182

# WORKERS' COMPENSATION PROGRAM MONTH ENDING; JANUARY 2021

	{2}	{3}	{4}	{5}	{6}	{7}	{8}	{9}	{10}		
	Actual	Actual (unaudited)	Projected	+/-							
	FY 12-13	FY 13-14	FY 14-15	FY 15-16	FY 16-17	FY 17-18	FY 18-19	FY 19-20	FY 20-21	FY 21 VS 20	_
JULY	\$946,468	\$1,129,736	\$649,824	\$718,014	\$730,569	\$1,142,049	\$899,509	\$860,148	\$688,001	(\$172,147)	Α
AUGUST	\$1,133,002	\$831,654	\$1,014,736	\$970,294	\$1,401,920	\$789,938	\$816,853	\$971,080	\$964,468	(\$6,612)	Α
SEPTEMBER	\$562,313	\$742,218	\$800,874	\$598,974	\$443,281	\$726,793	\$595,347	\$753,053	\$280,960	(\$472,094)	Α
OCTOBER	\$808,580	\$534,472	\$416,831	\$511,307	\$824,325	\$750,642	\$822,304	\$783,058	\$411,170	(\$371,888)	Α
NOVEMBER	\$549,577	\$666,435	\$628,838	\$665,912	\$375,237	\$587,318	\$624,371	\$613,092	\$673,878	\$60,786	Α
DECEMBER	\$941,236	\$864,476	\$823,006	\$567,658	\$783,243	\$879,823	\$1,082,317	\$701,555	\$650,114	(\$51,441)	Α
JANUARY	\$684,292	\$330,809	\$569,009	\$495,286	\$515,823	\$765,260	\$668,137	\$544,292	\$659,940	\$115,648	Α
FEBRUARY	\$716,782	\$591,586	\$561,888	\$677,261	\$636,636	\$810,332	\$604,929	\$573,248	\$573,248	\$0	Р
MARCH	\$656,975	\$501,841	\$732,305	\$431,458	\$614,304	\$881,966	\$555,170	\$772,729	\$772,729	\$0	Р
APRIL	\$879,552	\$683,577	\$558,549	\$659,015	\$536,820	\$765,735	\$899,599	\$439,076	\$439,076	\$0	Р
MAY	\$709,180	\$583,852	\$620,719	\$784,329	\$719,467	\$670,594	\$628,303	\$441,270	\$441,270	\$0	Р
JUNE	\$714,901	\$692,755	\$740,458	\$689,926	\$561,021	\$541,334	\$863,627	\$934,412	\$934,412	\$0	Р
SUB- TOTAL EXPENSES	\$9,302,858	\$8,153,409	\$8,117,037	\$7,769,434	\$8,142,645	\$9,311,784	\$9,060,465	\$8,387,012	\$7,489,266	(\$897,746)	
GENERAL FUND	\$7,970,000	\$6,900,000	\$7,351,872	\$7,000,000	\$7,188,600	\$8,364,250	\$8,094,788	\$7,555,000	\$6,789,266	(\$765,734)	ļ
RECOVERY REVENUE 49103	\$251,122	\$585,394	\$233,920	\$134,933	\$301,096	\$392,943	\$480,273	\$192,000	\$200,000	\$8,000	
SPECIAL FUND REVENUE 49132	\$495,239	\$492,298	\$533,026	\$562,638	\$608,188	\$557,537	\$520,158	\$493,962	\$500,000	\$6,038	
BOE & CAT. CASES 49143	\$560,140	\$158,268	\$12,289	\$11,270	\$11,762	\$4,849	\$0	\$0	\$0	\$0	
MISC - 49119	\$22,597	\$27,329	\$14,403	\$132,211	\$32,999	\$0	\$0	\$0	\$0	\$0	
SUB - TOTAL REVENUE	\$9,299,098	\$8,163,289	\$8,145,509	\$7,841,052	\$8,142,646	\$9,319,579	\$9,095,219	\$8,240,962	\$7,489,266		
IET RESULT OPERATING RESULT	(\$3,760)	\$9,880	\$28,473	\$71,618	\$0	\$7,795	\$34,754	(\$146,051)	\$0		
Fund Balance	\$31,677	\$41,557	\$70,030	\$141,648	\$141,648	\$149,443	\$176,402	\$3,392	\$176,402		

	{2}	{3}	{4}	{5}	{6}	{7}	{8}	{9}	{10}	
	Actual	Actual	Actual	Actual	Actual	Actual	YTD	YTD	YTD	+/-
	FY 12-13	FY 13-14	FY 14-15	FY 15-16	FY 16-17	FY 17-18	FY 18-19	FY 19-20	FY 20-21	FY 21 VS FY 20
JULY	\$946,468	\$1,129,736	\$649,824	\$718,014	\$730,569	\$1,142,049	\$899,509	\$860,148	\$688,001	(172,147)
AUGUST	\$1,133,002	\$831,654	\$1,014,736	\$970,294	\$1,401,920	\$789,938	\$816,853	\$971,080	\$964,468	(6,612)
SEPTEMBER	\$562,313	\$742,218	\$800,874	\$598,974	\$443,281	\$726,793	\$595,347	\$753,053	\$280,960	(472,094)
OCTOBER	\$808,580	\$534,472	\$416,831	\$511,307	\$824,325	\$750,642	\$822,304	\$783,058	\$411,170	(371,888)
NOVEMBER	\$549,577	\$666,435	\$628,838	\$665,912	\$375,237	\$589,318	\$624,371	\$613,092	\$673,878	60,786
DECEMBER	\$941,236	\$864,476	\$823,006	\$567,658	\$783,243	\$879,823	\$1,082,317	\$701,555	\$650,114	(51,441)
JANUARY	\$684,292	\$330,809	\$569,009	\$495,286	\$515,823	\$765,260	\$668,137	\$544,292	\$659,940	115,648
TOTAL	\$5,625,468	\$5,099,799	\$4,903,118	\$4,527,445	\$5,074,399	\$5,643,824	\$5,508,837	\$5,226,278	\$4,328,531	(897,746)
										-18%

# MEDICAL BENEFIT EXPENDITURES MONTH ENDING; JANUARY 2021

<del></del>		ORTH ERDING	, JANUAR I ZU	<b>-</b> ·		1	1
	FY 16-17	FY 17-18	FY 18-19	FY 19-20	FY 20-21	\$ FY21vs20	% (FY21vs20)
	EXPENDITURES	EXPENDITURES	EXPENDITURES	EXPENDITURES	EXPENDITURES	+/-	+/-
JULY	\$8,201,044	\$10,308,556	\$9,429,533	\$11,307,372	\$7,994,782	(\$3,312,590)	-29.3%
AUGUST	\$9,510,346	\$12,336,346	\$9,781,396	\$8,441,614	\$8,348,410	(\$93,205)	-1.1%
SEPTEMBER	\$8,900,208	\$10,146,679	\$9,895,920	\$9,816,603	\$8,946,441	(\$870,162)	-8.9%
OCTOBER	\$8,813,497	\$8,311,334	\$10,521,272	\$10,127,093	\$9,254,409	(\$872,683)	-8.6%
NOVEMBER	\$8,881,752	\$8,665,701	\$8,335,004	\$9,043,651	\$8,640,393	(\$403,259)	-4.5%
DECEMBER	\$9,198,598	\$10,263,572	\$10,238,038	\$9,046,133	\$9,580,332	\$534,199	5.9%
JANUARY	\$8,081,068	\$9,098,088	\$9,034,024	\$7,879,448	\$5,270,599	(\$2,608,849)	-33.1%
FEBRUARY	\$8,561,789	\$8,965,754	\$8,917,456	\$7,389,496	\$12,500,000	\$5,110,504	69.2%
MARCH	\$9,604,359	\$10,070,762	\$9,485,962	\$10,880,686	\$11,751,142	\$870,456	8.0%
APRIL	\$8,898,002	\$9,867,325	\$9,122,088	\$6,462,887	\$6,979,918	\$517,031	8.0%
MAY	\$9,741,884	\$9,836,260	\$9,883,008	\$7,912,391	\$8,545,382	\$632,991	8.0%
JUNE	\$10,525,226	\$8,859,888	\$8,977,494	\$8,117,040	\$8,766,404	\$649,364	8.0%
SUB TOTAL EXPENDITURES	\$108,917,773	\$116,730,265	\$113,621,196	\$106,424,415	\$106,578,212	\$153,797	0%
Plus: Cafeteria Workers premium to Unite Here	\$1,941,776	\$1,973,451	\$1,937,488	\$1,870,470	\$2,000,000	\$129,530	6.9%
Plus: Health Savings accounts contributions	\$652,513	\$972,281	\$1,471,122	\$1,807,825	\$2,000,000	\$192,175	10.6%
Plus: Prior Year Expenses	\$0	\$0	\$0	\$0	\$0	\$0	0.0%
	\$111,512,061	\$119,675,997	\$117,029,805	\$110,102,710	\$110,578,212	\$475,501	
Plus: Life Insurance plus: Mercer Medicare Parts D	\$1,036,368	\$1,057,156	\$1,074,489	\$1,185,167	\$1,100,000	(\$85,167)	-7.19% 0.00%
Plus: Gallagher Inc.	\$98,000	\$98,000	\$98,000	\$99,619	\$98,000	(\$1,619)	-1.63%
Plus: Employee Wellness Program	\$334,734	\$300,000	\$309,000	\$318,300	\$318,300	\$0	0.00%
Plus : Incurred but not reported (IBNR) Plus: McGLADREY RE-ENROLLMENT	\$1,694,800	\$0	(\$70,300) \$0	\$0 \$0	\$0	\$0 \$0	0.00% 0.00%
Plus: One Time Payment(s)	\$0	\$0	\$0	\$0	\$0	\$0	0.00%
Plus: Other Contractual Services	\$0	\$0	\$22,839	\$0	\$0	\$0	0.00%
Plus: Other Adjustments	\$0	\$0	\$0	\$0	\$0	\$0	0.00%
Plus: Medical Benefits Opt out program - Teachers	\$142,500	\$139,000	\$122,000	\$107,500	\$106,000	(\$1,500)	-1.40%
Plus: Misc Expenses	\$0	\$0	\$0	\$0	\$150,000	\$150,000	100.00%
Plus: Personnel Cost	\$0	\$0	\$11,272	\$68,364	\$80,000	\$11,636	17.0%
PLUS: - Food service	\$0	\$0	\$0	\$0	\$0	\$0	
plus: Other	\$0	\$0	\$0	\$0	\$0	\$0	
TOTAL EXPENDITURES - MEDICAL SELF	**	**	**	**	**		
INSURANCE FUND	\$114,818,463 7.49%	\$121,270,154 5.62%	\$118,597,105 -2.20%	\$111,881,661 -5.66%	\$112,430,512 0.49%	\$548,851	0.49%

## MEDICAL BENEFIT EXPENDITURES MONTH ENDING; JANUARY 2021 MEDICAL BENEFITS

REVENUE

_		1127	110_				
	FY 16-17 REVENUE	FY 17-18 REVENUE	FY 18-19 REVENUE	FY 19-20 REVENUE	FY 20-21 REVENUE	\$ +/-	% INCREASE
L	-						
JULY	\$707,429	(\$307,613)	\$1,044,877	\$696,239	\$871,426	\$175,187	25.2%
AUGUST SEPTEMBER	\$1,042,932 \$2,467,095	\$1,377,651 \$2,570,551	\$1,536,492 \$2,306,954	\$1,650,650 \$2,239,504	\$1,156,824 \$2,537,767	(\$493,826) \$298,263	-29.9% 13.3%
OCTOBER	\$2,467,095 \$2,337,193	\$2,831,457	\$2,306,954 \$2,715,887	\$2,239,504 \$2,631,563	\$3,023,880	\$392.317	14.9%
NOVEMBER	\$3,041,584	\$2,175,448	\$3,216,816	\$3,663,323	\$2,298,838	(\$1,364,485)	-37.2%
DECEMBER	\$3,176,658	\$3,158,826	\$2,269,588	\$2,171,487	\$2,951,431	\$779,944	35.9%
JANUARY	\$2,571,151	\$2,290,725	\$2,955,085	\$2,672,033	\$2,089,577	(\$582,455)	-21.8%
FEBRUARY	\$2,552,084	\$2,916,457	\$2,379,587	\$2,680,371	\$2,680,371	\$0	0.0%
MARCH	\$3,436,339	\$2,432,704	\$3,261,962	\$2,177,166	\$2,177,166	\$0	0.0%
APRIL	\$2,283,799	\$3,199,691	\$2,268,806	\$2,776,129	\$2,776,129	\$0	0.0%
MAY	\$2,293,265	\$2,448,047	\$3,580,540	\$3,265,471	\$3,265,471	\$0	0.0%
JUNE _	\$4,417,387	\$4,396,470	\$4,191,448	\$3,144,220	\$3,144,220	\$0	0.0%
TOTAL NON GENERAL FUND REVENUE	\$30,326,916	\$29,490,413	\$31,728,041	\$29,768,153	\$28,973,099	(\$795,055)	-2.7%
MEDICARE PT D	\$0	\$0	\$0	\$0	\$0		
PLUS: GF LIFE INSURANCE CONTRIBUTION	\$730,000	\$730,000	\$730,000	\$730,000	\$730,000		
PLUS MEDICARE PART D	\$0	\$0	\$0	\$0	\$0		
PLUS: RETENTION SETTLEMNT	\$0	\$0	\$0	\$0	\$0		
PLUS; PRESCRIPTION REBATE	\$3,263,100	\$3,233,517	\$3,131,316	\$0	\$3,000,000		
PLUS: STOP LOSS	\$0	\$1,755,460	\$0	\$0	\$0		
PLUS :INTER-DISTRICT: BOE	\$0	\$0	\$0	\$0	\$0		
PLUS :TRANSFERS	(\$283,958)	\$753,751	\$0	\$0	\$0		
OUTSIDE REVENUE SUB-TOTAL	\$34,036,059	\$35,963,141	\$35,589,357	\$30,498,153	\$32,703,099		
GENERAL FUND	\$72,668,210	\$77,438,210	\$84,338,200	\$83,681,253	\$81,668,210		
TOTAL REVENUES - MEDICAL SELF INSURANCE							
FUND	\$106,704,269	\$113,401,351	\$119,927,557	\$114,179,406	\$114,371,309		
	\$0	\$0	\$0	(\$0)	\$0		
PROJECTED OPERATING SURPLUS/(DEFICIT)*	(\$8,114,195)	(\$7,868,803)	\$1,330,452	\$2,297,745	\$1,940,797		
,	, , , ,						
TRANSFER IN/OUT/REFUNDING SAVINGS AUDITOR ADJUSTMENTS	\$0 <b>\$7,990,150</b>	\$9,000,000	\$0 \$0	\$0 \$0	\$0 \$0		
NET TOTAL OPERATING (INCLUDING TRANSFEF	(\$124,045)	\$1,131,197	\$1,330,452	\$2,297,745	\$1,940,797		
PREVIOUS YEARS FUND BALANCE	(\$5,428,848)	(\$5,552,583)	(\$4,421,386)	(\$3,090,934)	(\$793,189)		
	, ,				(, , ,		
NEW FUND BALANCE (NET RESULT + PREVIOUS YEARS FUND BALANC	(\$5,552,892) CE)	(\$4,421,386)	(\$3,090,934)	(\$793,189)	\$1,147,608		

# LARGE CLAIMS OVER \$250,000 - FY 17 to FY 21 MONTH ENDING; JANUARY 2021

	FY 17 MEDICAL	FY 18 MEDICAL	FY 19 MEDICAL	FY 20 MEDICAL	FY 21 MEDICAL
	>\$250K	> \$250k	> \$250k	> \$250k	> \$250k
July-January					
	\$467,181	\$1,019,329	\$639,055	\$676,997	\$823,958
	\$417,054	\$790,027	\$462,771	\$539,843	\$436,285
	\$414,737	\$742,720	\$439,848	\$576,827	\$427,250
	\$365,328	\$663,344	\$388,043	\$563,593	\$417,695
	\$330,760	\$584,406	\$384,174	\$265,414	\$408,450
	\$318,892	\$401,699	\$234,780	\$449,257	\$374,172
	\$317,670	\$349,142	\$357,373	\$443,344	\$330,309
	\$313,401	\$340,838	\$324,288	\$390,255	\$306,532
	\$267,847	\$339,995	\$322,778	\$341,326	\$288,681
	\$278,271	\$325,704	\$298,789	\$354,861	\$283,507
	\$269,976	\$321,819	\$297,303	\$332,019	\$281,844
	\$267,940	\$318,776	293489.36	\$334,502	\$279,308
	\$257,532	\$287,509	\$283,986	\$329,880	\$271,960
	\$253,688	\$253,824	\$279,445	\$265,293	\$265,507
	\$254,329	\$256,939	\$270,350	\$271,332	\$258,258
		\$256,310	\$212,153	\$262,225	
			\$263,867		
			\$252,151		
TOTAL	\$4,794,607	\$7,252,379	\$6,004,643	\$6,396,968	\$5,453,716
COUNT	15	16	18	16	15
AVG	\$319,640	\$453,274	\$333,591	\$399,810	\$363,581



## CITY OF NEW HAVEN

#### JUSTIN ELICKER, MAYOR

165 Church Street New Haven, Connecticut 06510 T: 203.946.8200 F: 203.946.7683 www.CityofNewHaven.com



# NOTICE OF MATTER TO BE SUBMITTED TO THE BOARD OF ALDERS

		TO:	Alder Darryl Brackeen	ı, Jr.
		<u>Ward</u>	# 20	
March	3, 2021			
From:	Department/Office Person(s)	Office of the Marian Anders	Mayor son/Aicha Woods	_
	1 CISON(S)	Taijan Anders	Oli/Alcha Woods	
	to inform you that the followi	· ·	•	
Connec	of The REAPPOINTMENT of cticut 06515 to the City Plannine final approval of the Honor	ing Commissio	on. This appointment wo	ould become effective
De	emocrat			
Re	epublican			
X	Jnaffiliated/Green			
1.	Departments are responsible titem	for sending this	s form to the Alderperso	on(s) affected by the

to the Legislative Services Office for the Board of Alders agenda.

3. The date entry must be completed with the date this form was sent the alderperson(s).

2. This form must be sent (or delivered) directly to the alderperson(s) **before** it is submitted

4. Copies to: Alder(s); sponsoring department; attached to



## CITY OF NEW HAVEN

#### JUSTIN ELICKER, MAYOR

165 Church Street New Haven, Connecticut 06510 T: 203.946.8200 F: 203.946.7683 www.CityofNewHaven.com



March 3, 2021

Honorable Board of Alders City of New Haven 165 Church Street New Haven, CT 06510

Dear President Walker-Myers:

Pursuant to the authority vested in me by per Section 177, Article XXXI of the City Charter Revised 11/2013, Section 8-5 of the CT General Statutes, I hereby submit for your Honorable Board's approval the name of Mr. Ernest Pagan of 135 Lowin Avenue, New Haven, Connecticut 06515 for reappointment to the City Planning Commission. This appointment would become effective upon your Honorable Board's approval and expire on February 1, 2025.

I thank you for your kind consideration of this matter and ask for your prompt approval of the same.

Very truly yours,

Justin Elicker Mayor

Copies to: Aicha Woods, City Plan Department

Nathaniel Hougrand, City Plan Department

Maya Vardi, City Plan Department

Michael Smart, City Clerk

## CHECK LIST FOR ALDERMANIC SUBMISSIONS

x Cover Letter x Resolutions/ Orders/ Ordinances x Prior Notification Form x Fiscal Impact Statement - Should include Supporting Documentation (if applicable x Disk or E-mailed Cover letter & Order  IN ADDITION IF A GRAN Notice of Intent Grant Summary Executive Summary (not longer than 5	ole) VT:		
Date Submitted:	March 3, 2021		
Meeting Submitted For:	March 15, 2021		
Regular or Suspension Agenda:	Regular		
Submitted By:	Chief Otoniel Reyes		
Title of Legislation:  RESOLUTION OF THE BOARD OF ALDERS OF THE CITY OF NEW HAVEN AUTHORIZING THE DEPARTMENT OF POLICE SERVICE TO ACCEPT A DONATION OF UP TO \$35,000.00 FROM DEMAND ZERO TO PURCHASE RESOURCES FOR THE INVESTIGATIVE SERVICES UNIT, INCLUDING BUY/INFORMANT MONEY, EXTERNAL HARD DRIVES FOR FILE STORAGE, AND EVIDENCE SECURITY BAGS; AND TO PURCHASE FOOD AND VETERINARY SERVICES FOR PATROL/NARCOTICS K9S.			
Comments:			
Coordinator's Signature:			
Controller's Signature (if grant):	E H		
Mayor's Office Signature:	1		

Call 946-7670 with any questions.



# NEW HAVEN DEPARTMENT OF POLICE SERVICE

One Union Avenue • New Haven • Connecticut • 06519



Otoniel Reyes Chief of Police Justin Elicker Mayor

March 3, 2021

The Honorable Tyisha Walker-Myers President, Board of Alders City of New Haven 165 Church Street New Haven, CT 06510

Dear Alder President Walker-Myers,

In accordance with the Order of the Board of Aldermen authorizing the Mayor to apply for and accept all grants on behalf of the City of New Haven, passed October 17, 1994, I am respectfully writing to advise the Honorable Board that the Department of Police Service would like to accept up to \$35,000.00 from Demand Zero to purchase buy/informant money, external hard drives for file storage, and evidence security bags for the Investigative Services Unit with narcotics and related cases, and to purchase food and veterinary services for our patrol/narcotics dogs Farley and Bruce.

Demand Zero is a group of community organizers on a mission to combat the opioid crisis by targeting the trade of illegal and lethal drugs in New Haven. Demand Zero conducted a fundraiser in June that raised funds to purchase K9s Farley and Bruce.

Dr. Mehul Dalal, Community Services Administrator, stated that "there are many, many more overdoses that are occurring" since the pandemic began, adding that the most common drug involved in overdoses in New Haven is heroin, with "fentanyl and fentanyl-like products that are most involved in fatal overdoses." Funds for drug investigations are critical at this time as our usual funding source for undercover and narcotics operations, asset forfeiture, has dropped significantly. Asset forfeiture funds pay for buy/informant money and undercover vehicle rentals. Funds are apportioned based on the number of officers involved in a case. Due to Covid-19, officer involvement in cases has been limited and the courts have been shut down so cases are not being heard. We don't know when this situation will change.

Thank you for your consideration in this matter. Please contact me at (203) 946-6333 if you have any further questions.

Otoniel Reyes

Sincerely,

Interim Chief of Police

RESOLUTION OF THE BOARD OF ALDERS OF THE CITY OF NEW HAVEN AUTHORIZING THE DEPARTMENT OF POLICE SERVICE TO ACCEPT A DONATION OF UP TO \$35,000.00 FROM DEMAND ZERO TO PURCHASE RESOURCES FOR THE INVESTIGATIVE SERVICES UNIT, INCLUDING BUY/INFORMANT MONEY, EXTERNAL HARD DRIVES FOR FILE STORAGE, AND EVIDENCE SECURITY BAGS; AND TO PURCHASE FOOD AND VETERINARY SERVICES FOR PATROL/NARCOTICS K9S.

WHEREAS, the City of New Haven through its Department of Police Service (NHPD) seeks to promote community policing strategies that maintain public safety; and

WHEREAS, Demand Zero is a group of community organizers committed to combatting the opioid crisis by targeting drug trafficking in New Haven; and

WHEREAS, Demand Zero seeks to assist the NHPD's efforts to stop drug trafficking by donating up to \$35,000.00 for buy/informant money, several external hard drives for file storage, evidence security bags, and food and veterinary services for patrol/narcotics K9s; and

WHEREAS, the NHPD is grateful for this gift; and

NOW, THEREFORE BE IT RESOLVED THAT the Board of Alders of the City of New Haven supports resources that benefit the NHPD; and

BE IT FURTHER RESOLVED THAT the Board of Alders of the City of New Haven authorizes the Mayor to accept this gift of up to \$35,000.00 from Demand Zero.

## **PRIOR NOTIFICATION FORM**

# NOTICE OF MATTER TO BE SUBMITTED TO THE BOARD OF ALDERS

TO (list applicable aldermen/women): ALL				
			WARD#	
DA	TE:	March 3, 2021		
FRO	OM:	Department/Office Person	Police Chief Otoniel Reyes Telephone 946-6333	
This is to inform you that the following matter affecting your ward(s) will be submitted to the Board of Aldermen in the near future:				
RESOLUTION OF THE BOARD OF ALDERS OF THE CITY OF NEW HAVEN AUTHORIZING THE DEPARTMENT OF POLICE SERVICE TO ACCEPT A DONATION OF UP TO \$35,000.00 FROM DEMAND ZERO TO PURCHASE RESOURCES FOR THE INVESTIGATIVE SERVICES UNIT, INCLUDING BUY/INFORMANT MONEY, EXTERNAL HARD DRIVES FOR FILE STORAGE, AND EVIDENCE SECURITY BAGS; AND TO PURCHASE FOOD AND VETERINARY SERVICES FOR PATROL/NARCOTICS K9S.				
Check one if this an appointment to a commission  Democrat				
Republican				
Unaffiliated/Independent/Other				
INSTRUCTIONS TO DEPARTMENTS				
1.	Departme	ents are responsible for se	ending this form to the alderperson(s) affected by the item.	
2.			ed) directly to the alderperson(s) <b>before</b> it is submitted to the Board of Aldermen agenda.	
3.	The date	entry must be completed	with the date this form was sent the alderperson(s).	

Copies to: alderperson(s); sponsoring department; attached to submission to Board of Aldermen.

### FISCAL IMPACT STATEMENT

DATE:	3/3/2021			
FROM (Dept.): CONTACT:	POLICE CHIEF OTONIEL REYES	PHONE 203-946-6333		
	SUBMISSION ITEM (Title of Legislation):			
THE DEPARTMENT OF THE DEPARTMENT OF THE PROPERTY OF THE PROPER	IE BOARD OF ALDERS OF THE CITY O OF POLICE SERVICE TO ACCEPT A DO RO TO PURCHASE RESOURCES FOR TH BUY/INFORMANT MONEY, EXTERNAL DENCE SECURITY BAGS; AND TO PUR ROL/NARCOTICS K9S.	ONATION OF UP TO \$35,000.00 HE INVESTIGATIVE SERVICES L HARD DRIVES FOR FILE		
	ribe in as much detail as possible both per al, capital or special funds; and source of tose.			
	GENERAL SPECIAL BO	CAPITAL/LINE ITEM/DEPT/ACT/OBJ ND CODE		
A. Personnel				
1. Initial start up				
2. One-time				
3. Annual				
B. Non-personnel				
1. Initial start up				
<ul><li>2. One-time</li><li>3. Annual</li></ul>	\$35,000.00	Buy money—56699 Equipment—54411 K9 items56694		
List Revenues: Will type	I this item result in any revenues for the C.	ity? If Yes, please list amount and		
NO X YES				
1. One-time	X			
2. Annual				

Other Comments:

## **CHECK LIST FOR ALDERMANIC SUBMISSIONS**

Х	Cover Letter			
X	Resolutions/ Orders/ Ordinances			
Х	Prior Notification Form			
Х	Fiscal Impact Statement - Should include comprehensive budget			
Х	Supporting Docume		,	
Х	Disk or E-mailed Co		der	
	IN ADDITIO	N, IF A GRANT:		
Χ	Notice of Intent			
Х	Grant Summary			
	Executive Summary	(not longer tha	an 5 pages without an explanation)	
Date Submitted:			March 12th, 2021	
Me	eting Submitted For:		May 6th, 2021	
Reg	ular or Suspension A	Agenda:	Regular	
Sub	mitted By:		Emergency Management	
Titl	e of Legislation:		OF THE BOARD OF ALDERS OF THE CITY OF NEW	
===	c or regionation.	_	ORIZING THE MAYOR OF THE CITY OF NEW	
			JBMIT AN APPLICATION TO FEDERAL	
			MANAGEMENT AGENCY/FIRE PREVENTION AND	
		•	95238.10 WITH A 10% MATCH OF \$4,761.90 TO P-YEAR-OLD FIRE EDUCATION TRAILER WITH A	
			ND TO ACCEPT SUCH FUNDS IF OFFERED AND TO	
		•	DOCUMENTS AND CONTRACTS AS NECESSARY.	
		EXECUTE XEE	DOCCINENTS AND CONTINUES AS INCICES AND IN	
Cor	nments:			
Coordinator's Signature:				
Controller's Signature (if grant):				
Ma	Mayor's Office Signature:			



CITY OF NEW HAVEN
JUSTIN ELICKER
MAYOR

CITY HALL

SCOTT D. JACKSON

CHIEF ADMINISTRATIVE OFFICER

165 CHURCH ST. New Haven, CT 06510 (203) 946-7900 FAX (203) 946-7911

March 12th, 2021

Honorable Tyisha Walker-Myers President, Board of Alders 165 Church Street New Haven, CT 06510

Dear President Walker-Myers,

On behalf of the Office of Emergency Management, I am submitting for your consideration and approval a resolution giving the Mayor of New Haven permission to apply for and accept the 2020 FEMA Fire Prevention and Safety Grant. We respectfully request your honorable board's approval.

This grant, if awarded and accepted, would provide the City with a much-needed fire education trailer.

With the 2020 Fire Prevention and Safety Grant, we hope to receive federal funding of \$95,238.10 to replace the 22-year-old, well worn, fire education trailer which is currently unusable and in disrepair. The replacement trailer would be utilized throughout New Haven to educate residents and students on the importance of fire safety and what to do in the event of a fire. With the current uptick in residential fires in New Haven, this funding to purchase a new educational trailer could not come at a better time.

If awarded, there is a 10% match of \$4,761.90. This will be covered by the New Haven Fire Department's Capital Budget. We thank you for your continued support of New Haven's Emergency Responders during this challenging time.

Sincerely

Rick Fontana, Director of Emergency Management

www.cityofnewhaven.com

NEW HAVEN IT ALL HAPPENS HERE

RESOLUTION OF THE BOARD OF ALDERS OF THE CITY OF NEW HAVEN AUTHORIZING THE MAYOR OF THE CITY OF NEW HAVEN TO SUBMIT AN APPLICATION TO FEDERAL EMERGENCY MANAGEMENT AGENCY/FIRE PREVENTION AND SAFETY FOR \$95238.10 WITH A 10% MATCH OF \$4,761.90 TO REPLACE A 22-YEAR-OLD FIRE EDUCATION TRAILER WITH A NEW ONE; AND TO ACCEPT SUCH FUNDS IF OFFERED AND TO EXECUTE ALL DOCUMENTS AND CONTRACTS AS NECESSARY.

WHEREAS, the City of New Haven through its Department of Fire Services is responsible for containing and extinguishing fires for the 20 square miles within the boundaries of the City of New Haven; and

WHEREAS, the FEDERAL EMERGENCY MANAGEMENT AGENCY (FEMA)/Fire Prevention and Safety Grant (FP&S) program intends to enhance the safety of the public and firefighters with respect to fire and fire-related hazards by assisting fire prevention programs; and

WHEREAS, the Fire Department is seeking alternate methods of funding and partnerships to alleviate the burden on the taxpayer; and

WHEREAS, the Fire Department is requesting funds from FEMA to purchase a fire public education trailer to replace a 22-year old, well worn, trailer; and

NOW, THEREFORE BE IT RESOLVED THAT the Board of Alders of the City of New Haven support efforts to provide and enhance public safety for its firefighters and its community by ensuring that equipment is well maintained and serviced.

#### **NOTICE OF INTENT**

NOTIFICATION TO THE BOARD OF ALDERS REGARDING PROPOSED GRANT AND CONTRACT APPLICATIONS TO BE MADE BY THE CITY OF NEW HAVEN DURING THE PERIOD: FY21-22

PROGRAM NAME: 2020 Fire Prevention and Safety

(x) New () Continuation

FEDERAL FUNDING LEVEL AVAILABLE TO PROJECT: \$95,238.10

FUNDING SOURCE: FEMA

#### **PURPOSE OF PROGRAM:**

The FP&S (Fire Prevention and Safety) program intends to enhance the safety of the public and firefighters with respect to fire and fire-related hazards by assisting fire prevention programs and supporting firefighter health and safety research and development. Grant funds are available in two activities: Fire Prevention and Safety Activity and Research and Development Activity.

#### **BRIEF SUMMARY OF CITY'S PROPOSAL:**

RESOLUTION OF THE BOARD OF ALDERS OF THE CITY OF NEW HAVEN AUTHORIZING THE MAYOR OF THE CITY OF NEW HAVEN TO SUBMIT AN APPLICATION TO FEDERAL EMERGENCY MANAGEMENT AGENCY/FIRE PREVENTION AND SAFETY FOR \$95238.10 WITH A 10% MATCH OF \$4,761.90 TO REPLACE A 22-YEAR-OLD FIRE EDUCATION TRAILER WITH A NEW ONE; AND TO ACCEPT SUCH FUNDS IF OFFERED AND TO EXECUTE ALL DOCUMENTS AND CONTRACTS AS NECESSARY.

MATCH REQUIREMENT FROM GENERAL FUND (if any): \$4,761.90

PROPOSED SOURCE OF MATCH: NHFD Capital Budget

ALLOWABLE INDIRECT COST: N/A

NAME OF DEPARTMENT SUBMITTING APPLICATION: Office of Emergency Management

NAME OF CONTACT PERSON: Rick Fontana, Director of Emergency Management

DATE: March 12<sup>th</sup>, 2021

## **FISCAL IMPACT STATEMENT**

FROM (Dept.):	3/12/21		
, , ,	Emergency Management		
CONTACT:	Rick Fontana	PHONE:	946-8224
SUBMISSION ITEM	1 (Title of Legislation):		
RESOLUTION OF THE	E BOARD OF ALDERS OF THE CITY OF NEW	/ HAVEN AUTHORIZING T	HE MAYOR OF THE
CITY OF NEW HAVEN	N TO SUBMIT AN APPLICATION TO FEDERA	AL EMERGENCY MANAGE	MENT AGENCY/FIR
	AFETY FOR \$95238.10 WITH A 10% MATC		
	AILER WITH A NEW ONE; AND TO ACCEPT	SUCH FUNDS IF OFFERE	D AND TO EXECUTE
ALL DOCUMENTS AN	ND CONTRACTS AS NECESSARY.		
List Cost:			
A. Personnel			
1. Initial start u	JD .		
2. One-time			
3. Annual			
B. Non-personnel			
1. Initial start u	qı		
2. One-time			
(Federal Funds	s)		
\$95,238.10			
(City match)			
\$4,761.90			
\$4,761.90 Total			
. ,	<b></b>		

## **PRIOR NOTIFICATION FORM**

# NOTICE OF MATTER TO BE SUBMITTED TO THE BOARD OF ALDERS

TO : ALL Alders					
DAT	ГЕ:	March 12th, 2020			
FRC	DM:	Department/Office	Office of Emergency	Management	
		Contact:	Rick Fontana	Phone	946-8224
This is to inform you that the following matter affecting your ward(s) will be submitted to the Board of Alders in the near future:					
RESOLUTION OF THE BOARD OF ALDERS OF THE CITY OF NEW HAVEN AUTHORIZING THE MAYOR OF THE CITY OF NEW HAVEN TO SUBMIT AN APPLICATION TO FEDERAL EMERGENCY MANAGEMENT AGENCY/FIRE PREVENTION AND SAFETY FOR \$95238.10 WITH A 10% MATCH OF \$4,761.90 TO REPLACE A 22-YEAR-OLD FIRE EDUCATION TRAILER WITH A NEW ONE; AND TO ACCEPT SUCH FUNDS IF OFFERED AND TO EXECUTE ALL DOCUMENTS AND CONTRACTS AS NECESSARY.					
Check one if this an appointment to a commission  Democrat					
Republican					
Unaffiliated/Independent/Other					
INSTRUCTIONS TO DEPARTMENTS					
1.	Departr item.	nents are responsible for	sending this form to t	:he alder(s) affeo	cted by the
2.		m must be sent (or delive egislative Services Office	•		s submitted
3.	The dat alderpe	e entry must be completerson(s).	ed with the date this f	orm was sent th	e

4. Copies to: alder(s); sponsoring department; attached to submission to Board of

Alders.

Chairman Antunes and Mr. Lucas,

Local 884 requests an opportunity for a public hearing as soon as possible to discuss several serious issues which have long festered and have potential to negatively impact the residents of the city.

a. School Security currently has at least seven (7) employees out on paid administrative leave, the majority date back to October. Approximately 60 officers covering ~50 schools have no working supervisors. The Department Head, Thaddeus Reddish, made known he wants to undermine the union, has made threats of violence but due to intimidation and retaliation, we are unable to have a firsthand witness brave enough to step forward. Workplace Violence complaints have gone unanswered since November and other issues are not being addressed nor resolved in a timely manner to affect positive change in workplace concerns.

b. The toxic work environment in PSAP, the citizens' critical 911 operation, will reach a crescendo soon and blow up in the news when calls are not answered properly, and a resident's life suffers. Similarly, Workplace Violence complaints have gone unanswered for months as a result supervision and employee counseling in not happening in a timely manner to make a positive effect.

Both of these departments worked diligently and steadily during the COVID shut down and deserve better treatment then they are receiving. Most recently, we reached out to the Mayor's office after having little success with the Department of Labor Relations to make decisions these serious concerns.

We have tried working through the system, but people's livelihood is at stake and well as the safety of the residents. We appreciate your willingness to hear our concerns.

For Local 884,

Lore Lichtenberg

President

203.376.3074 cell

Lore V. Lichtenberg, MS-LIS

Library Technical Assistant

Fair Haven Library, a branch of the New Haven Free Public Library

182 Grand Av

New Haven CT 06513

203 946-8115

www.nhfpl.org

COVID Hours of Curbside Service

Monday 10-5, Tuesday 10-5, Wednesday 10-5, Thursday 10-5, Friday 10-5, Saturday (not available)